

Cardiothoracic Surgery In Great Britain & Ireland



Association of Cardiothoracic Anaesthetists

SCTS / ACTA Joint Annual Meeting &

Cardiothoracic Forum

Incorporating the SCTS Ionescu University & ACTA Academy


Programme

Wednesday 25th March -Friday 27th March 2015

Manchester Central, Manchester, UK









Association of Cardiothoracic Anaesthetists

SCTS / ACTA Joint Annual Meeting & Cardiothoracic Forum

Endo GIA[™] Reinforced Reload With Tri-Staple[™] Technology:

Addressing The Needs Of Delicate Tissue With Simplicity And Confidence

The only stapler preloaded with tissue reinforcement material, the Reinforced Reload with Tri-Staple[™] technology delivers the added strength and security of reinforcement at the staple line with the enhanced tissue management of Tri-Staple[™] technology.¹ The unique preloaded design saves time and waste in the OR.²





- 1. Reinforced Reload Bench Top Testing, Acute Hemostasis in Canine Small Bowel, 11/26/13, Report # 2183-075 (Published Model, applicable to EGIA60AMT reload).
- Survey of tissue reinforcement users to determine waste and time loss attributed to separately loaded buttress materials in the OR." Online U.S. national sample of 125 surgeons and 125 OR nurses. Covidiensponsored study by ORC International, 11/9/11.

COVIDIEN, COVIDIEN with logo and Covidien logo are U.S. and internationally registered trademarks of Covidien AG. Other brands are trademarks of a Covidien company. © 2015 Covidien. - EU-13-0372-21 - 01/2015

Incorporating



&



Wednesday 25th March to Friday 27th March 2015

Manchester Central, Manchester, UK



Organised by:

Society for Cardiothoracic Surgery in Great Britain and Ireland

Clifford Barlow – Meeting Secretary Email: Clifford.Barlow@uhs.nhs.uk

Enoch Akowuah – Deputy Meeting Secretary Email: akowuah@yahoo.com

Clinton Lloyd – Associate Meeting Secretary Email: clinton.lloyd@btinternet.com

Isabelle Ferner - Society Administrator & Conference Organiser Email: sctsadmin@scts.org

Tilly Mitchell – Exhibition Organiser & Accounts Administrator Email: tilly@scts.org

Christina Bannister – Nursing & Allied Health Professionals Representative Email: Christina.Bannister@uhs.nhs.uk

Vipin Zamvar - Publishing Secretary Email: zamvarv@hotmail.com

Association of Cardiothoracic Anaesthetists

Donna Greehalgh Email: donna.greenhalgh@btinternet.com

Niall O'Keeffe Email: nok@doctors.org.uk

Future Meeting

The 2016 SCTS Meeting is to be held at **Birmingham International Centre**, 12th to 15th March 2016

All best endeavours will be made to present the programme as printed. However the Association of Cardiothoracic Anaesthetists and Society for Cardiothoracic Surgery in Great Britain and Ireland reserves the right to alter or cancel without prior notice any of the arrangements, timetables, plans or other items relating directly or indirectly to the meeting for any cause beyond their reasonable control. The Society for Cardiothoracic Surgery in GB & Ireland and the Association of Cardiothoracic Anaesthetists are not liable for any loss or inconvenience caused as a result of such alteration. In the event of cancellation of the congress all pre-paid fees will be refunded in full. However the Society for Cardiothoracic Surgery in GB & Ireland and the Association of Cardiothoracic Anaesthetists is not liable for any other loss or inconvenience caused as a result of such cancellation and delegates are therefore advised to take out their own travel insurance and extend their policy for personal possessions as the meeting does not cover individuals against cancellations of bookings or theft or damage of belongings.

Contents

Introduction Section	7
International Guests	7
National Guests	12
Map of Venue	20
Overview of Programme	23
Wednesday Programme	27
SCTS Ionescu University / ACTA Academy	27
Satellite Sessions	51
Thursday Programme	55
Plenary Sessions Adult Cardiac Surgery	55 61
Thoracic Surgery	69
CT Forum	75
ACTA	79
Heart & Lung Failure	83
Posters	89 102
Movies Satellite Sessions	103 107
Friday Programme Plenary Sessions	111 111
Adult Cardiac Surgery	115
Thoracic Surgery	121
CT Forum	125
ACTA	129
Congenital Setellite Sections	133
Satellite Sessions NACSA Database Managers Meeting	137 139
Author Index	141
Exhibition List / Plan	155
List of Exhibitors - Alphabetical	155
List of Exhibitors - Stand Number order	158
Exhibition Plan	160
Exhibitor Catalogue	163
Exhibitor Catalogue	163
Information Section	199
General Information Committee Meetings	199 201
Social Media	201
Prizes and Scholarships	203

Thanks

The SCTS/ACTA Conference Organisers would like to extend their thanks and gratitude to Ian Wilson for the immense role that he has played as Meeting Secretary. In creating and developing the SCTS Ionescu University alongside the annual meeting, and with his tireless attention to detail and leadership skills, he has ensured the successful delivery and expansion of a world class event.

Sponsors



Ionescu University Sponsors:

Platinum Sponsors:











Silver Sponsors:







International Speakers

Dr Michael Acker

Chief, Division of Cardiovascular Surgery University of Pennsylvania Health System, Philadelphia, USA

Professor Manuel Antunes

Professor and Head of Department University Hospital and Faculty of Medicine, Coimbra, Portugal

Dr Sean Bennett

Head of Cardiac Anaesthesia and Intensive Care National Guard Hospital, Jeddah, Saudi Arabia

Dr Alain Berrebi

Head of Echo Lab of Department of Cardiovascular Surgery HEGP/IMM, Paris, France

Professor Duke Cameron

Cardiac Surgeon-in-Charge Johns Hopkins Hospital, Baltimore, USA

Professor K M John Chan

Consultant Cardiothoracic Surgeon Sarawak General Hospital Heart Centre, Kuching, Malaysia

Professor Philippe

Dartevelle Medical and Scientific

Director Marie Lannelongue Hospital, Le Plessis Robinson, France

Professor Dr André Denault

Professor in Anaesthesia and Critical Care Montreal Heart Institute, Montreal, Canada

Professor Gabriele Di Giammarco

Professor of Cardiac Surgery Chief Division of Cardiac Surgery University of Chieti-Pescara, Chieti, Italy

Dr John Elefteriades

William W.L. Glenn Professor of Cardiothoracic Surgery Director, Aortic Institute at Yale-New Haven Yale University School of Medicine, New Haven, USA

Dr Jörg Ender

Director, Department of Anaesthesiology and Intensive Care Medicine, Heartcentre, University Leipzig, Germany

Dr Michiel Erasmus

Director Thoracic Transplantations University Medical Center Groningen, The Netherlands

Professor Pierre-Emmanuel Falcoz

Professor of Thoracic Surgery Strasbourg University Hospital, France

Professor Mattia Glauber

Chief Cardiac Surgery Istituto Clinico S.Ambrogio, Gruppo San Donato, Milano, Italy

Dr Klaus Görlinger

Senior Consultant Department of Anesthesiology and Intensive Care Medicine, University Hospital Essen, Germany Medical Director, Tem International, Munich, Germany

Professor Hilary Grocott

Professor of Anesthesiology University of Manitoba, Winnipeg, Canada

Dr Fabio Guarracino

Head of Department of Critical Care Medicine Director of Cardiothoracic Anaesthesia and Intensive Care University Hospital of Pisa, Italy

Ass. Professor Carl-Johan Jakobsen

Research Consultant Aarhus University Hospital, Denmark

Univ Professor Dr Walter Klepetko

Head of Thoracic Surgery Medical University of Vienna, Austria

Professor Philippe Kolh

Chairman - Department of Physiology University Hospital of Liege, Belgium

Dr John Kupferschmid

Chief of Congenital Heart Surgery University of Texas Health Science Centre in San Antonio, Texas, USA

Professor Giovanni Landoni

Head of Research Anesthesia and Intensive Care, San Raffaele Scientific Institute and Vita-Salute San Raffaele University, Milan, Italy

Dr Massimo Lemma

Head, Minimally Invasive Cardiac Surgery Unit Luigi Sacco University General Hospital, Milan, Italy

Professor Jill Ley

Clinical Nurse Specialist, Cardiac Surgery – California Pacific Medical Center and Clinical Professor, Dept of Physiological Nursing University of California, San Francisco, USA

David C Lizotte Jnr

Manager of Clinical Services, Cardiovascular and Thoracic Surgery University of Louisville, Louisville, USA

Dr Vladimir Lomivorotov

Chief of the department of Anesthesiology and Intensive Care

State Research Institute of Circulation Pathology, Novosibirsk, Russia

Professor Gilbert Massard

Head of Department of Thoracic Surgery, Director of Lung Transplantation Hôpitaux Universitaires de Strasbourg, France

Professor C. David Mazer

Vice-Chair for Research, Department of Anaesthesia, University of Toronto St. Michael's Hospital, University of Toronto, Canada

Associate Professor Franca Melfi

Thoracic Surgeon – Head of Robotic Multidisciplinary Center for Surgery Cardio-thoracic and Vascular Department University Hospital of Pisa, Pisa, Italy

Dianna M. Milewicz

President George H.W. Bush Chair of Cardiovascular Medicine Director, Division of Medical Genetics Department of Internal Medicine, School of Medicine University of Texas Health Science Center, Houston, USA

Dr D. Craig Miller

Professor of Cardiovascular Surgery Department of Cardiothoracic Surgery, Stanford University School of Medicine, Stanford, California, USA

Professor Dr med. Friedrich Wilhelm Mohr

Director Heartcenter University, Leipzig, Germany

Professor Christoph A.

Nienaber Head Heart Centre Rostock University Hospital Rostock,

Dr Ivan Netuka

Germany

Consultant Cardiac Surgeon IKEM Prague, Czech Republic

Dr Eyal Orion

CEO, Vascular Graft Solutions Tel Aviv, Israel

Dr Davide Pacini

Senior Cardiac Surgeon S. Orsola-Malpighi Hospital, University of Bologna, Bologna, Italy

Dr Patrick Perier

Attending Surgeon Herz und Gefäss Klinik, Bad Neustadt an der Saale, Germany

Professor Albert C. Perrino, Jr.

Professor of Anesthesiology Yale University School of Medicine, New Haven, USA

René Horsleben Petersen, MD

Chief Surgeon, Department of Cardio-thoracic Surgery, Copenhagen University Hospital, Copenhagen, Denmark

PD Dr. Med Steffen Pfeiffer

Deputy Chief Department of Cardiac Surgery, Paracelsus Medical University, Nuremberg, Germany

Professor Dr Paul Quax

Professor in Experimental Vascular Medicine, Department of Surgery Leiden University Medical Center, Leiden, The Netherlands

Professor Marco Ranucci

Head of Cardiovascular Anaesthesia and ICU Department, IRCCS Policlinico San Donato, Milan, Italy

Professor Scott Reeves

Chairman, Department of Anesthesia and Perioperative Medicine Medical University of South Carolina Charleston, South Carolina, USA

Professor Gaetano Rocco

Director, Department of Thoracic Surgery and Oncology and Director, Division of Thoracic Surgery National Cancer Institute, Pascale Foundation IRCCS, Naples, Italy

Professor Colin Royse

Co-Director, Ultrasound Education Unit; and Consultant Cardiothoracic Anaesthetist, The University of Melbourne and the Royal Melbourne Hospital, Melbourne, Australia

Professor Marc Ruel

Chairman, Division of Cardiac Surgery, University of Ottawa Heart Institute Professor of Surgery, Cellular and Molecular Medicine, and Epidemiology and Community Medicine University of Ottawa, Canada

Professor Joseph Sabik

Chairman Department of Thoracic & Cardiovascular Surgery, Cleveland, USA

Univ-Professor Dr med. Michael Sander

Vice Chair Department of Anesthesiology and Intensive Care Medicine Campus Charité Mitte and Campus Virchow-Klinikum Charité-Universitätsmedizin Berlin, Germany

Dr Matthieu Schmidt

Intensivist Medical ICU. La Pitié Salpetrière Hospital, Paris, France

Associate Professor

Domingos Souza Consultant Cardiothoracic Surgeon Örebro University Hospital, Örebro, Sweden

Professor Stig Steen

Department of Cardiothoracic Surgery Lund University Hospital, Lund, Sweden

Professor Johanna Takkenberg

Professor of Clinical decision making in Cardio-thoracic Interventions Department of Cardiothoracic Surgery, Erasmus MC, Rotterdam, The Netherlands

Professor Seyfi Alper Toker

Professor and Head of Department Florence Nightingale Thoracic Surgery Program (Head) and Istanbul University, Istanbul Medical School, Turkey (Attending Surgeon)

Professor Dr Dirk Van Raemdonck

Professor of Surgery / Head of Clinic KU Leuven University / University Hospitals Leuven, Belgium

Dr Santi Trimarchi

Thoracic Aortic Research Center, Director Policlinico San Donato IRCCS, Milan, Italy

Professor Alec Vahanian

Head of Cardiology Hôpital Bichat/ Université Paris VII, France

Professor Paul Van Schil

Chair, Department of Thoracic and Vascular Surgery Antwerp University Hospital, Antwerp, Belgium

Professor Jean-Louis Vanoverschelde

Head of Cardiovascular Department Université Catholique de Louvain, Brussels, Belgium

Professor Gonzalo Varela

Professor and Head of Thoracic Surgery Salamanca University Hospital and Medical School. Salamanca, Spain

Professor Jean-Louis Vincent

Professor of Intensive Care Medicine (Université Libre de Bruxelles) Department of Intensive Care, Erasme Univ Hospital, Brussels, Belgium President, World Federation of Societies of Intensive and Critical Care Medicine (WFSICCM)

Professor Christian von Heymann

Professor of Anaesthesiology and Intensive Care Medicine Chief, Department of Anaesthesiology, Intensive Care medicine, Emergency Medicine and Pain Therapy Vivantes Klinikum im Friedrichshain, Berlin, Germany

As. Professor Dr Florian Mathias Wagner

Staff Surgeon and Vice Dept. Chair CV-Surgery, University Heart Center Hamburg, Germany

Professor Tristan Yan

Professor of Cardiovascular and Thoracic Surgery Macquarie University Hospital, Sydney, Australia

National Speakers

Dr Seema Agarwal

Consultant in Cardiothoracic Anaesthesia Liverpool Heart and Chest Hospital, Liverpool, UK

Mr Enoch Akowuah

Consultant Cardiothoracic Surgeon James Cook University Hospital, Middlesbrough, UK

Mr Jon Anderson

Consultant Cardiac Surgeon Hammersmith Hospital, London, UK

Professor Gianni Angelini

British Heart Foundation Professor of Cardiac Surgery Bristol University and Imperial College London, UK

Mrs Cecilia Anim

President Royal College of Nursing, London

Mr George

London, UK

Asimakopoulos Consultant Cardiac Surgeon Royal Brompton Hospital,

Mr Dougal Atkinson

Consultant in Anaesthesia and Intensive Care Medicine Manchester Royal Infirmary, Manchester, UK

Mr Toufan Bahrami

Consultant Cardiothoracic Surgeon, Harefield Hospital, London, UK

Professor Andrew Baker

BHF Professor of Translational Cardiovascular Sciences Institute of Cardiovascular & Medical Sciences, University of Glasgow, UK

Mr Vinnie (Vinayak) Bapat

Consultant Cardiothoracic Surgeon Guys and St. Thomas' Hospital, London, UK

Dr Julian Barker

Consultant Anaesthetist, University Hospital South Manchester, Manchester, UK

Mr Sion Barnard

Thoracic Surgeon Freeman Hospital, Newcastle upon Tyne, UK

Mr David Barron Consultant Cardiac Surgeon Birmingham Children's Hospital, Birmingham, UK

Dr Johan Bence

Consultant Cardiothoracic Anaesthesiologist Glenfield Hospital, University Hospitals of Leicester NHS Trust, UK

Dr Mark Bennett

Consultant Cardiothoracic Anaesthetist South West Cardiothoracic Centre, Plymouth, UK

Dr Martin Bewsher

Consultant in Cardiothoracic Anaesthesia and Intensive Care Medicine Central Manchester University Hospitals NHS Trust, Manchester, UK

Professor Ben Bridgewater

Consultant Cardiac Surgeon and Honorary Professor University Hospital of South Manchester, Manchester, UK

Professor John Brennan

Consultant Vascular & Endovascular Surgeon Liverpool Vascular & Endovascular Service, Liverpool, UK

Mr Norman Briffa

Consultant Cardiothoracic Surgeon, Northern General Hospital, Sheffield, UK

Mr Alessandro Brunelli

Consultant Thoracic Surgeon, St James' University Hospital, Leeds, UK

Dr Mamta H Buch

Consultant Interventional Cardiologist University Hospital of South Manchester, Manchester, UK

Dr Gaetano Burriesci

Reader in Biomedical Engineering, University College London, London, UK

Dr David Chambers

Consultant Clinical Scientist Reader in Cardiac Surgery The Rayne Institute, St Thomas' Hospital, London, UK

Professor K M John Chan

Consultant Cardiothoracic Surgeon Sarawak General Hospital Heart Centre, Kuching, Malaysia

Dr Mario Cibelli

Consultant in Anaesthesia and Intensive Care Queen Elizabeth University Hospital Honorary Senior Lecturer University of Birmingham, Birmingham, UK

Mr Aman Coonar

Consultant Surgeon Papworth Hospital, Cambridge, UK

Mr Michael Cowen

Consultant Cardiothoracic Surgeon, Castle Hill Hospital, Hull, UK

Professor Nick Curzen

Consultant Cardiologist/ Professor of Interventional Cardiology University Hospital Southampton NHS Foundation Trust, Southampton, UK

Professor John Dark

Consultant Cardiothoracic & Transplant Surgeon, Freeman Hospital, Newcastle, UK

Mr Ranjit Deshpande

Consultant Cardiothoracic Surgeon King's College Hospital, London, UK

Dr Madava Djearaman

Consultant Radiologist Heart of England NHS Foundation Trust Birmingham

Mr Joel Dunning

Consultant Cardiothoracic Surgeon James Cook University Hospital, Middlesbrough, UK

Dr Jane Eddleston

Consultant in Intensive Care Medicine & Anaesthesia, Manchester Royal Infirmary, Manchester, UK

Dr David Farrugia

Consultant Medical Oncologist Gloucestershire Oncology Centre, Cheltenham, UK

Mr Jonathan Ferguson

Consultant Cardiothoracic Surgeon James Cook University Hospital, Middlesbrough, UK

Dr Simon Finney

Consultant in Intensive Care and Anaesthesia Royal Brompton Hospital, London, UK

Dr Simon Gardner

Consultant in Cardiothoracic Anaesthesia & Intensive Care National Clinical Lead for ACCPs James Cook University Hospital, Middlesbrough, UK

Mr Sydney Gaynor

Cardiothoracic Surgeon and Medical Director, Atricure, Vienna, Austria

Dr Ravi Gill

Consultant Anaesthesatist University Hospital Southampton, UK

Dr Donna Greenhalgh

Consultant Anaesthetist, Univresity Hospital of South Manchester, Manchester, UK

Dr Richard Griffiths

Consultant Anaesthetist Peterborough & Stamford Hospitals NHS Trust, Peterborough, UK

Mr Asif Hasan

Consultant Congenital Cardiac Surgeon, Freeman Hospital, Newcastle, UK

Dr Guy Haywood

Consultant Cardiologist, Plymouth Hospitals NHS Trust, Plymouth, UK

Mr Richard Hewitt

Consultant Paediatric ENT, Head & Neck and Tracheal Surgeon Great Ormond Street, London, UK

Mr Jonathan Hyde

Consultant Cardiac Surgeon, Royal Sussex County Hospital, Brighton, UK

Professor Eileen Ingham

Chair of Medical Immunology University of Leeds, UK

Professor Marjan Jahangiri

Professor of Cardiac Surgery St. George's Hospital, London, UK

Mr Omar Jarral

Clinical Research Fellow Imperial College London, UK

Mr David Jenkins

Consultant & Transplant Surgeon Papworth Hospital, Cambridge, UK

Mr Maninder Kalkat

Consultant Thoracic Surgeon, Birmingham Heartlands Hospital, Birmingham, UK

Professor Danny Keenan

Consultant Cardiothoracic Surgeon Central Manchester University Hospitals, Manchester, UK

Dr Jonathan Kendall

Clinical Lead for Anaesthesia Liverpool Heart & Chest Hospital NHS Foundation Trust, Liverpool, UK

Mr Simon Kendall

Consultant Cardiac Surgeon James Cook University Hospital, Middlesbrough, UK

Dr Andrew A Klein

Consultant, Anaesthesia and Intensive Care Papworth Hospital, Cambridge, UK Fellow, Murray Edwards College, University of Cambridge UK

Dr Gudrun Kunst

Consultant Anaesthetist and Honorary Senior Lecturer King's College Hospital NHS Foundation Trust, London, UK

Mr Mike Lewis

Consultant Cardiac Surgeon Royal Sussex County Hospital, Brighton, UK

Mr Eric Lim

Consultant Thoracic Surgeon, Royal Brompton Hospital Senior Lecturer, National Heart and Lung Institute, Imperial College, London, UK

Dr Sern Lim

Consultant Cardiology/ Transplantation, University Hospitals Birmingham, Birmingham, UK

Dr Anita Macnab

Consultant in Cardiology University Hospital of South Manchester, UK

Dr Daniel Martin

Senior Lecturer and Honorary Consultant University College London and Royal Free Hospital, London, UK

Mr Jorge Mascaro

Consultant Cardiothoracic Surgeon, Queen Elizabeth Hospital, Birmingham, UK

Dr Nick Maskell

Reader in Respiratory Medicine University of Bristol, UK

Dr Gerry McCann

Reader in Cardiovascular Imaging University of Leicester, Leicester, UK

Dr Maria McKenna

Consultant in Palliative Medicine Freeman Hospital, Newcastle upon Tyne Hospitals Trust, Newcastle, UK

Dr Tina McLeod

Consultant Anaesthetist Heart of England NHS Foundation Trust, Birmingham, UK

Surgeon Commander Simon Mercer

Consultant Anaesthetist Aintree University Hospital NHS Foundation Trust, Liverpool, UK

Mr Neil Moat

Cardiac Surgeon Royal Brompton Hospital, London, UK

Mr Paul Modi

Consultant Cardiac Surgeon Liverpool Heart & Chest Hospital, UK

Dr Matthew Molyneux

Consultant Anaesthetist Bristol Thoracic Institute, Bristol, UK

Mr Narain Moorjani

Consultant Cardiac Surgeon Papworth Hospital, Cambridge, UK

Professor Dion Morton

Professor of Surgery University of Birmingham, Birmingham, UK

Dr Roberto Mosca

Consultant Anaesthetist University Hospital of South Manchester, UK

Roger Motson

Professor Director The ICENI Centre, Colchester, UK

Dr Mohammed Munavvar

Consultant Chest Physician and Director of R & I Lancashire Teaching Hospital, Preston, UK

Professor Gavin Murphy

BHF Chair of Cardiac Surgery University of Leicester, Leicester, UK

Mr Apostolos Nakas

Consultant Thoracic Surgeon Glenfield Hospital, University Hospitals of Leicester NHS Trust, UK

Professor Andrew Newby BHF Professor of Vascular Cell Biology, University of Bristol, Bristol, UK

Dr Peter Nightingale

Consultant in Anaesthesia & Intensive Care University Hospital of South Manchester, Manchester, UK

Mr Aung Oo

Consultant Cardiac Surgeon, Liverpool Heart and Chest Hospital, Liverpool, UK

Mr David J. O'Regan

Lead for Cardiac Services Leeds General Infirmary, Leeds, UK

Dr Marlies Ostermann

Consultant in Critical Care & Nephrology, Guy's & St Thomas Hospital, London, UK

Mr Richard Page

Consultant Thoracic Surgeon Liverpool Heart and Chest Hospital, Liverpool, UK

Dr Kenneth Palmer

Consultant Anaesthetist Liverpool Heart & Chest Hospital, Liverpool, UK

Mr Ramesh Patel

Consultant Cardiac Surgeon, University Hospitals Coventry & Warwickshire NHS Trust, Coventry, UK

Mr Kostas

Papagiannopoulos

Consultant Thoracic Surgeon, The Leeds Teaching Hospitals NHS Trust, Leeds, UK

Professor John Pepper

Consultant Cardiothoracic Surgeon Royal Brompton and Harefield NHS F Trust, London, UK

Dr Sanjay Popat

Consultant Medical Oncologist Royal Marsden Hospital, London, UK

Mr Prakash Punjabi

Consultant Cardiothoracic Surgeon Hammersmith Hospital, London, UK

Mr Cha Rajakaruna

Consultant Cardiac Surgeon Bristol Heart Institute, Bristol, UK

Dr Neil Rasburn

Consultant Anaesthetist University Hospital Bristol, Bristol, UK

Mr Sridhar Rathinam

Glenfield Hospital, Leicester, UK

Dr Justin Ratnasingham

Consultant in Cardiothoracic Anaesthesia and Intensive Care, Liverpool Heart and Chest Hospital, Liverpool, UK

Professor Simon Ray

Consultant Cardiologist University Hospitals of South Manchester, Manchester, UK

Mr Toby Richards

Senior Lecturer in Surgery University College London, UK

Dr Chandrika Roysam

Consultant Cardiothoracic Anaesthetist, Freeman Hospital, Newcastle upon Tyne, UK

Dr Guri Sandhu

ENT Consultant Imperial College, London, UK

Dr Nigel Scawn

Clinical Lead for Critical care The Liverpool Heart and Chest Hospital, Liverpool, UK

Dr Pallav Shah

Consultant Physician & Reader Royal Brompton Hospital, & Imperial College, London, UK

Mr André Simon

Director of Transplant & Consultant Cardiothoracic Surgeon Royal Brompton & Harefield NHS Trust, Harefield, UK

Dr Michael Snee

Consultant in Clinical Oncology, St James Institute of Oncology, Leeds, UK

Dr Rick Steeds

Consultant Cardiologist with Special Interest in Imaging President of the British Society of Echocardiography Queen Elizabeth Hospital, Birmingham, UK

Professor David Taggart

Professor of Cardiovascular Surgery University of Oxford, Oxford, UK

Dr Jecko Thachil

Consultant Haematologist Manchester Royal Infirmary, Manchester, UK

Dr Sara Thorne

Consultant Cardiologist Queen Elizabeth Hospital, Birmingham, UK

Associate Professor Jonathan Unsworth-White

Consultant Cardiothoracic Surgeon and Sub Dean Peninsular College of Medicine and Dentistry Derriford Hospital, Plymouth, UK

Dr J-P van Besouw

President, The Royal College of Anaesthetists, London, UK

Dr Alain Vuylsteke

Consultant in Anaesthesia and Intensive Care Papworth Hospital, Cambridge, UK

David Waller

Consultant Thoracic Surgeon, Glenfield Hospital, Leicester, UK

Mr Francis Wells

Consultant Cardiothoracic Surgeon Papworth Hospital Foundation Trust Cambridge, UK

Professor Olaf Wendler

Professor of Cardiac Surgery King's College London King's College Hospital, London, UK

Mr Douglas West

Consultant Thoracic Surgeon, Bristol Royal Infirmary, Bristol, UK

Professor Stephen

Westaby Consultant Cardiac Surgeon, John Radcliffe Hopsital, Oxford, UK

Dr David Whitaker

Consultant Anaesthtist, Manchester Royal Infirmary, Manchester, UK

Dr Lee Winslow

Consultant Cardiothoracic Anaesthetist Manchester Royal Infirmary, Manchester, UK

Dr Ian Woolhouse

Senior Clinical Lead National Lung Cancer Audit Royal College of Physicians, London, UK

Mr John Yap

Consultant Cardiac Surgeon The Heart Hospital, London, UK

Mr Christopher Young

Consultant Cardiovascular Surgeon Guy's & St Thomas' NHS Foundation Trust, London, UK

Mr Joseph Zacharias

Consultant Cardiothoracic Surgeon Lancashire Cardiac Centre, Blackpool, UK

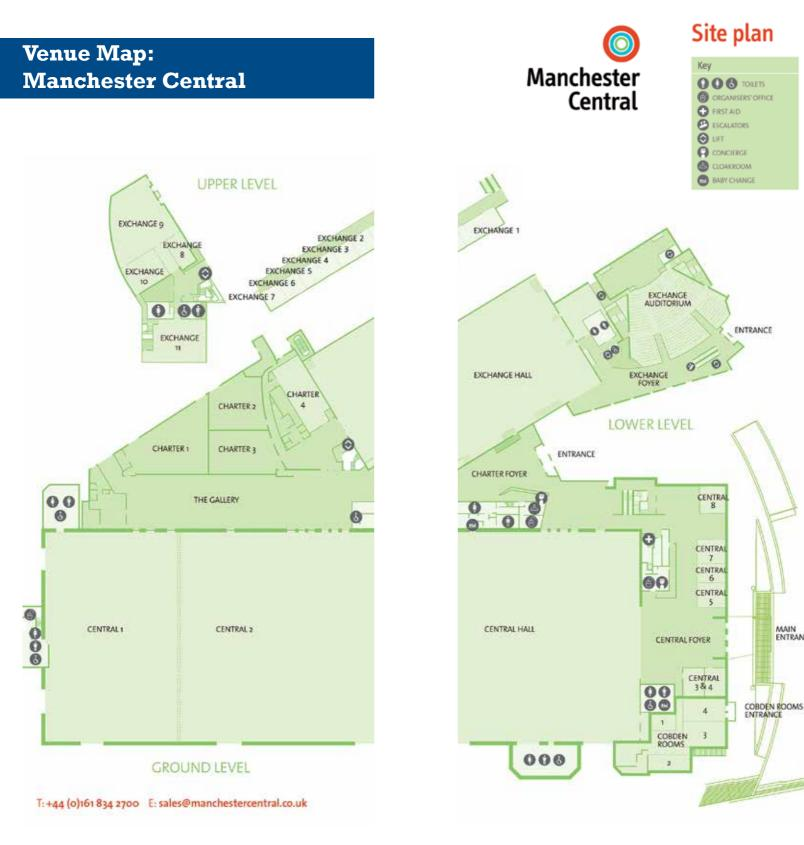
Mr Mustafa Zakkar

ACL Cardiac Surgery, Bristol Heart Institute Bristol, UK

Andreas Zuckermann

Staff Surgeon, Department of Cardiac Surgery, University of Vienna, Vienna, Austria

Please note that the SCTS 2015 App can be downloaded from the app store for free and includes an interactive programme, maps and social media sites as well as other information



MAIN ENTRANCE

Session Overview

A4 Landscape Wednesday Overview opens here

Session Overview

Session Overview

A4 Landscape Thursday Overview opens here

A4 Landscape Friday Overview opens here

Trifecta™ Valve



When the Goal Is Exceptional Hemodynamics¹ THE VALVE IS TRIFECTA[®].

Introducing the next-generation pericardial tissue heart valve–and perfect complement–to the line of tissue valves from St. Jude Medical that includes Epic[™] and Biocor.[™] The Trifecta valve is a stented tissue heart valve with exceptional in vivo mean gradients across all valve sizes.¹ The unique valve design includes pericardial tissue leaflets attached to the exterior of the valve stent to open more fully and efficiently to perform like a natural heart valve. For more than 30 years, St. Jude Medical has demonstrated a commitment to cardiac surgery, offering patients the gold standard in mechanical heart valve performance and tissue valve durability, and applies this market-leading expertise to the development of the Trifecta valve.

SJMprofessional.com



1. St. Jude Medical. Trifecta Valve, Pre-Market Approval Application Summary of Safety and Effectiveness Data, P100029, 2011. Echo follow-up at one year.

Brief Summary: Please review the Instructions for Use prior to using these devices. For a complete listing of indications, contraindications, warnings, precautions, potential adverse events, and directions for use. Devices depicted may not be available in all countries. Check with your St. Jude Medical representative for product availability in your country.

Unless otherwise noted, [™] indicates a registered or unregistered trademark or service mark owned by, or licensed to, St. Jude Medical, Inc. or one of its subsidiaries. Trifecta, Linx, Biocor, Epic, ST. JUDE MEDICAL and the nine-squares symbol are registered and unregistered trademarks and service marks o St. Jude Medical, Inc. and its related companies. ©2013 St. Jude Medical, Inc. All rights reserved.

Wednesday March 25 SCTS University/ACTA Academy

001

09:00 - 10:20

Innovations in Thoracic Surgery 1 Auditorium Moderation: A. Brunelli, K. Papagiannopoulos; Leeds/UK

09:00 - 09:25

1 - The role of negative wound therapy in thoracic surgery K. Papagiannopoulos, Leeds/UK

09:25 - 09:50

2 - Minimally invasive thoracic surgery and lung cancer: standard of care or media phenomenon R. Petersen, Copenhagen/DK

09:50 - 10:15

3 - Digital drains the impact on standards of care A. Brunelli, Leeds/UK

002

10:40 - 12:00

Innovations in Thoracic Surgery 2

Moderation: A. Brunelli, K. Papagiannopoulos; Leeds/UK Auditorium

10:40 - 11:05

4 - Biological or Synthetic: The current adjuncts in thoracic practice

G. Rocco, Naples/IT

11:05 - 11:30

5 - Uniportal Lobectomy and the Chameleon Camera E. Lim, London/UK

11:30 - 11:55

- 6 Tracheal substitutes after resection
- P. Dartevelle, Paris/FR

041

12:15 - 13:45

Robotic Thoracic Surgery

Moderation: S. Stamenkovic¹, A. Coonar²: ¹Newcastle/UK, ²Cambridge/UK

Auditorium

12:15 - 12:40

7 - Fundamentals of robotic thoracic surgery F. Melfi, Pisa/IT

12:40 - 13:05

8 - Robotic lung resection A. Toker, Istanbul/TR

er, Istanbul/TR

13:05 - 13:30

9 - Robotic mediastinal surgery F. Melfi, Pisa/IT

003

14:00 - 15:20

Pushing the Boundaries in Thoracic Surgery

Moderation: J.E. King¹, K. Redmond²: ¹London/UK, ²Dublin/IE Auditorium

14:00 - 14:25

10 - Surgery for pulmonary sepsis A. Toker, Istanbul/TR

14:25 - 14:50

11 - ECMO in thoracic surgery P.E. Falcoz, Strasbourg/FR

14:50 - 15:15

12 - Lung transplantation W. Klepetko, Vienna/AT

004

15:40 - 17:00

Pushing the Boundaries in Thoracic Surgery

Moderation: J.E. King¹, K. Redmond²: ¹London/UK, ²Dublin/IE Auditorium

15:40 - 16:05

13 - Surgery for T4 Lung cancer P. Dartevelle, Paris/FR

16:05 - 16:30

14 - Lung Perfusion for pulmonary metastasis P. Van Schil, Edegem/BE

16:30 - 16:55

15 - New frontiers in thoracic oncology D. Farrugia, Gloucester/UK

005

09:00 - 10:30

Minimally Invasive Mitral Valve – State of the Art

Moderation: P. Modi¹, J. Zacharias², F. Wells³: ¹Liverpool/UK, ²Blackpool/UK, ³Cambridge/UK *Charter 1*

Wednesday March 25

SCTS University/ACTA Academy

09:00 - 09:15

16 - Debate - The first line treatment for non-complex degenerative mitral valve disease in the 21st century should be by minimal access surgery – Pro F. Mohr, Leipzig/DE

09:15 - 09:30

17 - Debate - The first line treatment for non-complex degenerative mitral valve disease in the 21st century should be by minimal access surgery - Con

F. Wells, Cambridge/UK

09:30 - 09:40

18 - Discussion

09:40 - 09:50

19 - Debate - Endoballoon or Transthoracic Clamp - Pro Endoballoon R. Deshpande, London/UK

09:50 - 10:00

20 - Debate - Endoballoon or Transthoracic Clamp - Pro Transthoracic Clamp P. Modi, Liverpool/UK

10:00 - 10:10

21 - Discussion

10:10 - 10:30

22 - Mini-mitral Surgery: State of the Art in Europe P. Perier, Bad Neustadt/DE

006

10:30 - 12:00

Minimally Invasive Mitral Valve – Master Series

Moderation: I. Birdi¹, N. Moorjani², P. Perier³: ¹Basildon/UK, ²Papworth/UK, ³Bad Neustadt/DE

Charter 1

10:30 - 10:50

23 - Lessons from Leipzig: Learning points from an 18 year journey performing Minimally Invasive Mitral Surgery F. Mohr, Leipzig/DE

10:50 - 11:10

24 - Central cannulation for minimal access mitral valve M. Glauber, Milano/IT

11:10 - 11:30

25 - Concomitant ablation during MI mitral valve surgery J. Zacharias, Blackpool/UK

Wednesday March 25

SCTS University/ACTA Academy

11:30 - 11:45

26 - Anaesthetic implications of MICS K. Khan, Middlesbrough/UK

11:45 - 12:00

27 - TOE for mini mitral surgery including 3D K. Palmer, Liverpool/UK

042

12:15 - 13:45

Novel Mitral valve Interventions

Moderation: M. Buch¹, A. Vahanian², N. Moat³, V. Bapat³: ¹Manchester/UK, ²Paris/FR, ³London/UK *Charter 1*

Charler

12:15 - 12:35

28 - Mitraclip - current indications and outcomes and the UK CtE M. Buch, Manchester/UK

12:35 - 12:55

29 - Transcatheter mitral valve repair - an overview A. Vahanian, Paris/FR

12:55 - 13:15

30 - Transcatheter mitral valve implantation N. Moat, V. Bapat; London/UK

13:15 - 13:35

31 - Echocardiography for transcatheter mitral valve procedures

J.L. Vanoverschelde, Brussels/BE

007

14:00 - 15:20

Minimally Invasive Surgery -Aortic Valve Replacement - A Masterclass

Edwards

Moderation: M. Amrani¹, V. Bapat¹, M. Glauber²: ¹London/UK, ²Milano/IT

Charter 1

14:00 - 14:10

32 - This house believes that minimally invasive aortic valve replacement is more than just cosmesis – Pro C. Young, London/UK

14:10 - 14:20

33 - This house believes that minimally invasive aortic valve replacement is more than just cosmesis – Con J. Pepper, London/UK

Wednesday March 25 SCTS University/ACTA Academy

14:20 - 14:35

34 - Discussion

14:35 - 14:50

35 - The case for ministernotomy approach F. Mohr, Leipzig/DE

14:50 - 15:05

36 - The case for anterior thoracotomy approach M. Glauber, Milano/IT

15:05 - 15:20

37 - Will sutureless valves make a difference? S. Pfeiffer, Nuremberg/DE

008

15:40 - 17:00

Minimally Invasive Surgery - Coronary Artery Surgery

Moderation: G. Asimakopoulos¹, F. Mohr², A. Desouza¹: ¹London/UK, ²Leipzig/DE Charter 1

15:40 - 16:00

38 - Minimally invasive multivessel CABG M. Ruel, Ottawa/CA

16:00 - 16:20

39 - Total arterial off pump minimally invasive CABG M. Lemma, Milan/IT

16:20 - 16:40

40 - Hybrid revascularisation G. Asimakopoulos, Bristol/UK

16:40 - 17:00

41 - Laparoscopic colorectal resection - from 'pie in the sky' to reality - what can we learn from the general surgeons R. Motson, Colchester/UK

009

09:00 - 10:30

Ischaemic and Rheumatic Mitral Valve Surgery 1

Moderation: S. Livesey¹, M. Antunes², D. Richens³: ¹Southampton/ UK, ²Coimbra/PT, ³Nottingham/UK *Charter 2*

09:00 - 09:15

42 - Pathophysiology of Ischaemic Mitral Regurgitation C. Miller, Palo Alto/US



09:15 - 09:30

43 - Echo characteristics of Ischaemic Mitral Regurgitation A. Berrebi, Paris/FR

09:30 - 09:45

44 - The role of MRI

G. McCann, Leeds/UK

09:45 - 10:00

45 - Clinical features and natural history of IMR J.L. Vanoverschelde, Brussels/BE

010

10:40 - 12:00

Ischaemic and Rheumatic Mitral Valve Surgery 2 Moderation: S. Livesey¹, M. Antunes², M. Acker³: ¹Southampton/UK, ²Coimbra/PT, ³Philadelphia/US

Charter 2

10:40 - 11:00

46 - Can the guidelines help? J. Takkenberg, Rotterdam/NL

11:00 - 11:20

47 - What can the cardiologists offer? A. Vahanian, Paris/FR

11:20 - 11:50

48 - Hunterian Lecture - Pathophysiology and surgical management of functional ischaemic mitral regurgitation J. Chan, London/UK

043

12:15 - 13:45

Tricuspid Valve Surgery

Moderation: F. Wells¹, M. Antunes²: ¹Cambridge/UK, ²Coimbra/PT Charter 2

12:15 - 12:35

49 - The spectrum of Tricuspid valve surgery M. Antunes, Coimbra/PT

12:35 - 12:55

50 - TOE assessment of the Tricuspid valve J. Bence, Leicester/UK

12:55 - 13:15

51 - Concommitant Tricuspid valve surgery - When should we intervene

J. Chan, London/UK

13:15 - 13:35

52 - Management of Tricuspid endocarditis F. Wells, Cambridge/UK

Wednesday March 25 SCTS University/ACTA Academy

011

14:00 - 15:20

Ischaemic and Rheumatic Mitral Valve Surgery 3

Moderation: S. Livesey¹, M. Acker², J.L. Vanoverschelde³: ¹Southampton/UK, ²Philadelphia/US, ³Brussels/BE *Charter 2*

14:00 - 14:20

53 - IMR in the UK P. Punjabi, London/UK

14:20 - 14:40

54 - IMR - Surgical options for mitral valve repair C. Miller, Palo Alto/US

14:40 - 15:00

55 - IMR - Should we repair or replace the mitral valve M. Acker, Philadelphia/US

012

15:40 - 17:00

Ischaemic and Rheumatic Mitral Valve Surgery

Moderation: S. Livesey¹, F. Wells²: ¹Southampton/UK, ²Cambridge/UK *Charter 2*

15:40 - 16:00

56 - Rheumatic disease in the UK R. Patel, Coventry/UK

16:00 - 16:20

57 - Tips and tricks of replacing the rheumatic valve F. Wells, Cambridge/UK

16:20 - 16:40

58 - Repairing Rheumatic Valves M. Antunes, Coimbra/PT

013

09:00 - 10:20

Intervention in Coronary Artery Disease in 2015

Moderation: D.P. Taggart¹, G. Asimakopoulos², P. Kolh³: ¹Oxford/UK, ²London/UK, ³Liege/BE

Charter 3

09:00 - 09:15

59 - CABG is the best therapy D. Taggart, Oxford/UK

Wednesday March 25

SCTS University/ACTA Academy

09:15 - 09:30

60 - Recent advances in coronary intervention N. Curzen, Southampton/UK

09:30 - 09:40

61 - Discussion

09:40 - 09:55

62 - Has SYNTAX changed practice in Europe? If not why not P. Kolh, Liege/BE

09:55 - 10:10

63 - Has SYNTAX changed practice in North America? If not why not

J. Sabik, Cleveland/US

10:10 - 10:20

64 - Discussion

014

10:40 - 12:00

Optimizing CABG conduits

Moderation: G.D. Angelini¹, J. Sabik², M. Pullan³: ¹London/UK, ²Cleveland/US, ³Liverpool/UK

Charter 3

10:40 - 10:55

65 - One arterial graft and saphenous vein grafts is sufficient G. Angelini, London/UK

10:55 - 11:10

66 - Is bilateral IMA use the gold standard? J. Sabik, Cleveland/US

11:10 - 11:25

67 - Should the Radial Artery be first line choice for second conduit? D. Taggart, Oxford/UK

11:25 - 11:40

68 - Can a single IMA composite graft adequately supply the heart? M. Ruel, Ottawa/CA

11:40 - 12:00

69 - Discussion

044

12:15 - 13:45

Understanding Vein Graft Patency

Moderation: G.D. Angelini¹, A. Newby²: ¹London/UK, ²Bristol/UK *Charter 3*

Wednesday March 25 SCTS University/ACTA Academy

12:15 - 12:35

70 - Overview of vein graft failure and cell therapy A. Newby, Bristol/UK

12:35 - 12:55

71 - Gene therapy A. Baker, Glasgow/UK

12:55 - 13:15

72 - Anti-inflammatory treatments P. Quax, Einthoven/NL

13:15 - 13:30

73 - Surgical interventions G. Angelini, London/UK

13:30 - 13:45

74 - Venous External Scaffolding Technology (VEST) – targeting the root causes of vein graft failure E. Orion, Tel Aviv/IL

015

14:00 - 15:20

Off Pump CABG - Should it stay or should it go?

Moderation: D.P. Taggart¹, G.D. Angelini², M. Ruel³: ¹Oxford/UK, ²London/UK, ³Ottawa/CA *Charter 3*

Charler 5

14:00 - 14:15

75 - Off Pump CABG should be abandoned J. Sabik, Cleveland/US

14:15 - 14:30 **76 - Off pump CABG is here to stay** M. Lemma, Milan/IT

14:30 - 14:40

77 - Discussion

14:40 - 14:55

78 - The key to good outcomes is measuring graft flow G. DiGiammarco, Chieti/IT

14:55 - 15:10

79 - The key to reducing risk of stroke is aortic assessment C. Royse, Melbourne/AU

016

15:40 - 17:00

Optimising outcomes with vein grafts

Moderation: G.D. Angelini¹, J. Sabik², P. Kolh³: ¹London/UK, ²Cleveland/US, ³Liege/BE *Charter 3*

Wednesday March 25

SCTS University/ACTA Academy

15:40 - 15:55

80 - Traditional open vein harvest is best J. Pepper, London/UK

15:55 - 16:10

81 - Open harvest with peri-adventitial fat is best D. Souza, Örebro/SE

16:10 - 16:25

82 - Endoscopic vein harvest is best J. Zacharias, Blackpool/UK

16:25 - 16:40

83 - Is there a role for external stenting of vein grafts? D. Taggart, Oxford/UK

16:40 - 17:00

84 - Discussion

017

09:00 - 12:00 Cardiothoracic Forum Workshop 1

Charter 4 - David Geldard Room

The CT Forum organisers would like to thank all the Cardiothoracic Surgical Teaching Faculty & Company Reps for their time & support for this workshop. We would also like to thank Kevin Austin and his team at Wetlab Ltd for providing us with the hearts and lungs.

018

14:00 - 17:00

Cardiothoracic Forum Workshop 2

Charter 4 - David Geldard Room

019

09:00 - 10:20

Organ Protection and Support in Cardiac Surgery – Heart

Moderation: N. Fletcher¹, T. Strang²: ¹London/UK, ²Manchester/UK Exchange 10

09:00 - 09:20

85 - Cardioplegia and protection

D. Chambers, London/UK

09:20 - 09:25

86 - Discussion

SCTS University/ACTA Academy

Wednesday March 25

09:25 - 09:45

87 - Inotropes in cardiac surgery and clinical outcome C. Jakobsen, Aarhus/DK

09:45 - 09:50

88 - Conclusion

09:50 - 10:10

89 - Myocardial protection and anaesthetic preconditioning G. Kunst, London/UK

10:10 - 10:20

90 - Conclusion

020

10:40 - 12:00

Organ Protection in Cardiac Surgery - Lungs, Gut and beyond

Moderation: B. Reddi¹, G. Kunst²: ¹, ²London/UK Exchange 10

10:40 - 11:00

91 - Perioperative lung protective ventilation S. Finney, London/UK

11:00 - 11:05

92 - Discussion

11:05 - 11:25

93 - Nutrition and gut supportive strategies V. Lomivorotov, Novosibirsk/RU

11:25 - 11:30 94 - Discussion

11:30 - 11:50 95 - Perioperative glycaemic control N. Scawn, Liverpool/UK

11:50 - 11:55 96 - Discussion

045

12:15 - 13:45

Median Sternotomy: Management of High Risk Patients

Moderation: A. Goodwin¹, N. Nikolaidis², D. O'Regan³: ¹Middlesbrough/UK, ²Southampton/UK, ³Leeds/UK

Exchange 10

12:15 - 12:35

97 - Gentamicin containing collagen implants in cardiac surgery P. Mishra, Middlesbrough/UK

12:35 - 12:55

98 - Intraoperative prevention and economic implications of sternal wound infections D. O'Regan, Leeds/UK

12:55 - 13:15

99 - Alternative sternal closure strategies S. Kendall, Middlesbrough/UK

13:15 - 13:35

100 - The importance of post-operative sternal support F. Wagner, Eppendorf/DE

021

14:00 - 15:20 Organ Protection in Cardiac Surgery –

Kidneys Moderation: S.R. Bennett¹, N. Scawn²: ¹Jeddah/SA, ²Liverpool/UK Exchange 10

14:00 - 14:20

101 - Protocolised post-op care - can it protect kidney? M. Sander, Berlin/DE

14:20 - 14:25 102 - Discussion

14:25 - 14:45

103 - Pharmacological protection G. Landoni, Milan/IT

14:45 - 14:50 **104 - Discussion**

14:50 - 15:10

105 - AKI after cardiac surgery M. Ostermann, London/UK

15:10 - 15:15 106 - Discussion

022

15:40 - 17:00

Organ Protection in Cardiac Surgery - Brain

Moderation: S. Finney¹, A. Macfie²: ¹London/UK, ²Glasgow/UK Exchange 10

Wednesday March 25 SCTS University/ACTA Academy

15:40 - 16:00

107 - Intraoperative cerebral oximetry – how low can you go? H. Grocott, Winnipeg/CA

16:00 - 16:05 108 - Discussion

16:05 - 16:25

109 - Post-op delirium – pathophysiology and prevention M. Cibelli, Birmingham/UK

16:25 - 16:30 110 - Discussion

16:30 - 16:50

111 - DHCA - strategies during surgery J. Kendall, Liverpool/UK

16:50 - 16:55

112 - Discussion

17:30 - 19:30

Thoracic Sub-Committee Moderation: S. Kendall¹, R. Shah²: ¹Middlesbrough/UK, ²Manchester/ UK

Exchange 10

023

09:00 - 10:20

Current Perspectives in Pleural Disease

Moderation: J. Dunning¹, J. Butler²: ¹Middlesbrough/UK, ²Glasgow/ UK

Exchange 6/7

09:00 - 09:25

164 - Surgery for pleural sepsis A. Toker, Istanbul/TR

09:25 - 09:50

165 - Management of space problems G. Massard, Strasbourg/FR

09:50 - 10:15

166 - Thoracoscopy under local anaesthesia and medical management of pleural disease M. Munavvar, Preston/UK

024

10:40 - 12:00

Current Perspectives in Pleural Disease

Moderation: J. Dunning¹, J. Butler²: ¹Middlesbrough/UK, ²Glasgow/ UK Exchange 6/7

10:40 - 11:05

167 - Indications for EPP P. Van Schil, Edegem/BE

11:05 - 11:30 168 - EPD is the standard of care for Mesothelioma A. Nakas, Leicester/UK

11:30 - 11:55

169 - Current Oncological Options in Mesothelioma S. Popat, London/UK

046

12:15 - 13:45

Management of Airway Problems

Moderation: M. Kalkat¹, T. Strang²: ¹Birmingham/UK, ²Manchester/ UK

Exchange 6/7

12:15 - 12:40

170 - Endoscopic management of Tracheal stenosis G. Sandhu, London/UK

12:40 - 13:05

171 - Palliation of Malignant Tracheal conditions M. Kalkat, Birmingham/UK

13:05 - 13:30

172 - Difficult Airway management & Airway sharing T. McLeod, Birmingham/UK

13:30 - 13:30

173 - Tracheal surgery W. Klepetko, Vienna/AT

025

14:00 - 15:20

Controversies in Thoracic Surgery

Moderation: S. Rathinam¹, J. McGuigan²: ¹Leicester/UK, ²Belfast/UK Exchange 6/7

14:00 - 14:20

174 - N2 disease precludes surgery G. Varela, Salamanca/ES

14:20 - 14:40

175 - Surgery is still an option in N2 disease G. Massard, Strasbourg/FR

14:40 - 15:00

176 - Thoracotomy is the gold standard P. Dartevelle, Paris/FR

Wednesday March 25 SCTS University/ACTA Academy

15:00 - 15:20

177 - VATS Lobectomy is the new standard of care R. Petersen, Copenhagen/DK

026

15:40 - 17:00

Controversies in Thoracic Surgery

Moderation: S. Rathinam¹, J. McGuigan²: ¹Leicester/UK, ²Belfast/UK Exchange 6/7

15:40 - 15:50

178 - Patient with borderline lung function :Surgery G. Rocco, Naples/IT

15:50 - 16:00

179 - Patient with borderline lung function :RFA M. Djearaman, Birmingham/UK

16:00 - 16:10

180 - Patient with borderline lung function :SABR M. Snee, Leeds/UK

16:10 - 16:20 181 - Endobronchial Volume Reduction P. Shah. London/UK

16:20 - 16:30

182 - Surgical LVRS is the Gold Standard D. Waller, Leicester/UK

17:30 - 19:30

J&J MatrixRib Group Moderation: S. Barlow, /UK Exchange 6/7

027

09:00 - 10:20

Blood Management: Anaemia

Moderation: R. Gill¹, G. Murphy²: ¹Southampton/UK, ²Leicester/UK Exchange 2/3

09:00 - 09:20

135 - Anaemia – pathogenesis A. Klein, Cambridge/UK

09:20 - 09:25 136 - Discussion

09:25 - 09:45

137 - Preoperative anaemia management in cardiac surgery C. von Heymann, Berlin/DE

Wednesday March 25

SCTS University/ACTA Academy

09:45 - 09:50

138 - Discussion

09:50 - 10:10

139 - Intravenous iron - risks and benefits T. Richards, London/UK

10:10 - 10:20

140 - Discussion

028

10:40 - 12:00

Blood Management:Preoperative Assessment

Moderation: A.A. Klein¹, A.J. Duncan²: ¹Cambridge/UK, ²Blackpool/UK *Exchange 2/3*

10:40 - 11:00

141 - Novel oral anticoagulant (NOAC) drugs K Görlinger, Southampton/UK

11:00 - 11:05

142 - Discussion

11:05 - 11:25

143 - Use of antiplatelets and outcomes in cardiac surgery S. Agarwal, Liverpool/UK

11:25 - 11:30

144 - Discussion

11:30 - 11:50

145 - Platelet aggregometry for preoperative management of bleeding tendency M. Ranucci, Milan/IT

11:50 - 12:00

146 - Discussion

047

12:15 - 13:45

Temporary Ventricular support on the ITU: Universal Necessity or Inappropriate Expense?

Moderation: R. Venkateswaran¹, S. Westaby²: ¹Manchester/UK, ²Oxford/UK

Exchange 2/3

12:15 - 12:30

147 - Temporary mechanical support for critical cardiogenic shock - Bridge to transplantation R. Venkateswaran, Manchester/UK Wednesday March 25

SCTS University/ACTA Academy

12:30 - 12:45

148 - Temporary mechanical support for post-cardiotomy failure to wean from CPB-Bridge to recovery S. Westaby, Oxford/UK

12:45 - 13:00

149 - Temporary mechanical support - The US perspective M. Acker, Philadelphia/US

13:00 - 13:15

150 - Temporary ECMO and mechanical support - resource implications for ICU J. Barker, Manchester/UK

13:15 - 13:45

151 - Discussion

029

14:00 - 15:20

Blood Management: Coagulopathic Haemorrhage

Moderation: S. Agarwal¹, R. Gill²: ¹Liverpool/UK, ²Southampton/UK *Exchange 2/3*

14:00 - 14:20

152 - Pathogenesis of coagulopathy J. Thachil, Manchester/UK

14:20 - 14:25 153 - Discussion

14:25 - 14:45

154 - Prevention of coagulopathy - update on Tranexamic Acid and Aprotinin Therapy D. Mazer. Toronto/CA

14:45 - 14:50

155 - Discussion

14:50 - 15:10

156 - Diagnosis of Coagulopathy K. Görlinger, Essen/DE

15:10 - 15:20 **157 - Discussion**

030

15:40 - 17:00

Blood Management:Blood Management Interventions; Blood Services

Moderation: S. Bhudia¹, A. Ahmed²: ¹Coventry/UK, ²Leicester/UK *Exchange 2/3*

15:40 - 16:00

158 - Red cell transfusion G. Murphy, Leicester/UK

16:00 - 16:05 159 - Discussion

16:05 - 16:25

160 - Non red cell treatment and adjuncts (Plasma/ Cryo/ PCC/ PCC) D. Mazer, Toronto/CA

16:25 - 16:30

161 - Discussion

16:30 - 16:50

162 - Intravenous Fibrinogen: The REPLACE Trial R. Gill, Southampton/UK

16:50 - 17:00

163 - Discussion

17:30 - 19:30

UK Aortic Forum

Moderation: A. Oo, Liverpool/UK Exchange 2/3

031

09:00 - 12:00

Orpheus - Critical Events in Cardiac Surgery, Anaesthesia & Perfusion

Moderation: S. Robins¹, S. Phillips²: ¹Wolverhampton/UK, ²London/ UK

Exchange 4/5

032

14:00 - 17:00

Orpheus- Critical Events in Cardiac Surgery, Anaesthesia & Perfusion

Moderation: S. Robins¹, S. Phillips²: ¹Wolverhampton/UK, ²London/ UK

Exchange 4/5

17:30 - 19:30

Cardiac Sub-Committee Moderation: T. Graham¹, D. Jenkins²: ¹Birmingham/UK, ²Cambridge/ UK

Exchange 4/5

Wednesday March 25 SCTS University/ACTA Academy

033

09:00 - 10:20

Assessment and Management of Aortic Surgery Patients

Moderation: A. Rashid, M. Bashir, M. Desmond; Liverpool/UK Exchange 11

09:00 - 09:20

113 - Anaesthetic assessment of aortic surgery patients - The role of cardiopulmonary exercise testing D. Atkinson, Manchester/UK

09:20 - 09:40

114 - Cerebral & spinal monitoring in aortic surgery J. Ratnasingham, Liverpool/UK

09:40 - 10:00

115 - Circulatory support for aortic surgery J. Elefteriades, New Haven/US

10:00 - 10:20

116 - DHCA and LHB: Associated coagulation disorders and their management S. Agarwal, Liverpool/UK

034

10:40 - 12:00

Aortic Surgery - Root and Ascending Aorta

Moderation: G. Tsang¹, C. Miller², D. Cameron³: ¹Southampton/UK, ²Palo Alto/US, ³Baltimore/US

Exchange 11

10:40 - 11:00

117 - The Stanford Aortic Root Repair: Technique & follow-Up C. Miller, Palo Alto/US

11:00 - 11:20

118 - Principles of redo aortic root surgery J. Mascaro, Birmingham/UK

11:20 - 11:40

119 - Minimally invasive aortic surgery - Mini-Bentall procedure T. Yan, Liverpool/UK

11:40 - 12:00

120 - Implantation of an individually computer-designed and manufactured external support for the Marfan aortic root J. Pepper, London/UK

048

12:15 - 13:45

Acute Aortic Syndrome

Moderation: M. Kuduvalli¹, G. Cooper², N. Scawn¹: ¹Liverpool/UK, ²Sheffield/UK

Exchange 11

12:15 - 12:30

121 - Re-intervention following acute type-A aortic dissection repair- the IRAD perspective

S. Trimarchi, San Donato Milanese/IT

12:30 - 12:45

122 - Assessment of organ malperfusion and management in acute aortic syndrome J. Yap, London/UK

12:45 - 13:00

123 - The role of endovascular therapy in acute aortic syndrome J. Brennan, Liverpool/UK

13:00 - 13:15

124 - Management of the aortic root during acute type-A aortic dissection repair D. Cameron, Baltimore/US

13:15 - 13:30

125 - Should we replace the aortic arch during acute type-A dissection repair? The role of frozen elephant trunk D. Pacini, Bologne/IT

035

14:00 - 15:20

Reflection of Pioneers: Genetic Basis for Thoracic Aortic Aneurysm Disease

Moderation: M. Bashir¹, A. Oo¹, J. Elefteriades²: ¹Liverpool/UK, ²New Haven, CT/US

Exchange 11

14:00 - 14:10

126 - Genetics for the Surgeons J. Elefteriades, New Haven/US

14:10 - 14:20

127 - Genetic Linked Aneurysms D. Cameron, Baltimore/US

14:20 - 14:30

128 - Genetic Thoracic Aortic Aneurysm Disease - From Therapy Back to Gene D. Milewicz, Houston/US

Wednesday March 25 SCTS University/ACTA Academy

14:30 - 14:40

129 - Biomarkers in Thoracic Aortic Aneurysm Disease - The Holy Grail S. Trimarchi, San Donato Milanese/IT

14:40 - 14:55

130 - CTSNet Aortic Portal M. Bashir, Liverpool/UK

036

15:40 - 17:00

Aortic Surgery - Arch & Thoracoabdominal Aorta

Moderation: J. Mascaro¹, C. Young²: ¹Birmingham/UK, ²London/UK Exchange 11

15:40 - 15:50

131 - International Aortic Arch Project T. Yan, Liverpool/UK

15:50 - 16:00

132 - Management of Chronic Type B Dissection- The Role of TEVAR C. Nienaber, Rostock/DE

16:00 - 16:10

133 - Management of Aortic Infection O. Wendler, London/UK

16:10 - 16:20

134 - Decision Making in Thoracoabdominal Aortic Aneurysm Repair A. Oo, Liverpool/UK

037

09:00 - 10:20

Peroperative TOE: General TOE Moderation: D. Greenhalgh, N. O'Keeffe; Manchester/UK Exchange 9

09:00 - 09:25

183 - SCA/ASE 2014 Perioperative Transoesophageal Echocardiography Guidelines S. Reeves. South Carolina/US

09:25 - 09:50

184 - Echo in the catheter lab A. Macnab, Manchester/UK

09:50 - 10:15

185 - Echo in the out-patients C. Royse, Melbourne/AU

039

10:40 - 12:00

Perioperative TOE: Mitral valve assessment as a guide to management

Moderation: A. Macnab¹, D. Duthie²: ¹Manchester/UK, ²Leeds/UK Exchange 9

10:40 - 11:05

186 - Type 1 Regurgitation S. Ray, Manchester/UK

11:05 - 11:30

187 - Type 2 Regurgitation A. Berrebi, Paris/FR

11:30 - 11:55

188 - Type 3 Regurgitation J. Ender, Leipzig/DE

049

12:15 - 13:45

Cerebral Monitoring - Blood flow, Bubbles and Delirium

Moderation: M. Bennett¹, M. Jayarajah¹, M. Patteril², R. Jones¹: ¹Plymouth/UK, ²Coventry/UK

Exchange 9

12:15 - 12:40

189 - Gaseous micro-emboli and perfusion monitoring M. Bennett, Plymouth/UK

12:40 - 13:05

190 - Ultrasound-based approach to brain and somatic desaturation A. Denault, Montreal/CA

13:05 - 13:30

191 - Cerebral blood flow monitoring and autoregulation H. Grocott, Winnipeg/CA

038

14:00 - 15:20

Peroperative TOE: Right Heart

Moderation: A. Perrino¹, M. Bewsher²: ¹Yale/US, ²Manchester/UK Exchange 9

14:00 - 14:25

192 - Echo assessment of the right heart A. Denault, Montreal/CA

Wednesday March 25 SCTS University/ACTA Academy

14:25 - 14:50

193 - Tricuspid valve: repair or not J. Bence, Leicester/UK

14:50 - 15:15

194 - Congenital right heart problems L. Winslow, Manchester/UK

040

15:40 - 17:00

Peroperative TOE: Post-op : Critical Care

Moderation: N. Morgan-Hughes¹, D. Hunter²: ¹Sheffield/UK, ²London/UK

Exchange 9

15:40 - 16:05

195 - Lung ultrasound F. Guarracino, Pisa/IT

16:05 - 16:30

196 - Echo for mechanical assist J. Ender, Leipzig/DE

16:30 - 16:55

197 - Assessment of the unstable patient - when to intervene M. Bewsher, Manchester/UK

16:55 - 17:00 198 - Discussion M. Bewsher, Manchester/UK

48 Wed 25 - Fri 27 March 2015 - Manchester Central

Satellite Meetings

Wednesday March 25



Society for Cardiothoracic Surgery In Great Britain & Ireland



Association of Cardiothoracic Anaesthetists

SCTS/ACTA Joint Annual Meeting & Cardiothoracic Forum

Wednesday March 25 **Satellite Meetings**

10:30 13:30 NHS Choices England	Exchange 8
362	
17:30-19:30 Trainees Meeting	Exchange 11
368	
17:30-19:30 Thoracic Sub-Committee	Exchange 10
398	
17:30-19:30 Cardiac Sub-Committee	Exchange 4/5
418	
17:30-19:30 UK Aortic Forum	Exchange 2/3
420	
17:30-19:30 J&J MatrixRib Group	Exchange 6/7
423	
16:30-18:00 WSCTS 2015 Programme Commi	-
	Exchange 8

17:30 - 19:30

Trainees Meeting

Exchange 11

Moderation: J. Afoke¹, A. Sepehripour², M. Lewis³, C. Burdett⁴: ¹London/UK, ²Manchester/UK, ³Brighton/UK, ⁴Middlesbrough/UK

17:30 - 17:40

951 - Open lung resections in the unit with fully established VATS programme – hard to train, hard to gain

J. Kadlec¹, A. Sudlow¹, U. Abah², M. Van Leuven¹, F. Van Tornout³, W. Bartosik¹: ¹Norwich/UK, ²Cambridge/UK, ³Uy/UK

17:40 - 17:50

952 - Do cardiothoracic trainees need a new surgical e-loabook?

T. Combellack¹, J. George², P. Vaughan¹, M. Kornaszewska¹: ¹Cardiff/ UK, ²Swansea/UK

17:50 - 18:00

953 - Proposing an improved model for Thoracic Surgical training workplace based assessments

M. Jenkins¹, P. Vaughan², D. West¹, G. Casali¹, T. Batchelor¹: ¹Bristol/ UK, ²Cardiff/UK

18:00 - 18:10

954 - Distribution of sleeve lobectomies in British and Irish thoracic units 2006-12: Implications for advanced training in thoracic surgery

```
M. Jenkins, D. West; Bristol/UK
```

18:10 - 18:20

955 - Early progress in cardiac and thoracic surgery J. Afoke, A. Sepehripour; London/UK

18:20 - 18:30

956 - SAC Update S. Barnard, Newcastle/UK

18:30 - 18:40

957 - Exam Update J. Anderson, London/UK

18:40 - 18:50

958 - Update on SCTS Courses N. Moorjani¹, S. Rathinam²: ¹Papworth/UK, ²Leicester/UK

18:50 - 19:05

959 - Tips for getting a consultant job and discussion M. Lewis, J. Hyde; Brighton/UK

19:05 - 19:25

960 - RCS Research Initiative for Cardiothoracic Surgery D. Taggart¹, D. Morton²: ¹Oxford/UK, ²Birmingham/UK

Wednesday March 25 Trainees Meeting

Plenary Sessions

Thursday March 26



A CONTRACT OF AN AND A CONTRACT OF A

Association of Cardiothoracic Anaesthetists

SCTS/ACTA Joint Annual Meeting & Cardiothoracic Forum

Thursday March 26 Plenary Sessions

100

08:30 - 10:15

Surgery of the Elderly

Auditorium

Moderation: D. Greenhalgh¹, N. O'Keeffe¹, G. Cooper², M. Acker³: ¹Manchester/UK, ²Sheffield/UK, ³Philadelphia/US

08:30 - 08:40

201 - Survey of the prevalence of pre-operative anaesthetic assessment clinics in Cardiothoracic Anaesthesia in the British Isles

A. Darbar, H. Makam, G. Lau, N. Burri; Leicester/UK

08:40 - 08:50

202 - Cardiac surgery and critical care in octogenarians C. Quarterman, B. Kirmani, O. Al-Rawi; Liverpool/UK

08:50 - 09:00

203 - Transcatheter aortic valve implantation in nonagenarians. A word of caution.

F. Pirone, K. Asrress, G. Lucchese, J. Hancock, K. Wilson, C. Evans, S. Redwood, C. Young, V. Bapat; London/UK

09:00 - 09:10

204 - Octogenarians undergoing emergency general thoracic surgery for benign conditions - Does advanced age affect the outcome?

M. Schweigert¹, N. Solymosi², A. Dubecz³, D. Ofner⁴, H. Stein³: ¹Dresden/DE, ²Budapest/HU, ³Nuremberg/DE, ⁴Salzburg/AT

09:10 - 09:30

205 - Physiology of the elderly. Why they don't run marathons R. Griffiths, Peterborough/UK

09:30 - 09:50

206 - Improving outcomes in the elderly M. Ranucci, Milan/IT

09:50 - 10:10

207 - When enough is enough M. McKenna, Newcastle/UK

107

11:00 - 12:40

Meeting Plenary Session

Auditorium

Moderation: D. Whitaker¹, J. Pepper², T. Graham³, C. Miller⁴: ¹Manchester/UK, ²London/UK, ³Birmingham/UK, ⁴Palo Alto/US

Thursday March 26 Plenary Sessions

11:00 - 11:10

208 - Acute aortic dissection - a UK national perspective of volume - outcomes relationship utilizing National Institute for Cardiovascular Outcomes Research (NICOR) data

M. Bashir¹, H. Bilal², M. Shaw¹, G. Hickey², M. Fok¹, S. Grant², B. Bridgewater², A. Oo¹: ¹Liverpool/UK, ²Manchester/UK

11:10 - 11:20

209 - A quality examination for cardiothoracic surgical care practitioners is urgently required in the United Kingdom – a multicentre study

B. Krishnamoorthy¹, J. Djordjevic², W. Critchley¹, C. Birkett³, T. Bartley³, R. Shah¹, M. Lewis⁴, T. Graham³, N. Briffa⁵: ¹Manchester/UK, ²Basildon/UK, ³Birmingham/UK, ⁴Brighton/UK, ⁵Sheffield/UK

11:20 - 11:30

210 - A prospective randomised controlled trial of statin prophylaxis in cardiopulmonary bypass related surgery: The importance of dosage

Y.R. Chee, W. Watson, J. McCarthy, D. Healy; Dublin/IE

11:30 - 11:40

211 - Perioperative BNP changes and functional capacity following lung resection

P. McCall, A. Arthur, A. Kirk, A. Macfie, J. Kinsella, B. Shelley; Glasgow/UK

11:40 - 11:50

212 - Pilot Study for Preoperative Simulation of Patient-Device Interactions in Left Ventricular Assist Device Implantation

A. Anselmi, S. Collin, J. Verhoye, P. Haigron, E. Flécher; Rennes/FR

11:50 - 12:00

213 - **30-mortality after lung cancer resection cannot be used as an individual surgeon quality outcome in thoracic surgery** C. Proli, M.E. Cufari, H. Raubenheimer, M. Al-Sahaf, G. Luciano, L. Shedden, E. Lim; London/UK

12:00 - 12:10

214 - SCTS Lifetime Achievement Award - Marian Ionescu M. Lewis, Brighton/UK

12:10 - 12:15

215 - Ionescu Scholarship E. Akowuah, Middlesbrough/UK

12:15 - 12:20

216 - Ethicon Scholarship M. Jenkins, Bristol/UK

12:20 - 12:25

217 - Ethicon Scholarship O. Nawaytou, Birmingham/UK

12:25 - 12:30

218 - Ethicon Scholarship N. Cartwright, Sheffield/UK

Thursday March 26 Plenary Sessions

12:30 - 12:35

219 - Ethicon Scholarship P. Vaughan, Cardiff/UK

112

13:30 - 15:30

Blood Management

Auditorium

Moderation: R. Gill¹, S. Agarwal², G. Murphy³, J. Sabik⁴: ¹Southampton/UK, ²Liverpool/UK, ³Leicester/UK, ⁴Cleveland/US

13:30 - 13:40

220 - Anaemia prior to cardiac surgery: Our experiences of a pre-operative treatment clinic

C. Quarterman, C. Toolan, S. Agarwal; Liverpool/UK

13:40 - 13:50

221 - Impact of anaemia on patient outcome from cardiac surgery in the UK – a multi-centre, collaborative study

M. Brar¹, E. Ogilvie², T. Richards¹, A. Klein²: ¹London/UK, ²Cambridge/ UK

13:50 - 14:00

222 - The impact of prime displacement or mini-bypass on blood transfusion requirement versus conventional cardiopulmonary bypass

Y. Haqzad¹, P. Govewalla², L. McLean³, A. Cale², M. Loubani², M. Chaudhry²: 1 Sheffield/UK, 2 Hull/UK, 3 Cottingham/UK

14:00 - 14:10

223 - Platelet function testing following cardiopulmonary bypass

B. Kirmani, I. Johnson, S. Agarwal; Liverpool/UK

14:10 - 14:20

224 - Red cell rejuvenation targets inflammatory microparticles, free haemoglobin and redox active iron: key mediators of Transfusion Related Acute Lung Injury in Cardiac surgery

S. Qureshi¹, M. Wozniak¹, N. Patel², W. Dott¹, P. Nielsen¹, H. Lin³, K. Brithford³, M. Wiltshire⁴, R. Cardigan⁵, P. Ray⁶, G. Murphy¹: ¹Leicester/UK, ²London/UK, ³Bristol/UK, ⁴Brentwood/UK, ⁵Cambridge/ UK, ⁶Western-Super-mare/UK

14:20 - 14:30

225 - Microvesicles as indicators and mediators of inflammatory reactions in response to transfusion during cardiac surgery

N. Sullo, M. Wozniak, A. Farha, W. Dott, P. Nielsen, G. Murphy; Leicester/UK

14:30 - 14:50

226 - Preoperative anaemia and management in cardiac surgery

C. von Heymann, Berlin/DE

Thursday March 26 Plenary Sessions

14:50 - 15:00

227 - Transfusion requirements and post-operative outcomes for adult patients with anaemia undergoing cardiac surgery N. Balani, V. Cornelius, J. Roxburgh, S. McCorkell, G. Hallward; London/UK

15:00 - 15:10

228 - 5-year single centre experience of red blood cell transfusion in patients undergoing isolated Aortic Valve Replacement using Miniaturised Extra Corporeal Circulation S. Asopa, M. Bennett, G. Webb, C. Lloyd; Plymouth/UK

15:10 - 15:20

229 - Variance in transfusion practice in the era of Patient Blood Management – a UK multi-centre collaborative study M. Brar¹, E. Ogilvie², T. Richards¹, A. Klein²: ¹London/UK, ²Cambridge/ UK

15:20 - 15:30

230 - The BART Story: historical and clinical perspectives D. Mazer, Toronto/CA

119

15:45 - 17:45

TAVI Surgery

Auditorium

Moderation: N. Moat¹, V. Bapat¹, C. Lloyd², A. Vohra³: ¹London/UK, ²Plymouth/UK, ³Manchester/UK

15:45 - 15:55

231 - Should Transcather Aortic Valve replacement (TAVI) be the treatment of choice in patients with previous cardiac surgery: Experience from the Scottish National TAVI Programme

A. Kar¹, V. Giardano², A. Flapan², N. Uren², S. Prasad², R. Pessotto²: ¹Brighton/UK, ²Edinburgh/UK

15:55 - 16:05

232 - Management of degenerative calcified aortic stenosis: Multidisciplinary Team experience of a single tertiary centre R. Patni, S. Asopa, M. Bennett, M. Dalrymple-Hay, C. Lloyd; Plymouth/UK

16:05 - 16:15

233 - Balloon aortic valvulopasty In the Transcatheter Aortic Valve Intervention Era: a United Kingdom Single Surgical Centre Experience

S. Asopa, A. Khurana, E. Mohamed-Ahmed, M. Soni, V. Suresh, I. Cox, M. Dalrymple-Hay, C. Lloyd; Plymouth/UK

16:15 - 16:25

234 - Conscious sedation for Transcatheter Aortic Valve Implantation (TAVI) – a single-centre case series E. Ogilvie, J. Irons, G. Martinez, C. Densem, A. Klein; Cambridge/UK

Thursday March 26 Plenary Sessions

16:25 - 16:35

235 - Selecting the Optimum Vascular Access in surgical TAVI: a meta-analysis of procedural outcomes using transaortic and transapical approaches

K. O' Sullivan, E. Hurley, R. Segurado, J. Hurley; Dublin/IE

16:35 - 16:45

236 - Comparing cerebral emboli in a high risk group of aortic valve patients undergoing transcatheter aortic valve implantation (TAVI) and surgical aortic valve replacement (AVR)

R. Joyce, O. Valencia, M. Edsell, M. Jahangiri; London/UK

16:45 - 16:55

237 - Outcome of patients considered for alternative treatment strategies to transcatheter aortic valve implantation at heart team meetings

M. Yasin, P. Celebi, S. Reshat, S. Kennon, W. Awad; London/UK

16:55 - 17:05

238 - Major complications after transcatheter aortic valve implantation: a single centre experience and lessons learned A. Nguyen, M. Akhtar, S. Kennon, W. Awad; London/UK

17:05 - 17:15

239 - Impact of TAVI programme introduction to surgical AVR in a single institution over a 10-year period D. Pousios, P. Malvindi, N. Gordon, S. Ohri, G. Tsang, T. Velissaris; Southampton/UK

17:15 - 17:35

240 - Insights from the UK TAVI registry and update on the UK TAVI Trial

N. Moat, London/UK

Adult Cardiac Surgery

Thursday March 26



A REAL PROPERTY AND A REAL

Association of Cardiothoracic Anaesthetists

SCTS/ACTA Joint Annual Meeting & Cardiothoracic Forum

Thursday March 26 Adult Cardiac Surgery

102

08:30 - 10:30

MICS - Minimally invasive Aortic Valve Replacement

Charter 2 Moderation: C. Young¹, S. Nair², R.J. Williams³, M. Antunes⁴: ¹London/UK, ²Newcastle Upon Tyne/UK, ³Liverpool/UK, ⁴Coimbra/PT

08:30 - 08:50

301 - The Heart Research UK Lecture - Insights from the German valve database

F. Mohr, Leipzig/DE

08:50 - 09:00

302 - Structured Light Plethysmography can be used to detect changes in chest wall movement in cardiac surgical patients undergoing median sternotomy

D. Balmforth, G. Soppa, M. Jahangiri; London/UK

09:00 - 09:10

303 - Minimally invasive versus conventional aortic valve replacement: A propensity matched study from the UK national data

R. Attia¹, G. Hickey², S. Grant², B. Bridgewater², J. Roxburgh¹, P. Kumar³, P. Ridley⁴, M. Bhabra⁵, R. Millner⁶, T. Athanasiou¹, R. Casula¹, A. Chukwuemeka¹, T. Pillay⁷, C. Young¹: ¹London/UK, ²Manchester/UK, ³Swansea/UK, ⁴Stoke-On-trent/UK, ⁵Wolverhampton/UK, ⁶Blackpool/UK, ⁷Newcastle Upon Tyne/UK

09:10 - 09:20

304 - Minimally-invasive aortic valve replacement: training the surgical trainees?

U. Aslam¹, J. George¹, P. Nanjaiah², P. Kumar¹: ¹Swansea/UK, ²Cardiff/ UK

09:20 - 09:35

305 - Right anterior Thoracotomy approach

M. Glauber, Milano/IT

09:35 - 09:45

306 - Mini AVR: a surgeon and institutional learning curve B. Kirmani, G. Sudarshan, K. Umakumar, R. Williams; Liverpool/UK

09:45 - 09:55

307 - Sutureless Perceval aortic valve implantation via J-sternotomy: ¹45 patients with 2 years follow up

S. Pfeiffer, G. Santarpino, J. Sirch, F. Vogt, T. Fischlein; Nuremberg/DE

09:55 - 10:05

308 - Aortic valve replacement via right anterior thoracotomy: comparison of results during the learning curve with ministernotomy

F. Pirone, R. Boix-Garibo, M. Uzzaman, N. Montarello, C. Young, V. Bapat; London/UK

Thursday March 26 Adult Cardiac Surgery

10:05 - 10:15

309 - Using the endoclamp for cardiac surgery improves patient outcomes: a propensity-matched comparison with sternotomy patients

V. Srivastava, A. Nasir, L. Howell, P. Saravanan, A. Knowles, J. Zacharias; Blackpool/UK

10:15 - 10:30

310 - Mini AVR and sutureless valves for patients in the grey zone between TAVI and sternotomy

S. Pfeiffer, Nuremberg/DE

105

08:30 - 10:30

Causes and treatment of Atrial Fibrillation

Exchange 10

Moderation: G. Haywood¹, T. Bahrami²: ¹Plymouth/UK, ²Harefield/UK

08:30 - 08:40

338 - A survey of contemporary usage of epicardial pacing wires among UK cardiothoracic surgeons: a call for a more conservative approach

V. Srivastava¹, E. Akowuah², J. Dunning², J. Ferguson², A. Goodwin², S. Kendall², A. Owens², R. White²: ¹Blackpool/UK, ²Middlesbrough/UK

08:40 - 08:50

339 - The metabolic signature of epicardial adipose as a classification tool for de novo post-operative atrial fibrillation

L. Harling, H. Ashrafian, P. Vorkas, J. Huang, R. Casula, E. Holmes, T. Athanasiou; London/UK

08:50 - 09:00

340 - Epicardial gelsolin as a possible mediator of postoperative atrial fibrillation

A. Viviano, X. Yin, A. Zampetaki, M. Fava, M. Mayr, M. Jahangiri; London/UK

09:00 - 09:10

341 - Cardiomyocyte dedifferentiation may characterise atrial structural remodeling in de novo post-operative atrial fibrillation

L. Harling, H. Ashrafian, R. David, Q. Wu, R. Casula, N. Gooderham, T. Athanasiou; London/UK

09:10 - 09:30

342 - Surgery for Lone AF T. Bahrami, London/UK

I. Barrann, London/O

09:30 - 09:50

343 - Combined Open and Percutaneous treatment for Lone AF G. Haywood, Plymouth/UK

Thursday March 26 Adult Cardiac Surgery

09:50 - 10:10

344 - Surgical management of the left atrial appendage in AF patients

S. Gaynor, Cincinnati/US

10:10 - 10:30

345 - Prophylaxis for atrial fibrillation V. Lomivorotov, Novosibirsk/RU

109

11:00 - 12:30

The Role of Research in Current Training

Charter 2 Moderation: G. Murphy¹, D. Chambers², M. Jahangiri², J. Sabik³: ¹Leicester/UK, ²London/UK, ³Cleveland/US

11:00 - 11:10

311 - Expert led undergraduate cardiac basic science teaching in an integrated learning environment: improving educational outcomes

M. Gooseman¹, M. Stott², N. Briffa¹: ¹Sheffield/UK, ²Manchester/UK

11:10 - 11:20

312 - Why research makes you a better surgeon M. Jahangiri, London/UK

11:20 - 11:30

313 - Transcriptional profile of c-kit positive cardiac stemprogenitor cells (c-kitpos ecscs) isolated from the four chambers of the adult human heart

T. Theologou, M. Field, A. Oo, M. Kuduvalli, M. Casal, G. Ellison, C. Waring, D. Torella, B. Ginard; Liverpool/UK

11:30 - 11:40

314 - Ex vivo human atrial tissue demonstrates survival and oxygen metabolism in the Miniaturised Myocardial Analysis System (MMAS)

I. Riaz¹, M. Loubani¹, S. Griffin², M. Chaudhry¹, C. Dyer¹, J. Greenman¹: ¹Hull/UK, ²Cottingham/UK

11:40 - 11:55

315 - Cardiothoracic Trainees and research - The American Experience

J. Sabik, Cleveland/US

11:55 - 12:05

316 - Proteomic Profiling of the human venous extracellular matrix

M. Fava¹, R. Oklu², J. Barallobre-Barreiro¹, D. Potier¹, X. Yin¹, H. Albadawi², P. Skroblin¹, S.R. Langley¹, M.T. Watkins², S. Misra³, J. Stoughton², M. Mayr¹, M. Jahangiri¹: ¹London/UK, ²Boston/US, ³Rochester/US

Thursday March 26 Adult Cardiac Surgery

12:05 - 12:15

317 - From a good idea to a research project - How to do it in the current era

G. Angelini, London/UK

12:15 - 12:15

318 - Benefits of doing a research degree M. Zakkar, London/UK

114

13:30 - 15:15

BHVS - Aortic Valve Surgery and New Heart Valve Designs

Charter 2

Moderation: C. Miller¹, S. Pfeiffer², N.P. Briffa³, A. Cale⁴: ¹Palo Alto/ US, ²Nuremberg/DE, ³Sheffield/UK, ⁴Hull/UK

13:30 - 13:40

319 - Results of the Ross procedure in young adults: a twenty year experience

O. Nawaytou¹, S. Mastrobuoni², L. De Kerchove², A. Poncelet², P. Noirhomme², J. Rubay², G. El Khoury²: ¹Birmingham/UK, ²Brussels/BE

13:40 - 13:50

320 - Reoperations following the Ross procedure: mechanisms of failure and outcomes of intervention

O. Nawaytou¹, S. Mastrobuoni², M. Laflamme², S. Solari², L. De Kerchove², P. Noirhomme², J. Rubay², G. El Khoury²: ¹Birmingham/ UK, ²Brussels/BE

13:50 - 14:00

321 - Evolution of Aortic Valve Repair Surgery – Time for a UK REGISTRY?

H. Mohamed¹, K. Baig², K. Mujahid², E. Hill¹, X. Jin¹, M. Petrou¹: ¹Oxford/UK, ²London/UK

14:00 - 14:10

322 - Mitroflow and Perimount Magna 10 year outcomes. A direct propensity match analysis to assess re-intervention rates and long term follow-up mortality

C. Taddeo, T. Theologou, M. Shaw, M. Field, M. Kuduvalli, A. Oo; Liverpool/UK

14:10 - 14:20

323 - Benefit from biological over mechanical valve replacement for left side infective endocarditis: myth or reality? Insights from 14 year-follow-up single center propensity score based analysis

U. Benedetto¹, H. Mohamed², M. Petrou²: ¹London/UK, ²Oxford/UK

14:20 - 14:30

324 - Multi centre study to evaluate effects of implantation technique in Isolated Aortic Valve Replacement on mortality and incidence of redo surgery

Y. Haqzad¹, M. Loubani², M. Chaudhry², N. Briffa¹: ¹Sheffield/UK, ²Hull/UK

CARDIAC SURGERY SOLUTIONS PATIENTS LIVE INNOVATION.











SORIN MEMO 3D







SORIN CROWN PRT

SORIN SOLO SMART SORIN BICARBON OVERLINE



© 2014 Sorin Group www.sorin.com info.cardiacsurgery@sorin.com



Thursday March 26 Adult Cardiac Surgery

14:30 - 14:45

325 - The Triskele Transcatheter Heart Valve G. Burriesci, London/UK

14:45 - 15:00

326 - Low concentration SDS decellularised cardiac valves E. Ingham, Leeds/UK

15:00 - 15:15

327 - The On-X valve - thromboresistance in a mechanical valve

N. Briffa, Sheffield/UK

121

15:45 - 17:45

Mitral Valve Surgery

Charter 2

Moderation: R. Steeds¹, P. Perier², M. Glauber³, I. Ahmed⁴: ¹Birmingham/UK, ²Bad Neustadt/DE, ³Milano/IT, ⁴Brighton/UK

15:45 - 15:55

328 - Influence of operated leaflet on outcomes after mitral valve repair for degenerative disease

R. Greco¹, C. Olevano², S. Forlani¹, P. Braidley¹, N. Briffa¹: ¹Sheffield/ UK, ²Rome/IT

15:55 - 16:05

329 - Early outcomes after mitral valve repair vs. replacement in the elderly: a propensity matched analysis

S. Farid, H. Povey, A. Ladwiniec, A. Ali, N. Moorjani, Y. Abu-Omar; Papworth/UK

16:05 - 16:15

330 - Is mitral valve repair preferable to replacement in ischaemic mitral regurgitation? a meta analysis

M. Salmasi¹, M. Acharya², D. Baskaran³, N. Humayun¹, H. Vohra¹: ¹Leicester/UK, ²Sheffield/UK, ³Bradford/UK

16:15 - 16:35

331 - 1000 minimally invasive mitral valve repairs M. Glauber, Milano/IT

16:35 - 16:45

332 - Early evolution of a minimally invasive mitral practice S. Jones, T. Theologou, A. Muir, G. Sudarshan, K. Exarchou, K. Palmer, O. Al-Rawi, P. Modi; Liverpool/UK

16:45 - 16:55

333 - A single centre comparison of minimally invasive versus conventional surgery for mitral valve repair

M. El Saegh¹, K. Khan¹, C. Burdett¹, L. Kenny¹, M. Hasan², A. Goodwin¹, S. Kendall¹, S. Hunter³, E. Akowuah¹: ¹Middlesbrough/UK, ²London/UK, ³Sheffield/UK



Thursday March 26 Adult Cardiac Surgery

16:55 - 17:05

334 - Minimally invasive Mitral valve repair using the EndoClamp: A review of a two centre experience

J. Massey¹, S. Hunter², A. Knowles³, P. Saravanan³, J. Zacharias³: ¹Coventry/UK, ²Sheffield/UK, ³Blackpool/UK

17:05 - 17:15

335 - Minimally invasive mitral valve repair surgery – both early and late outcomes explored

C. Burdett¹, A. Goodwin¹, I. Bibiloni Lage¹, K. Khan¹, M. El Saegh¹, S. Hunter², E. Akowuah¹: ¹Middlesbrough/UK, ²Sheffield/UK

17:15 - 17:25

336 - Patient reported outcomes measures following Mitral Valve Repair: Minimally Invasive Video-Assisted compared to Sternotomy

J. Whiteley, M. Shaw, K. Exarchou, S. Jones, K. Palmer, O. Al-Rawi, P. Modi; Liverpool/UK

17:25 - 17:45

337 - The Mitral Valve through a keyhole P. Perier, Bad Neustadt/DE

Thoracic Surgery Thursday March 26





Association of Cardiothoracic Anaesthet<u>ists</u>

SCTS/ACTA Joint Annual Meeting & Cardiothoracic Forum

Thursday March 26 Thoracic Surgery

106

08:30 - 10:30

Multidisciplinary Care in Thoracic Surgery

Charter 3 Moderation: T. McLeod¹, R. Milton², S. Woolley³: ¹Birmingham/UK, ²Leeds/UK, ³Liverpool/UK

08:30 - 08:40

401 - Lung resection – what is high risk? K. Booth, W. Elbaroni, K. McManus; Belfast/UK

08:40 - 08:50

402 - A systematic review of studies comparing the post operative pain between uniportal and multiport Video-Assisted Thoracoscopic Surgery

R. Leslie¹, P. McElnay², R. Young¹, D. West¹: ¹Bristol/UK, ²Newcastle Upon Tyne/UK

08:50 - 09:00

403 - Major morbidity after VATS lung resections: a comparison between the ESTS definition and the Thoracic Morbidity and Mortality System

A. Sandri, K. Papagiannopoulos, R. Milton, E. Kefaloyannis, N. Chaudhuri, A. Brunelli; Leeds/UK

09:00 - 09:10

404 - Does age have an impact on adverse events in patients with traumatic rib fractures?

T. Za, G. Korelidis, S. Asopa, A. John, Y. Awan; Plymouth/UK

09:10 - 09:20

405 - Enhanced recovery - preoperative care N. Rasburn, Bristol/UK

09:20 - 09:30

406 - Enhanced Recovery - Postoperative Care R. Mosca, Manchester/UK

09:30 - 09:40

407 - Glasgow prognostic score predicts length of stay in intensive care unit in patients undergoing pneumonectomy for cancer

F. Petrella, L. Spaggiari; Milan/IT

09:40 - 09:50

408 - Enhanced Recovery After Thoracic Surgery: outcomes following implementation of a tailored ERAS pathway in a tertiary centre

R. Zakeri¹, H. Patel², J. Rao², J. Edwards², L. Socci²: ¹Au/UK, ²Sheffield/ UK

09:50 - 10:00

409 - Early pain after VATS or open lobectomy with routine paravertebral catheter use: an observational study

A. Bridgeman¹, P. McElnay², R. Krishnadas¹, G. Casali¹, T. Batchelor¹, K. Kamalanathan¹, M. Molyneaux¹, N. Rasburn¹, D. West¹: ¹Bristol/ UK, ²Newcastle Upon Tyne/UK

10:00 - 10:10

410 - Short and long term outcome of pneumonectomy for lung cancer: ¹⁵ **years experience of a single centre** S. Qadri, M. Chaudhry, A. Cale, M. Cowen, M. Loubani; Hull/UK

10:10 - 10:30

411 - Tricks and tips in VATS segmentectomy R. Petersen, Copenhagen/DK

1<u>18</u>

13:30 - 15:15

Improving Quality in Thoracic Surgery

Charter 3

Moderation: J. Ferguson¹, G. Varela²: ¹Middlesbrough/UK, ²Salamanca/ES

13:30 - 13:40

412 - Epidemiology of chest wall injuries in the East of England Major Trauma Centre Network: scale of the problem. Are we treating the tip of an iceberg?

E. Atkins, J. Gill, A. Norrish, R. O'Leary, R. Burnstein, A. Coonar; Cambridge/UK

13:40 - 13:50

413 - Is there a role for the high-risk multidisciplinary meeting in thoracic surgery?

E. Elbur¹, N. Nwaejike², I. Malagon¹, N. Dodman¹, K. Hewitt¹, E. Fontaine¹, P. Krysiak¹, M. Jones¹, R. Shah¹, K. Rammohan¹: ¹Manchester/UK, ²Liverpool/UK

13:50 - 14:00

414 - Is high dependency (HDU) post-operative care still necessary for all cases of major thoracic resection? C. Bogdan, P. Tcherveniakov, V. Tentzeris, N. Chaudhuri, E.

C. Boggan, P. Icherveniakov, V. Ientzeris, N. Chaudhuri, E. Kefaloyannis, R. Milton, K. Papagiannopoulos, A. Brunelli; Leeds/UK

14:00 - 14:10

415 - An enhanced recovery programme in Thoracic Surgery: factors associated with delayed discharge

N. Joshi, T. Batchelor, D. Messenger, G. Casali, D. West, R. Krishnadas, R. Leslie, K. Kamalanathan, M. Molyneaux, N. Rasburn; Bristol/UK

14:10 - 14:20

416 - The effects of an intentional transition from extrapleural pneumonectomy to extended pleurectomy-decortication

A. Sharkey¹, S. Tenconi², A. Nakas², D. Waller²: ¹Sheffield/UK, ²Leicester/UK

14:20 - 14:30

417 - Lymph node staging for lung cancer in a new VATS lobectomy programme; compliance to ESTS Guidelines and stage migration from PET scan

U. Abah¹, L.J. Kyungjin², A. Sudlow³, J. Kadlec³, W. Bartosik³, M. Van Leuven³, F. Van Tornout²: ¹Cambridge/UK, ²Uy/UK, ³Norwich/UK

Thursday March 26 Thoracic Surgery

14:30 - 14:40

418 - An audit of the effectiveness of the recovery room chest x-ray

P. Brahmabhatt, M. Elshiekh, T. Combellack, P. Vaughan, M. Kornaszewska; Cardiff/UK

14:40 - 14:50

419 - Does primary spontaneous pneumothorax really need surgical treatment?

R. Bilancia¹, A. Paik¹, I. Chauhan¹, R. Vaja¹, A. Sharkey², D. Waller¹: ¹Leicester/UK, ²Sheffield/UK

14:50 - 15:10

420 - Surgical risk and predicting thoracic morbidity G. Varela, Salamanca/ES

125

15:45 - 17:45

Practical Issues in Thoracic Surgery

Charter 3

Moderation: D. Eaton¹, J. McGuigan²: ¹Dublin/IE, ²Belfast/UK

15:45 - 15:55

421 - Efficacy of surgical sealants for persistent air leak after lung resection: individual patient data meta-analysis from two randomised trials

M. Al Sahaf, E. Belcher, H. Raubenheimer, C. Proli, N. Asadi, M.E. Cufari, S. Jordan, M. Dusmet, G. Ladas, E. Lim; London/UK

15:55 - 16:05

422 - Suction on chest drains following lung resection: evidence and practice are not aligned

P. Lang¹, M. Manickavasagar¹, C. Burdett², T. Treasure³, F. Fiorentino³: ¹Brighton/UK, ²Middlesbrough/UK, ³London/UK

16:05 - 16:15

423 - Lobectomy for LVRS reduces the incidence of prolonged air leak and complications, a single institution cohort of 99 cases

F. Di Chiara, H. Raubenheimer, M.E. Cufari, B. Adams, M. Mesa-Guzman, C. Proli, M. Dusmet, E. Lim, P. Perikleous, S. Jordan; London/UK

16:15 - 16:25

424 - First UK experience of robotically assisted pulmonary lobectomy with the DaVinci system

R. Slight¹, M. Bernstein¹, S. Stamenkovic², S. Clark¹, J. Forty¹: ¹Newcastle Upon Tyne/UK, ²Newcastle-Upon-tyne/UK

16:25 - 16:35

425 - Positive Impact of an Endobronchial Valve Programme and dedicated MDT on rates of Lung Volume Reduction Surgery (LVRS)

P. Tcherveniakov, C. Bogdan, E. Kefaloyannis, R. Milton, A. Brunelli, K. Papagiannopoulos, N. Chaudhuri; Leeds/UK

Thursday March 26 Thoracic Surgery

16:35 - 16:45

426 - VATS pneumonectomy: curiosity or calamity?

M. Will, D. Miller, P. Robinson, W. Walker; Edinburgh/UK

16:45 - 16:55

427 - Preoperative FDG PET-CT in resectable pulmonary carcinoid tumor: correlation with pathological lymph node metastases

R. Younes¹, T. Treasure²: ¹Sao Paulo/BR, ²London/UK

16:55 - 17:05

428 - Safety and feasibility of single port VATS lobectomy for locally advanced lung cancer

N. Asadi, H. Raubenheimer, M.E. Cufari, M. Al-Sahaf, C. Proli, M. Mesa-Guzman, P. Perikleous, S. Jordan, E. Lim; London/UK

17:05 - 17:15

429 - In patients with extensive subcutaneous emphysema, which technique achieves maximal clinical resolution: infraclavicular incisions, subcutaneous drain insertion or suction on in situ chest drain?

C. Johnson¹, S. Lang², K. Rammohanc², H. Bilal²: ¹Sheffield/UK, ²Manchester/UK

17:15 - 17:25

430 - Does patient estimated stair climbing ability correlate with reality in thoracic surgical clinics?

K. Taleb¹, C. Tan², I. Hunt², G. McAnulty², M. Edsell²: ¹Chertsey/UK, ²London/UK

17:25 - 17:35

431 - Debate - current BTS Guidelines are the standard of care for spontaneous primary pneumothoraces N. Maskell, Bristol/UK

17:35 - 17:45

432 - Debate - Surgery should be offered as a choice to first time spontaneous primary pneumothoraces M. Cowen, Hull/UK



thoraflex[™] hybrid

Our unique design reduces operating times^{1,2}

Thoraflex[™] Hybrid combines the benefits of the "Frozen Elephant Trunk" procedure with the Gelweave™ Plexus graft to reduce myocardial ischaemia, re-warming and operating times. 1,2

For more information visit: www.vascutek.com/thoraflex-hybrid



Delivery system designed for intuitive and accurate deployment^{3,4}

Aortic Arch arch vessel

Reduced ischaemia re-warming

Plexus – facilitates

individual

References:

- 1. Symposium October 2011. Innovative Product Designs & Emerging Implantation Techniques: First-In-Man Results with a Novel 4-Branched Elephant Trunk Graft for Total Aortic Arch Replacement. Shrestha Met al.
- 2. Di Marco L et al. The Thoraflex Hybrid frozen elephant trunk device: The Bologna Experience. Ital Journal of Vascular & Endovascular Surgery. 2014; 1146.
- 3. Clinical Investigation Report
- 4. Design history file 036.
- 5. Adachi et al. (1997) Usefulness of a new branched sealed graft for the replacement of aortic arch. Jap J Art Organs 26:624-628



🖌 @vascutek www.vascutek.com



Thursday March 26



Cardiothoracic Surgery In Great Britain & Ireland



Association of Cardiothoracic Anaesthetists

Thursday March 26 CT Forum

104

08:30 - 10:30

CT Forum - Cardiac Surgery

Charter 4 - David Geldard Room Moderation: C. Bannister^{1,} F. Bhatti², B. Krishnamoorthy³: ¹Southampton/UK, ²Swansea/UK, ³Manchester/UK

08:30 - 08:45

501 - Role of multidisciplinary teams in Cardiac clinical research H. Robinson, J. Broughton, E. Akowuah, A. Goodwin, A. Owens; Middlesbrough/UK

08:45 - 09:00

502 - Cardiac surgery service redesign - prioritising in-hospital referrals

M. Van-Loo, E. Akowuah, J. Ferguson, S. Kendall, R. White; Middlesbrough/UK

09:00 - 09:15

503 - Addressing the taboo of death L. Nolan, F. Bhatti; Swansea/UK

09:15 - 09:30

504 - Enhancing physiotherapy cardiac preoperative education F. Nolan, K. Lyon; Glasgow/UK

09:30 - 09:45

505 - A clinical screening tool for physiotherapy after cardiac surgery

B. Gibbison, C. Paramasivan, M. Gilhooly, A. Eden, A. Baddeley, F. Falter; Cambridge/UK

09:45 - 10:00

506 - Minimising harm: Evidence to document chest radiograph findings – A re-audit

D. Southey, C. Watkins, H. Luckraz; Wolverhampton/UK

10:00 - 10:15

507 - Improvement in functional status following Mitral Valve surgery

M. Owston, E. Akowuah, A. Goodwin, S. Kendall; Middlesbrough/UK

10:15 - 10:30

508 - Early Ambulation after Cardiac Surgery D. Lizotte, Harrisonburg, VA/US

116

13:30 - 15:15

CT Forum - Quality and Efficiency

Charter 4 - David Geldard Room

Moderation: H. Munday¹, T. Graham², S. Livesey³, C. Ruiz Segria⁴: ¹Cambridge/UK, ²Birmingham/UK, ³Southampton/UK, ⁴Middlesbrough/UK

13:30 - 13:35

509 - Introduction C. Bannister, Southampton/UK

13:35 - 13:45

510 - National RCN perspective C. Anim,

13:45 - 14:00

511 - Guideline for patient information on enhanced recovery in thoracic surgery J. Mitchell, Oxford/UK

14:00 - 14:15

512 - Implementing Enhanced Recovery After Surgery (ERAS) in Thoracic Surgery: an audit of early mobilisation within the high dependency unit (HDU) K. Graham, E. Morson; Glasgow/UK

14:15 - 14:30

513 - Developing a post-operative Quick Recovery Service following cardiac surgery at Liverpool Heart and Chest Hospital (LHCH)

J. Monks, Liverpool/UK

14:30 - 14:45

514 - Enhanced recovery in cardiac surgery: patients experience J. Hartley, H. Saunders, L. Cross, A. Bose, A. Walker; Blackpool/UK

14:45 - 15:15

515 - Wake up from alarm fatigue: using our monitors wisely J. Ley, San Francisco/US

123

15:45 - 17:45

CT Forum - Critical Care

Charter 4 - David Geldard Room Moderation: T. Bartley¹, S. Gardner², D. Lizotte³: ¹Birmingham/UK, ²Middlesbrough/UK, ³Harrisonburg, VA/US

15:45 - 16:00

516 - Learning through simulation: an education programme for nurses new to cardiothoracic critical care C. Buchanan, L. Whatley, C. Butler; Oxford/UK

16:00 - 16:15

517 - Introduction of a critical care nurse activity scoring system T. Williamson, Glasgow/UK

16:15 - 16:30

518 - Family phone calls C. McEwan, Glasgow/UK

Thursday March 26 **CT Forum**

16:30 - 16:45

519 - Getting to the 'heart' of acute kidney injury at Papworth Hospital M. Gilhooly, J. Quigley, P. Sastry; Cambridge/UK

16:45 - 17:00

520 - Are haemofiltration patients adequately anticoagulated? S. Faichney, P. McCall; Glasgow/UK

17:00 - 17:15

521 - Preventing Hospital Acquired Anaemia in the critically ill patient at Papworth

M. Gilhooly¹, M. Lewin¹, N. Jones²: ¹Cambridge/UK, ²Papworth/UK

17:15 - 17:30

522 - Development of a delirium pathway from pre-admission to GP notification on discharge in a cardiothoracic hospital M. Pontin¹, N. Jones²: ¹Papworth Everard/UK, ²Papworth/UK

17:30 - 17:45

523 - Implementation of an interventional Advanced Nurse Practitioner Service J. Quigley, Cambridge/UK

АСТА

Thursday March 26



Cardiothoracic Surgery In Great Britain & Ireland



Association of Cardiothoracic Anaesthetists

111

11:00 - 12:45

Organ Protection - Brain and Lung

Exchange 11 Moderation: S.R. Bennett¹, M. Bennett², J. Mascaro³, P.D. Waterworth⁴: ¹Jeddah/SA, ²Plymouth/UK, ³Birmingham/UK, ⁴Manchester/UK

11:00 - 11:10

601 - Cerebral oximetry & cardiac output monitoring during OPCAB - safeguarding heart and mind

T. Al-Badawi, S. Witts, L. Howell, C. Rozario, M. Hartley, A. Tang; Blackpool/UK

11:10 - 11:20

602 - Aortic stiffness is an indicator of cognitive dysfunction before and after aortic valve replacement for aortic stenosis

O. Jarral, E. Kidher, R. Casula, J. Anderson, A. Chukwuemeka, T. Athanasiou; London/UK

11:20 - 11:40

603 - Guest lecture - Delirium

H. Grocott, Winnipeg/CA

11:40 - 11:50

604 - Tissue damage in inflammatory response: Statin attenuates neutrophil MMP-9 expression by modulating cellular Rho activity

Y.R. Chee, W. Watson, J. McCarthy, D. Healy; Dublin/IE

11:50 - 12:00

605 - Off-pump coronary artery bypass graft surgery for the prevention of pulmonary morbidity: a systematic review and meta-analysis of randomised controlled trials

N. Armugam¹, F. Fiorentino², M. Sharabiani², G. Angelini², N. Patel²: ¹South Kensington/UK, ²London/UK

12:00 - 12:20

606 - SIRS - lung injury following bypass F. Guarracino, Pisa/IT

12:20 - 12:40

607 - Update on resuscitation J. Dunning, Middlesbrough/UK

12:40 - 12:45

608 - Discussion

13:30 - 15:15

TOE is a Requirement not an Optional Extra in Cardiac Surgery

Exchange 11

Moderation: J. Ender¹, A. Zaidi², L Winslow³ : ¹Leipzig/DE, ²Swansea/ UK, ³Manchester/UK

13:30 - 13:40

609 - Can simulation-based learning influence the ability of surgical trainees to recognise echocardiographic anatomy?: a prospective, randomised study

J. Smelt, C. Corredor, M. Edsell, N. Fletcher, M. Jahangiri, V. Sharma; London/UK

13:40 - 13:50

610 - The role of transoesophageal echocardiography in minimally invasive redo surgery of the tricuspid valve - Case Series

W. Simpson, A. Knowles, J. Zacharias, A. Heggie, P. Saravanan; Blackpool/UK

13:50 - 14:05

611 - Debate - TOE should be used in all cardiac surgical patients: Pro A. Perrino, Yale/US

14:05 - 14:20

612 - Debate - TOE should be used in all cardiac surgical patients: Con A. Vuylsteke, Papworth/UK

14:20 - 14:30

613 - Discussion

14:30 - 14:50

614 - Perioperative TOE: The Cardiology Perspective R. Steeds, Birmingham/UK

14:50 - 15:10

615 - Basic and Advanced Perioperative TOE: The US Experience S. Reeves, South Carolina/US

15:10 - 15:15

616 - Discussion

203

15:45 - 17:45

ITU Management - Heart, Kidney, Lungs & Liver - who wins?

Exchange 11 Moderation: N. Fletcher¹, S.R. Bennett², D. Jenkins³: ¹London/UK, ²Jeddah/SA, ³Cambridge/UK

15:45 - 16:05

619 - Volume expansion on ICU - choice of fluid J. Vincent, Brussels/BE

16:05 - 16:25

618 - Practical aspects of fluid management & the glycocalyx A. Perrino, Yale/US

Thursday March 26

16:25 - 16:45

617 - Use and abuse of Goal Directed Therapy C. Royse, Melbourne/AU

16:45 - 17:05

620 - Pharmacological management of perioperative heart failure - choice of drugs and timing M. Sander, Berlin/DE

17:05 - 17:25

621 - Oxygen and critically ill patients - Xtreme Everest program D. Martin, London/UK

Heart & Lung Failure

Thursday March 26



Society for Cardiothoracic Surgery In Great Britain & Ireland



Association of Cardiothoracic Anaesthetists

Thursday March 26 Heart & Lung Failure

103

08:30 - 10:30

Advanced Lung Failure - ECMO and ITU

Exchange 6/7

Moderation: S. Clark¹, M. Erasmus², J. Barker³: ¹Newcastle/UK, ²Groningen/NL, ³Manchester/UK

08:30 - 08:50

701 - Conventional lung failure management in ITU G. Brear, Manchester/UK

08:50 - 09:10

702 - Extra-corporeal support for respiratory failure M. Schmidt, Paris/FR

09:10 - 09:20

703 - 5-Year Experience with mobile adult ECMO in a Tertiary Referral Centre

R. Vaja, V. Joshi, R. Porter, G. Faulkner, C. Harvey; Leicester/UK

09:20 - 09:30

704 - Prevalence of complications of tracheostomy in patients receiving veno-venous extracorporeal membrane oxygenation

N. Britton, C. Patvardhan, L. Szentgyorgi; Manchester/UK

09:30 - 09:40

705 - Prolonged intensive care unit (ICU) stay after bilateral lung transplantation - Impact on late survival, rejection and functional outcomes?

L.P. Ong¹, E. Thompson¹, Z. Tristan¹, H. Muse¹, K. Wallace¹, M. Prabhu¹, G. Parry¹, S. Clark²: ¹Newcastle/UK, ²Newcastle Upon Tyne/UK

09:40 - 09:50

706 - ECMO support in Lung Transplantation as an alternative to CPB; the Irish experience

A. Gough¹, A. Shah¹, J. McCarthy¹, H. Javadpour¹, L. Nolke¹, D. Eaton², K. Redmond¹, L. Daly¹, D. Healy¹: ¹Dublin/IE, ²Birmingham/UK

09:50 - 10:00

707 - 100 Lung Transplants Delivered in Ireland

A. Gough¹, A. Wood², J. McCarthy¹, L. Nolke¹, D. Healy¹, K. Redmond¹, D. Eaton³, H. Javadpour¹, J. Egan¹: ¹Dublin/IE, ²Cardiff/ UK, ³Birmingham/UK

10:00 - 10:10

708 - Effect of Health Care Delivery System on Lung Transplant Outcomes for Cystic Fibrosis - The UK versus the US

S. Clark¹, C. Merlo², G. Arnaoutakis², N. Yonan³, D. Thomas⁴, A. Simon⁵, R. Thomas⁶, H. Thomas⁷, J. Orens⁸, A. Shah⁸: ¹Newcastle Upon Tyne/UK, ²Baltimore/UK, ³Manchester/UK, ⁴Papworth/UK, ⁵London/UK, ⁶Birmingham/UK, ⁷Bristol/UK, ⁸Baltimore/US

Thursday March 26 Heart & Lung Failure

10:10 - 10:30

709 - Lung volume reduction - current status D. Waller, Leicester/UK

110

11:15 - 12:30

Advanced Lung Failure - Transplantation

Exchange 6/7

Moderation: A. Ranasinghe¹, N. Yonan², A. Roscoe³: ¹Birmingham/ UK, ²Manchester/UK, ³Cambridge/UK

11:15 - 11:30

710 - Current status of Ex-Vivo lung perfusion

J. Dark, Newcastle/UK

11:30 - 11:40

711 - Human Isolated Perfused Lungs as models to study optimum conditions for Ex-Vivo Lung Perfusion P. Ariyaratnam¹, M. Loubani²: ¹Cottingham/UK, ²Hull/UK

11:40 - 11:50

712 - The effect of post-operative colonisation with Pseudomonas in cystic fibrosis patients undergoing lung transplantation in Ireland

A. Gough¹, C. O'Driscoll¹, E. Burke¹, D. Healy¹, J. McCarthy¹, L. Nolke¹, H. Javadpour¹, K. Redmond¹, D. Eaton², J. Egan¹, M. Hannan¹: ¹Dublin/IE, ²Birmingham/UK

11:50 - 12:05

713 - Pulmonary thrombendarterectomy: an update D. Jenkins, Cambridge/UK

12:05 - 12:20

714 - Bridging to lung transplantation M. Erasmus, Groningen/NL

12:20 - 12:30

715 - Palliative care in heart and lung transplantation M. McKenna, Newcastle/UK

115

13:30 - 15:15

Advance Heart Failure - Temporary Mechanical Support

Exchange 6/7

Moderation: N. Yonan¹, R. Mosca¹, R. Venkateswaran¹, M. Antunes²: ¹Manchester/UK, ²Coimbra/PT

13:30 - 13:50

716 - Advanced conventional heart failure management on ITU

C. Roysam, Newcastle Upon Tyne/UK

Thursday March 26 Heart & Lung Failure

13:50 - 14:10

717 - Mechanical support for cardiogenic shock S. Westaby, Oxford/UK

14:10 - 14:20

718 - VA ECMO Interhospital Retrieval for Refractory Cardiogenic Shock; Single Center Experience

M. Berman¹, S. Tsui², J. Dunning², C. Sudarshan³, P. Curry⁴, M. Codispoti¹, J. Parameshwar¹, C. Lewis¹, S. Pettit¹, N. Jones¹, K. Salaunkey¹, K. Valchanov¹, J.A. Fowles¹, A. Vuylsteke¹, D. Jenkins³: ¹Papworth/UK, ²Papworth Everard/UK, ³Cambridge/UK, ⁴Glasgow/UK

14:20 - 14:30

719 - Outcomes of temporary circulatory support through veno-arterial ECLS: single-center series of 311 patients

A. Anselmi, V.G. Ruggieri, M. Harmouche, J. Guihaire, H. Corbineau, T. Langanay, A. Leguerrier, Y. Le Tulzo, Y. Malledant, J. Verhoye, E. Flécher; Rennes/FR

14:30 - 14:40

720 - Is it safe to use CentriMag short term ventricular assist device beyond 30 days?

S. Hashmi, J. Hasan, K. Oommen, S. Shaw, S. Williams, N. Yonan, R. Venkateswaran; Manchester/UK

14:40 - 14:50

721 - CentriMag short term ventricular assist device as a bridge to decision in critical cardiogenic shock (INTERMACS 1) - The Manchester Experience

S. Hashmi, J. Hasan, K. Oommen, S. Shaw, S. Williams, N. Yonan, R. Venkateswaran; Manchester/UK

14:50 - 15:10

722 - Ex-Vivo heart perfusion

S. Steen, Lunds/SE

122

15:45 - 17:45

Advanced Heart Failure - LVADs and Transplant

Exchange 6/7

Moderation: N. Al Attar¹, A.R. Simon², A. Roscoe³, S. Schueler⁴: ¹Glasgow/UK, ²London/UK, ³Cambridge/UK, ⁴Newcastle/UK

15:45 - 16:05

723 - Current status of heart transplantation in the UK S. Lim, Birmingham/UK

16:05 - 16:25

724 - Heart transplantation - a transatlantic perspective

D. Cameron, Baltimore/US

Thursday March 26 Heart & Lung Failure

16:25 - 16:45

725 - Heart Transplantation vs VAD: The Gold Standard in 2015

A. Zuckermann, Vienna/AT

16:45 - 16:55

726 - Ventricular Arrhythmias in long term LVAD patients - life threatening situation or nothing to worry about?

M. Mydin¹, S. Kiani², N. Robinson², A. Woods², A. Donado², N. Wrightson³, T. Butt², G. MacGowan², S. Schueler³: ¹Newcastle Upon Tyne, Tyne And Wear/UK, ²Newcastle/UK, ³Newcastle Upon Tyne/UK

16:55 - 17:05

727 - LVAD-related Driveline infections: a single-centre experience

M. Aymami, M. Revest, J. Guihaire, A. Anselmi, V. Desriac, P. Rouault, A. Leguerrier, E. Flécher; Rennes/FR

17:05 - 17:15

728 - Heterotopic cardiac transplantation as a bridge to native heart recovery

S. Mohiyaddin¹, M. Acharya¹, Z. Tahir², R. Patni², M. Soni²: ¹Sheffield/ UK, ²Plymouth/UK

17:15 - 17:30

729 - Experience with TransMedics OCS A. Simon, London/UK

17:30 - 17:45

730 - Heartmate III experience I Netuka, Prague/Czech Republic

Edwards Pericardial Valves

Built on a proven trusted valve platform



CARPENTIER-EDWARD PERIMOUNT PERICARDIAL AORTIC BIOPROSTHESIS



CARPENTIER-EDWARDS PERIMOUNT MAGNA EASE PERICARDIAL AORTIC BIOPROSTHESIS

EDWARDS INTUITY Elite Valve System

Edwards

For professional use. See instructions for use for full prescribing information, including indications, contraindications, warnings, precautions, and adverse events.

Edwards Lifesciences devices placed on the European market meeting the essential requirements referred to in Article 3 of the Medical Device Directive 93/42/ECC bear the CE marking of conformity.

Edwards, Edwards Lifesciences, the stylized E logo, Carpentier-Edwards, Magna, Magna Ease, PERIMOUNT, EDWARDS INTUITY and EDWARDS INTUITY Elite are trademarks of Edwards Lifesciences Corporation.

© 2014 Edwards Lifesciences Corporation. All rights reserved. E5307/11-14/HVT

Edwards Lifesciences

Posters

Thursday March 26



Cardiothoracic Surgery In Great Britain & Ireland



Association of Cardiothoracic Anaesthetists

Posters

09:00 - 18:00

Posters

Moderation: I. Ahmed¹, M. Chaudhry², S. Nair³, W. Wooldridge⁴, K. Moyna Bill⁵, A. Lotto⁶, K. Van Doorn⁷, J.E. King⁸, M. Shackcloth⁹: ¹Brighton/UK, ²Hull/UK, ³Newcastle Upon Tyne/UK, ⁴Manchester/UK, ⁵Belfast/UK, ⁶Leicester/UK, ⁷Leeds/UK, ⁸London/UK, ⁹Liverpool/UK

09:00 - 09:00

801 - Outcome of secondary sternal plate fixation

A. Abdelbar, R. Azzam, I. Manoley, S. Datta, A. Aliar, H. Abunasra, R. Hasan; Manchester/UK

09:00 - 09:00

802 - Penetrating cardiac injury. Ten-year experience of primary cardiovascular center.

J. Konecny, M. Simek, A. Klvacek, M. Gwozdziewicz, A. Steriovsky, P. Santavy, R. Hajek, M. Troubil, P. Hubacek, V. Lonsky; Olomouc/CZ

09:00 - 09:00

803 - Ambulation of the short-term ventricular assist device patient

J. McGrady, F. Nolan; Glasgow/UK

09:00 - 09:00

804 - Early detection of success of endobronchial valve (EBV) lung volume reduction (LVR) using chest wall motion analysis

G. Elshafie¹, S. Motamedi², R. Wilson², P. Rajesh¹, R. Steyn¹, M. Kalkat¹, E. Bishay¹, B. Naidu¹: ¹Birmingham/UK, ²Cambridge/UK

09:00 - 09:00

805 - 3D printing a bony chest wall from CT-scan data as an adjunct to prosthetic reconstruction after chest wall resection K. Loganathan¹, D. West¹, I. Rahman¹, P. McElnay²: ¹Bristol/UK, ²Newcastle Upon Tyne/UK

09:00 - 09:00

806 - Retained drain tip in the pleural cavity following pleural drainage with a seldinger intercostal drain

N. Oswald¹, M. Abdelaziz², P. Rajesh², R. Steyn²: ¹Birmingh/UK, ²Birmingham/UK

09:00 - 09:00

807 - Challenges of a thoracic case manager B. Andrews, Southampton/UK

09:00 - 09:00

808 - The incidence of anxiety and depression in patients with lung malignancy presenting for thoracic surgery

B. Ansari¹, S. Iyer¹, M. Scarci², A. Klein¹: ¹Cambridge/UK, ²Papworth Everard/UK

09:00 - 09:00

809 - Quality of life and functional status following cardiac surgery

M. Diab, G. Soppa, N. McGale, S. Hirani, S. Newman, M. Jahangiri; London/UK

09:00 - 09:00

810 - Can social media benefit your clinical practice? J. Broughton, E. Akowuah; Middlesbrough/UK

09:00 - 09:00

811 - Is there a role for routine rigid bronchoscopy in surgical treatment of lung cancer?

V. Tentzeris, P. Tcherveniakov, C. Bogdan, N. Chaudhuri, R. Milton, A. Brunelli, K. Papagiannopoulos, E. Kefaloyannis; Leeds/UK

09:00 - 09:00

812 - Reducing repair and replacement costs in a thoracic tertiary centre: closing the audit loop on flexible fibrescope breakage

M. John, S. Badiger, P. Kenny, I. Ahmad; London/UK

09:00 - 09:00

813 - Post CABG ascending aorta pseudoaneurysm repaired with endovascular stenting: a case report

A. Oliemy¹, N. Walker², S. Chandramohan², G. Treharne², N. Al-Attar²: ¹Tanta/EG, ²Glasgow/UK

09:00 - 09:00

814 - Awake TAVI in high risk patients - case series

R. Pandrangi, F. Lam, M. Gunning, A. Pherwani, R. Jeeji; Stoke-Ontrent/UK

09:00 - 09:00

815 - Pain control following lobectomy for cancer: Does the approach matter?

A. Barua, S. Qadri, K. Kotidis, V. Hong, M. Loubani; Hull/UK

09:00 - 09:00

816 - Annular preservation technique for mitral valve replacement in severely calcified mitral valve annulus: ¹⁰-years experience

A. Ashoub, K. Salhiyyah, D. Patrick, S. Miskolczi, G. Tsang, S. Ohri, C. Barlow, T. Velissaris, S. Livesey; Southampton/UK

09:00 - 09:00

817 - Peri-op surgical checklist in cardiac surgery - an Edinburgh experience

D. Wu¹, J. Howlett¹, D. Sorenson¹, R. Qureshi², S. Prasad¹: ¹Edinburgh/UK, ²Solihull/UK

09:00 - 09:00

818 - Clinical outcomes and technical considerations of surgery for carcinoid heart disease

J. Barr, A. Kourliouros, S. Chaubey, R. Deshpande, M. Baghai, O. Wendler; London/UK

09:00 - 09:00

819 - Is VATS pleural biopsy as safe as we think?

A. Vozza¹, S. Stamenkovic²: ¹Newcastle/UK, ²Newcastle-Upon-tyne/UK

Thursday March 26 **Posters**

09:00 - 09:00

820 - Ascending aortic & aortic valve replacement in a patient with erythropoietic porphyria

D.K. Meessala¹, R. Jeeji², L. Balacumaraswami², L. Srinivasan²: ¹Birmingham/UK, ²Stoke-On-trent/UK

09:00 - 09:00

821 - Unusual complication with unusual treatment – pyoderma gangrenosum following chest drain insertion

A. Sudlow¹, J. Kadlec¹, K. Lee Jeong¹, U. Abah², W. Bartosik¹: ¹Norwich/UK, ²Cambridge/UK

09:00 - 09:00

822 - Does preoperative anaemia affect the outcome of TAVI patients?

E. Mohamed-Ahmed, L. Salimin, D. Muller, S. Asopa, M. Dalrymple-Hay, C. Lloyd; Plymouth/UK

09:00 - 09:00

823 - Pericardectomy for constrictive pericarditis - a 15 years single centre experience

E. Mohamed-Ahmed, S. Bazerbashi, N. Mowad, J. Unsworth-White, J. Kuo; Plymouth/UK

09:00 - 09:00

824 - Group and save only for lung resections? Feasibility, implications and national survey of current practice

J. Kadlec¹, K. Mahendran², A. Longe¹, M. Scarci³: ¹Norwich/UK, ²Cambridge/UK, ³Papworth Everard/UK

09:00 - 09:00

825 - Assessing quality of life in lung cancer patients presurgery: can we do better? C. Bruce, Edinburgh/UK

09:00 - 09:00

826 - A survey of current haemodynamic management in the cardiac intensive care unit and proposed study protocol R. Thomson, N. Al Subaie, N. Fletcher; London/UK

09:00 - 09:00

827 - Does type of prosthesis have an impact on recurrent infection and survival in active infective endocarditis of the aortic valve: ¹⁵ year single centre experience

E. Mohamed-Ahmed, S. Asopa, M. Soni, N. Moawad, J. Bilak, N. Mahmood, J. Unsworth-White, J. Kuo; Plymouth/UK

09:00 - 09:00

828 - Malignant Pleural Effusions: "One size does not fit all" A. Patel, S. Fyyaz, R. Steyn, P. Rajesh, M. Kalkat, E. Bishay, B. Naidu; Birmingham/UK

09:00 - 09:00

829 - National 10-year experience with management of Total Anomalous Pulmonary Venous Drainage in Ireland

T. Kelly¹, F. De Rita², Y. Sritharen², J. McGuinness², J.M. Redmond², L. Nolke²: ¹Limerick/IE, ²Dublin/IE

09:00 - 09:00

830 - Outcomes of CT-guided micro-coil localization of small and impalpable peripheral lung lesions before VATS resection in a single centre pilot study

E. Teh, J. Hughes, R. Duerden, T. Batchelor, G. Casali, R. Krishnadas, D. West; Bristol/UK

09:00 - 09:00

831 - Does the number of drains have an effect on outcome post isolated Aortic Valve Replacement: a comparative study in the early post-operative period

N. Moawad, S. Asopa, A. Marchbank; Plymouth/UK

09:00 - 09:00

832 - Early versus late paravertebral block for analgesia in Video Assisted Thoracoscopic (VATS) Lung resection (ErLaPara Study)

K. Kamalanathan, M. Molyneaux, N. Rasburn; Bristol/UK

09:00 - 09:00

833 - Frailty and its impact in cardiac surgery E. Groundwater, I. Quasim; Glasgow/UK

09:00 - 09:00

834 - A case series review of anaesthetic techniques used for endobronchial valve (EBV) insertion

V. Dhokia, J. Bence; Leicester/UK

09:00 - 09:00

835 - The BIMA Score

A. Kourliouros¹, U. Benedetto², A. Jothidasan¹, Z. Choudhry¹, M. Amrani², S. Raja²: ¹Harefield/UK, ²London/UK

09:00 - 09:00

836 - National survey on anaesthesia for electrophysiology related procedures in cardiac catheter laboratory

A. Ranjan¹, S. Mattison², I. McGovern², C. Walker³, L. Kuppurao², J. Mitchell³: ¹Sheffield/UK, ²Harefield/UK, ³Harefiled/UK

09:00 - 09:00

837 - Prognostic factors for early morbidity and mortality in patients undergoing lung resection

L. Okiror¹, A. Kerr¹, A. Bille², P. Agostini¹, E. Bishay¹, R. Steyn¹, P. Rajesh¹, M. Kalkat¹, B. Naidu¹: ¹Birmingham/UK, ²New York/US

09:00 - 09:00

838 - Cerebrovascular outcomes in patients with carotid artery disease undergoing Coronary Artery Bypass Graft without Carotid Endarterectomy: Is there an increased incidence of post-operative stroke?

S. Datta, F. Javed, R. Hasan; Manchester/UK

09:00 - 09:00

839 - Right Ventricular tear following Vacuum Assisted Closure therapy for post-operative mediastinitis: lessons learnt and strategies developed to reduce the incidence of such a life threatening complication

S. Datta, D. Keenan, R. Hasan; Manchester/UK

09:00 - 09:00

840 - The impact of concomitant tricuspid valve surgery on mitral surgery: ¹2 years experience from a single centre I. Rahman, Z. Tahir, J. Unsworth-White; Plymouth/UK

09:00 - 09:00

841 - Careful preoperative planning and strict perioperative monitoring and blood pressure manipulation reduce the risk of spinal cord injury after hybrid aortic arch and descending aorta repair

M. lafrancesco, A. Ranasinghe, V. Dronavalli, O. Nawaytou, I. Nenekidis, S. Das De, M. Claridge, D. Adam, J. Mascaro; Birmingham/ UK

09:00 - 09:00

842 - Comparison of single-stage open versus hybrid repair of aortic arch and descending aorta disease

M. lafrancesco, A. Ranasinghe, O. Nawaytou, I. Nenekidis, S. Das De, J. Mascaro; Birmingham/UK

09:00 - 09:00

843 - Risk stratification in arch surgery: when high risk is too high? Implications for open or endovascular repair from a 15-years survey on over 350 patients

M. lafrancesco, A. Ranasinghe, V. Dronavalli, D. Adam, M. Claridge, I. McCafferty, P. Riley, D. Pagano, J. Mascaro; Birmingham/UK

09:00 - 09:00

844 - Aortic root replacement for endocarditis: short and long-term results

M. lafrancesco, A. Ranasinghe, O. Nawaytou, I. Nenekidis, S. Das De, J. Mascaro; Birmingham/UK

09:00 - 09:00

845 - Surgeon-modified fenestrated endografts for acute symptomatic thoraco-abdominal aortic aneurysms

M. lafrancesco, M. Vezzosi, A. Ranasinghe, J. Mascaro, M. Claridge, D. Adam; Birmingham/UK

09:00 - 09:00

846 - Clinical results of emergency cardiothoracic surgery in patients with chest trauma

M. lafrancesco, D. Quinn, E. Senanayake, M. Midwinter, S. Rooney, T. Graham; Birmingham/UK

09:00 - 09:00

847 - Surgical management of aberrant Right Coronary Artery

H. Khan, S. Chaubey, R.D. Ranjit Deshpande, J. Desai, O. Wendler; London/UK

09:00 - 09:00

848 - Total arterial revascularisation : a suitable treatment option in elderly patients lacking vein grafts H. Khan, S. Chaubey, O. Wendler; London/UK

09:00 - 09:00

849 - Retrospective audit of leg wounds following LSV harvest using the bridging technique

T. Tiyenga, J. Dunning; Middlesbrough/UK

09:00 - 09:00

850 - Surgery corrects asynchrony of ribcage secondary to extra-thoracic tumor but leads to expiratory dysfunction during exercise

G. Elshafie¹, A. Aliverti², L. Pippa², P. Kumar¹, M. Kalkat¹, B. Naidu¹: ¹Birmingham/UK, ²Milan/IT

09:00 - 09:00

851 - Acute Aortic Dissections initially incorrectly managed as Acute coronary syndromes prior to surgery - 5 yr review S. Podila, M. Sherif, U. Oppel; Cardiff/UK

09:00 - 09:00

852 - Pleural fluid cytology adds diagnostic accuracy to surgical pleural biopsy: An observational study assessing the 2010 British Thoracic Society (BTS) guidelines

D. Lim¹, P. McElnay², N. Bhatt¹, D. West¹: ¹Bristol/UK, ²Newcastle Upon Tyne/UK

09:00 - 09:00

853 - Long-term survival after AVR among high-risk elderly patients

M. Taghavi Azar Sharabiani, N. Patel, F. Fiorentino, G. Angelini; London/UK

09:00 - 09:00

854 - Innovative solutions: use of a canister free, single use negative pressure device for incision management reduces surgical site infection and length of stay in high risk cardiothoracic patients. Early findings at a UK Cardiac Centre. Written with support from Smith and Nephew T. Dickinson¹, D. Rodden²: ¹Stockport/UK, ²London/UK

09:00 - 09:00

855 - 24-hour impedance pH monitoring detects significant treatable reflux in symptomatic patients with 'normal' standard 24-hour pH monitoring

A. Williams, K. Noble, B. Naidu, R. Steyn, E. Bishay, M. Kalkat, P. Rajesh; Birmingham/UK

09:00 - 09:00

856 - Long-term survival after Off-Pump Coronary Artery Bypass graft surgery

N. Patel, F. Fiorentino, M. Sharabiani, G. Angelini; London/UK

Thursday March 26 **Posters**

857 - Is there risk aversion following cardiac surgical death? Not according to EuroSCORE

R. Williams, M. Shaw, D. Walker, J. McShane; Liverpool/UK

09:00 - 09:00

858 - Involving patients in the development of a bespoke lung surgery handbook improves patient experience

S. Fyyaz, A. Kerr, M. Bellamy, E. Bishay, M. Kalkat, P. Rajesh, R. Steyn, B. Naidu; Birmingham/UK

09:00 - 09:00

859 - Re-operative Aortic Root Replacement for Peri-annular Abscess due to prosthetic valve endocarditis

S. Sadeque, A. Modi, S. Miskolczi, M. Kaarne, C. Barlow, S. Ohri, S. Livesey, G. Tsang; Southampton/UK

09:00 - 09:00

860 - Controlled Randomised Trial into Fat Filtration in cardiac surgery with cardiopulmonary bypass

A. Ajzan, C. Weston, P. Kumar; Swansea/UK

09:00 - 09:00

861 - Surgical revascularization for Ischaemic Ventricular Arrhythmia: Early and long term outcome

A. Habib¹, A. Alibhai¹, M. Jarvis², M. Chaudhry², M. Loubani²: ¹Cottingham/UK, ²Hull/UK

09:00 - 09:00

862 - Development of a Single-Center program of long-term Ventricular Assist Devices: Early and follow-up results

E. Flécher, A. Anselmi, B. Lelong, C. Chabanne, V. Desriac, P. Rouault, A. Ingels, J. Verhoye, A. Leguerrier; Rennes/FR

09:00 - 09:00

863 - Learning an emergency cardiothoracic procedure through YouTube

S. Jayakumar¹, J. George²: ¹London/UK, ²Swansea/UK

09:00 - 09:00

864 - Survivors of ARDS post chest injury rarely return to their pre-injury level of physical work K. McManus, Belfast/UK

09:00 - 09:00

865 - Midterm follow-up of Haemodynamic Performance of the St. Jude Medical Trifecta Aortic Bioprosthesis

J. Chacko, A. Sepehripour, R. Uppal, K. Wong, K. Lall; London/UK

09:00 - 09:00

866 - Mitral Valve Annuloplasty Devices - does size really matter?

J. Chacko, A. Sepehripour, P. Punjabi; London/UK

09:00 - 09:00

867 - Incidental pN2 lung cancer affects the survival after lung cancer surgery

R. Rajnish¹, J. Massey², M. Bittar¹, A. Walker¹, A. Tang¹, A. Duncan¹, R. Millner¹, J. Zacahrias¹, M. Purohit¹: ¹Blackpool/UK, ²Coventry/UK

09:00 - 09:00

868 - Audit of the waiting time of patients underwent lung resection for malignancy in the last year in Northern Ireland. C. Konstantinou, P. Mhandu; Belfast/UK

09:00 - 09:00

869 - Does Obstructive Sleep Apnoea affect morbidity and mortality in patients following open heart surgery? S.I. Rizvi, D. Bleetman, F. Ciulli; Bristol/UK

09:00 - 09:00

870 - Role of surgical biopsies in the modern management of interstitial lung disease

A. Raza, M. Jones, L. Richeldi, A. Alzetani; Southampton/UK

09:00 - 09:00

871 - Modification of the Multidisciplinary Team's Management of Transcatheter Aortic Valve Programme From 2008 – 2014. A Single Centre Experience

T. Riches, S. Melhuish, C. Lloyd, S. Asopa; Plymouth/UK

09:00 - 09:00

872 - Low-flow low-gradient aortic stenosis: Surgical outcomes and mid term results

A. Lopez-Marco¹, A. Youhana², S. Ashraf², A. Zaidi², F. Bhatti², P. Kumar²: ¹Cardiff/UK, ²Swansea/UK

09:00 - 09:00

873 - CT guided wire localisation of suspicious pulmonary lesions; a review of 10 patients

A. Daly¹, S. Kilgarrif¹, D. Eaton², J. Murray¹, L. Lawler¹, K. Redmond¹: ¹Dublin/IE, ²Birmingham/UK

09:00 - 09:00

874 - 170 consecutive mini-AVRs from a single centre: should it be routine?

U. Aslam, J. George, P. Kumar; Swansea/UK

09:00 - 09:00

875 - Barriers to mobilising patients post thoracic surgery G. Sheill, K. Devenney, M. Spain; Dublin/IE

09:00 - 09:00

876 - Medium term outcome of patients undergoing concomitant tricuspid annuloplasty for either prophylactic or therapeutic indications

A. Lopez-Marco, U. Von Oppell, R. Tymko, D. Mehta, I. Deglurkar; Cardiff/UK

09:00 - 09:00

877 - Histological effect of a novel thermal ablative device on mesothelioma: possible role as an adjunct to surgery A. Coonar, D. Rassl; Cambridge/UK

09:00 - 09:00

878 - The use of endobronchial valves in COPD patients, an alternative option to LVRS?

A. Paik¹, A. Sharkey², I. Oey¹, D. Waller¹: ¹Leicester/UK, ²Sheffield/UK

09:00 - 09:00

879 - On-call referrals to a regional thoracic centre – implications for training and service provision

H. Boyd Carson, K. Ang, E. Addae-Boateng, J. Thorpe, A. Majewski, J. Duffy; Nottingham/UK

09:00 - 09:00

880 - Impact of Enhanced Recovery Programme on patients undergoing lung cancer surgery

A. Pinho-Gomes, N. Rahman, E. Black, D. Stavroulias, E. Belcher; Oxford/UK

09:00 - 09:00

881 - High Risk Coronary Surgery: Should it be performed by a subspecialist

P. Govewalla, A. Cale, M. Chaudhry, M. Cowen, M. Jarvis, M. Loubani, P. Whitlock; Hull/UK

09:00 - 09:00

882 - The setting up of a specialist endobronchial lung volume reduction service does not reduce rate of conventional lung volume reduction surgery S. Mohamed, B. Naidu, P. Rajesh; Birmingham/UK

09:00 - 09:00

883 - Is there a mortality and morbidity cost to total aortic arch replacement in acute type A dissection? A systematic review S.S. Poon, T. Theologou, M. Field, D. Harrington, M. Kuduvalli, A. Oo; Liverpool/UK

09:00 - 09:00

884 - VATS major intraoperative complications leading to conversion to an open procedure: a single centre experience A. Pannu, A. Sandri, K. Papagiannopoulos, R. Milton, E.

Kefaloyannis, N. Chaudhuri, V. Tentzeris, A. Brunelli; Leeds/UK

09:00 - 09:00

885 - Prothrombin complex concentrates administration is associated with adverse outcomes after cardiac surgery

G. Mariscalco¹, G. Cappabianca², F. Biancari³, M. Cottini², F. Papesso², S. Banescu², G. Covaia², C. Beghi²: ¹Leicester/UK, ²Varese/IT, ³Oulu/FI

09:00 - 09:00

886 - Changing trends in the Management Paediatric Empyema: a retrospective analysis of a nine-year experience of a National Referral Centre

J. Fitzpatrick, J.M. Redmond, L. Nolke, J. McGuinness; Dublin/IE

09:00 - 09:00

887 - Does retrograde autologous priming of the cardiopulmonary bypass circuit have an impact on haematocrit and blood transfusion In uncomplicated coronary artery bypass graft surgery? A retrospective analysis

R. Richards, A. Khan, H. Zeinah, A. Walker; Blackpool/UK

09:00 - 09:00

888 - Is there any indication for repeating coronary angiograms in patients with three vessels disease on the surgical waiting list?

A. Lopez-Marco¹, A. Hailan², G. Jenkins², A. Youhana²: ¹Cardiff/UK, ²Swansea/UK

09:00 - 09:00

889 - Prognostic significance of Circumferential Resection Margin involvement after Ivor-Lewis Gastro-esophagectomy; is it time to act?

S. Bello¹, A. John¹, E. Mohamed-Ahmed¹, N. Moawad¹, N. Dorey², J. Rahamim¹: ¹Plymouth/UK, ²Torbay/UK

09:00 - 09:00

890 - Dedicated thoracic surgical high dependency unit is essential and cost effective for a tertiary thoracic unit

M. Jadoon¹, A. Nakas², D. Waller², R. Vaga², F. Chowdhry², S. Rathinam²: ¹Nottingham/UK, ²Leicester/UK

09:00 - 09:00

891 - Multidisciplinary approach for management retrosternal thyroid

M. Jadoon¹, P. Conboy², J. Uddin², A. Tewary², C. Harvey³, S. Rathinam²: ¹Nottingham/UK, ²Leicester/UK, ³Northampton/UK

09:00 - 09:00

892 - The combined impact of surgical team education and chlorhexidine 2% alcohol on the reduction of surgical site infection following cardiac surgery

K. O' Sullivan, A. Higgins, M. Lynch, A. Murphy, J. McCarthy, E. Ryan, M. Hannan, J. Hurley; Dublin/IE

09:00 - 09:00

893 - Care, compassion and competence in critical care: A qualitative exploration of nurses' experience of family witnessed resuscitation

J. Monks, M. Flynn; Liverpool/UK

09:00 - 09:00

894 - Health demographics of ischaemic heart disease and lung cancer in an area will negatively affect recruitment into cardiothoracic surgery

N. Burnside, J. McGuigan; Belfast/UK

09:00 - 09:00

895 - Lung cancer waiting times: a 20 year follow-up U. Abah, K. Mahendran, F. Granato, F. Wells, A. Coonar; Cambridge/ UK

Thursday March 26

Posters

896 - Early experience with TAVI following previous mitral valve surgery

S. Jones, J. Kendall, T. Ridgway, J. Mills, R. Stables, A. Oo, M. Kuduvalli; Liverpool/UK

09:00 - 09:00

897 - Mortality Following Cardiac Surgery: Should it all be counted in the Surgeon Specific outcomes?

S. Qadri, S. Balasubramanian, M. Chaudhry, A. Cale, M. Cowen, M. Jarvis, P. Whitlock, M. Loubani; Hull/UK

09:00 - 09:00

898 - A novel training model for VATS lobectomy: An initial report

P. Tcherveniakov, C. Bogdan, N. Chaudhuri; Leeds/UK

09:00 - 09:00

899 - Rescue cardiopulmonary bypass in complicated transcatheter valve implant. Dum vita est, spes est (While there is life, there is hope)

F. Pirone, K. Wilson, C. Evans, J. Hancock, S. Redwood, C. Young, V. Bapat; London/UK

09:00 - 09:00

900 - Portable thoracic ultrasound should be standard of care for localisation of pleural collections in the operating room C. Bogdan, P. Tcherveniakov, V. Tentzeris, K. Papagiannopoulos, N. Chaudhuri; Leeds/UK

09:00 - 09:00

901 - Palliative management of malignant pleural effusions due to mesothelioma using PleuRx® drains

R. Attia, F. Akter, L. Lang-Lazdunski; London/UK

09:00 - 09:00

902 - A randomised study comparing leg wound complications following open vein harvesting from different harvesting sites in patients with peripheral vascular disease B. Krishnamoorthy, W. Critchley, B. Isalska, C. Gee, J. Barnard, R. Venkateswaran, J. Fildes, N. Yonan, P. Waterworth; Manchester/UK

09:00 - 09:00

903 - The role of CT based surveillance following resection of early stage lung cancer: detection of treatable disease

J. Mitchell, E. Black, F. Gleeson, A. Moore, N. Rahman, D. Stavroulias, E. Belcher; Oxford/UK

09:00 - 09:00

904 - Can low Vitamin D levels be associated with lung cancer - a multi centre study proposal

S. Mohiyaddin¹, M. Soni², R. Patni², Z. Tahir², T. Za², S. Bodnarescu²: ¹Sheffield/UK, ²Plymouth/UK

09:00 - 09:00

905 - Re entry complications in adults undergoing redo cardiac surgery: role of pre op imaging

J. Whiteley¹, G. Berg², G. Beattie²: ¹Liverpool/UK, ²Glasgow/UK

09:00 - 09:00

906 - Anaesthetist specific mortality and morbidity following OPCAB

Thursday March 26

Posters

S. Jones, D. Moffat, M. Shaw, S. Agarwal; Liverpool/UK

09:00 - 09:00

907 - Implantable left ventricular assist devices: a single center six years experience

M. Para, L. Bocquillon, C. Delmas, M. Berry, E. Dieye, J. Roncalli, M. Galinier, B. Marcheix, Y. Glock, C. Dambrin; Toulouse/FR

09:00 - 09:00

908 - Pleurectomy and Decortication for Malignant Mesothelioma can be performed safely with low mortality and morbidity: A single centre experience

S. Qadri, M. Chaudhry, A. Cale, M. Cowen, M. Loubani; Hull/UK



SCTS ACTA Annual Dinner Thursday 26th March 2015

The Monastery Manchester

Tickets £60.00. Price includes welcome drinks, 3 course meal with wine and entertainment.

Available to buy online or at the annual dinner ticket desk in the Upper Exchange foyer.

Coaches will leave 7pm from outside Manchester Central.

If you have pre-booked online please collect your dinner ticket at the annual dinner desk in the Upper Exchange Foyer.

Sponsored by





Thursday March 26



Society for Cardiothoracic Surgery In Great Britain & Ireland



Association of Cardiothoracic Anaesthetists

Thursday March 26 **Movies**

Movies

Exchange Mezzanine

Moderation: J. Unsworth-White¹, N. Roberts², S. Woolley³, R. Sayeed⁴: ¹Plymouth/UK, ²London/UK, ³Liverpool/UK, ⁴Oxford/UK

09:00 - 09:00

910 - A solution to a relative contraindication to a 'David V' valve sparing root replacement in an aneurysmal root - ultrathinning of the aortic wall in the right coronary sinus

D. Robb¹, C. Komlo², P. Vallabhajosyula², N. Desai², W. Szeto², J. Bavaria²: ¹Philadelphia, PA/US, ²Philadelphia/US

09:00 - 09:00

911 - Challenges of balloon valvuloplasty and valve-invalve TAVI within a prosthetic aortic biological valved conduit S. Rehman, L. Gobolos, N. Curzen, A. Calver, S. Ohri, G. Tsang; Southampton/UK

09:00 - 09:00

912 - The technique of using Methylene Blue to avoid twisting of the Radial Artery during Composite Grafting in OPCAB

S. Naik, V. Aronica, J. Lu, M. Saleem; Nottingham/UK

09:00 - 09:00

913 - Myocardial bridge. What's the best surgical approach? D. Bleetman¹, J. Strange¹, N. Nikolaidis²: ¹Bristol/UK, ²Southampton/ UK

09:00 - 09:00

914 - A Minimal access (ThruPort) approach to repair the mitral valve after a right pneumonectomy

D. Rose, J. Zacharias; Blackpool/UK

09:00 - 09:00

915 - Cryptic recurrent mitral excrescences D. Rose, J. Zacharias; Blackpool/UK

09:00 - 09:00

916 - Minimally invasive endoscopic approach for redo tricuspid valve repair

D. Buioni, D. Maselli, L. Bellieni, S. Nardella, C. Dominici, G. Santise; Catanzaro/IT

09:00 - 09:00

917 - How to secure the airway in bronchopleural fistula M. Molyneaux, K. Kalamanathan, R. Leslie; Bristol/UK

09:00 - 09:00

918 - Internal Multi-Level Intercostal Blocks (IMLIBs)

D. Quinn¹, M. Molyneaux²: ¹Birmingham/UK, ²Bristol/UK

09:00 - 09:00

919 - Lung resections with a curved Radial Reload stapler M. El Saegh, A. Petsa, J. Dunning; Middlesbrough/UK

09:00 - 09:00

920 - VATS lobectomy for a bronchiectatic lobe M. El Saegh, J. Dunning; Middlesbrough/UK

09:00 - 09:00

921 - Robotically assisted pulmonary lobectomy: first UK experience with the DaVinci system

R. Slight¹, M. Bernstein¹, S. Stamenkovic², S. Clark¹, J. Forty¹: ¹Newcastle Upon Tyne/UK, ²Newcastle-Upon-tyne/UK

09:00 - 09:00

922 - VATS plication of the diaphragm

M. El Saegh, J. Dunning; Middlesbrough/UK

Do you find accessing the Pulmonary Artery challenging?

Satellite Meetings

Thursday March 26



Society for Cardiothoracic Surgery In Great Britain & Ireland



Association of Cardiothoracic Anaesthetists

SCTS/ACTA Joint Annual Meeting & Cardiothoracic Forum

Ethicon has a solution designed for you, visit us at Stand 50 for the key.



Thursday March 26 **Satellite Meetings**

413		
10:30 - 17:00 ACSA ABM	Exchange 4	
352		
12:00 - 14:00 Medical Student Lunch - CT Surgery - Is it for you?	Exchange 8	
411	Exchange o	
12:30 - 13:30 Nurse Competency Meeting	Exchange 9	
355		
12:30 - 15:45 Congenital CRG Working Group	Exchange 10	
416		
14:00 - 15:00 Student Engagement Planning Group	Exchange 8	
401		
14:30 - 16:30 NCHDA Stakeholders Meeting	Exchange 9	
420		
16:30-18:00 WSCTS 2015 Organising Committee Meeting Exchange 8		

Thursday March 26 Satellite Meetings

363

07:15 - 09:00 Scott Prenn Breakfast Symposium Exchange 11 354 08:30 - 10:30 **Thoracic CRG Working Group** Exchange 8 412 09:00 - 10:00 **Ionescu Meeting** Exchange 4 399 09:00 - 17:00 Society & College of Perfusion **Scientists Meeting** Exchange 5 379 09:30 - 10:30 **Cardiothoracic Trainees Research Collaborative** Exchange 11 419

10:30 - 12:30 NCHDA (NICOR) Steering Committee Exchange 10 421

10:30 - 12:30 Scott Prenn – BUPA Nursing Scheme

Charter 4 – David Geldard Room

402

10:30 - 12:30 Thoracic Data Committee

Exchange 9

Thursday March 26 Medical Student Meeting

12:00 - 14:00

Medical Student Lunch - Cardiothoracic Surgery - Is it for you?

Exchange 8

Moderation: J. Ferguson¹, A. Coonar², J. Lodhia³, J. Unsworth-White⁴: ¹Middlesbrough/UK, ²Cambridge/UK, ³Hull/UK, ⁴Plymouth/UK

12:00 - 12:10

961 - A Career in Cardiac Surgery C. Rajakaruna, Bristol/UK

12:10 - 12:20

962 - A Career in Thoracic Surgery A. Coonar, Cambridge/UK

12:20 - 12:30

963 - Winning hearts and minds: operative anatomy and surgical skills workshops attract early-year medical students to a career in cardiothoracic surgery

J. George¹, T. Combellack², A. Lopez-Marco², U. Aslam¹, Y. Ahmed¹, P. Nanjaiah², A. Youhana¹, P. Kumar¹: ¹Swansea/UK, ²Cardiff/UK

12:30 - 12:40

964 - The impact of junior surgical jobs in cardiothoracic surgery on career choices N. Burnside, J. McGuigan; Belfast/UK

12:40 - 12:50

965 - Medical school teaching of cardiothoracic surgery N. Burnside, J. McGuigan; Belfast/UK

12:50 - 13:05

966 - Medical Student Career Day A. Bridgeman, Bristol/UK

13:05 - 13:20

967 - The Shape of Training J. Unsworth-White, Plymouth/UK

13:20 - 13:40

968 - Electives for Medical Students J. Ferguson, Middlesbrough/UK

Plenary Sessions

Friday March 27



Cardiothoracic Surgery In Great Britain & Ireland



Association of Cardiothoracic Anaesthetists

Friday March 27 Plenary Session

200

09:00 - 11:00

Teamworking & Efficiency

Auditorium Moderation: J. Van Besouw¹, N. Gavin², A. Graham³, G. Berg⁴: ¹London/UK, ²Blackpool/UK, ³Belfast/UK, ⁴Glasgow/UK

09:00 - 09:10

241 - Enhanced recovery in Cardiac surgery G. Hardman¹, W. Simpson², A. Bose², A. Walker², H. Saunders²: ¹Hull/ UK. ²Blackpool/UK

09:10 - 09:25

242 - Same day admission for cardiac surgery: Safety and outcomes?

B. Williams, J. Zacharias, B. McAlea, P. Saravanan; Blackpool/UK

09:25 - 09:35

243 - Predictors of failure in Fast-Track cardiac surgery P. Youssefi, D. Timbrell, O. Valencia, P. Gregory, C. Vlachou, M. Jahangiri, M. Edsell; London/UK

09:35 - 09:50

244 - The contribution of the anaesthetist to risk-adjusted mortality and length-of-stay after cardiac surgery A. Klein, O. Papachristofi; Cambridge/UK

09:50 - 10:00

245 - Clinical and resource implications of cancelled operations in cardiac surgery O. Rashwan, C. Von Oppell, I. Deglurkar; Cardiff/UK

10:00 - 10:10

246 - Distractions in cardiac surgery - do interruptions matter?

L.P. Ong¹, S. Chan¹, N. Collins¹, S. Kuravelli¹, S. Clark²: ¹Newcastle/UK, ²Newcastle Upon Tyne/UK

10:10 - 10:30

247 - Teamworking & human factors: an army perspective S. Mercer, Liverpool/UK

10:30 - 10:50

248 - Teamworking and efficiency in cardiac surgery D. Whitaker, Manchester/UK

Friday March 27 Plenary Session

206

11:45 - 13:30

Outcomes in Cardiac Surgery Including Innovation in an Era of Clinican Specific Data

Auditorium

Moderation: T. Graham¹, B. Bridgewater², S. Nashef³: ¹Birmingham/ UK, ²Manchester/UK, ³Papworth/UK

11:45 - 12:05

249 - Innovation in an era of Clinician Specific Data - Tudor Edwards Lecture

J. Pepper, London/UK

12:05 - 12:15

250 - Recruitment to UK Cardiothoracic Surgery in the era of public outcome reporting S. Westaby¹, K. Baig², R. De Silva³, J. Unsworth-White⁴, J. Pepper²:

S. Westaby', K. Baig², R. De Silva³, J. Unsworth-Whiteª, J. Pepper²: 'Oxford/UK, ²London/UK, ³Cambridge/UK, ªPlymouth/UK

12:15 - 12:25

251 - Patients survey of their awareness and use of information published on the SCTS website on surgeon's and unit specific mortality results M. Sherif, G. Chetty; Cardiff/UK

12:25 - 12:35

252 - Disparity in left ventricular function classification: consequences for risk stratification R. White¹, M. Hasan²: ¹Middlesbrough/UK, ²London/UK

12:35 - 12:45

253 - A review of a validation process for cardiac surgical data returns to the SCTS

M. Anderson, N. Cartwright, N. Kirk, O. Folukoya, G. Cooper; Sheffield/UK

12:45 - 12:55

254 - Generic tools for risk stratification in cardiac surgery B. Kirmani, C. Quarterman, M. Shaw, S. Jones, R. Williams, S. Agarwal; Liverpool/UK

12:55 - 13:05

255 - Results from National Survey of Surgeon Specific Mortality

O. Jarral¹, K. Baig¹, T. Athanasiou¹, S. Westaby²: ¹London/UK, ²Oxford/UK

13:05 - 13:25

256 - Cardiac Surgery Activity B. Bridgewater, Manchester/UK

Friday March 27 Plenary Session

14:15 - 16:00

Graham Venn Seminar

London Bridge Hospital HEALTHCARE EXCELLENCE

Training and Service Provision: Managing the Gap

Auditorium

Moderation: N. O'Keeffe¹, P. Nightingale², S. Nashef³, C. Young⁴: ¹Manchester/UK, ²/UK, ³Papworth/UK, ⁴London/UK

14:15 - 14:20

257 - Opening remarks - Graham Venn C. Young, London/UK

14:20 - 14:35

258 - The Graham Venn Lecture: Service versus Training - A Surgical perspective S. Barnard, Newcastle/UK

14:35 - 14:50

259 - The shape of training - Anaesthetic perspective J. Van Besouw, London/UK

14:50 - 15:05

260 - Adult Critical Care: Does one size fit all? J. Eddleston, Manchester/UK

15:05 - 15:20

261 - Advanced Critical Care Practitioners S. Gardner, Middlesbrough/UK

15:20 - 15:35 262 - The role of the CRGs

D. Keenan, Manchester/UK

15:35 - 15:45

263 - Case definitions - the final answer C. Burdett, J. Dunning; Middlesbrough/UK

Adult Cardiac Surgery

Friday March 27





Association of Cardiothoracic Anaesthetists

Friday March 27 Adult Cardiac Surgery

201

09:00 - 11:00

Coronary Artery Surgery

Charter 2

Moderation: M. Lemma¹, A. Chukwuemeka², L. Balacumaraswami³: ¹Milan/IT, ²London/UK, ³Stoke-On-trent/UK

09:00 - 09:10

346 - Have the ESC/EACTS guidelines on myocardial revascularisation changed the management of patients undergoing urgent PCI for non-ST elevation acute coronary syndrome?

D. Balmforth, M. Yates, R. Uppal, M. Jahangiri; London/UK

09:10 - 09:20

347 - What is the ideal arterial revascularisation strategy for three-vessel coronary artery disease?

A. Kourliouros¹, U. Benedetto², F. De Robertis¹, T. Bahrami², J. Gaer¹, M. Amrani², S. Raja²: ¹Harefield/UK, ²London/UK

09:20 - 09:30

348 - Ultrasound mapping of long saphenous vein to improve patient outcomes in coronary artery surgery R. White, M. Van-Loo; Middlesbrough/UK

09:30 - 09:40

349 - Endoscopic vein harvest in elderly patients (more than 70 years of age) does not reduce postoperative stay: propensity-matched comparison with open vein harvest V. Srivastava, M. Purohit, S. Power, L. Howell, A. Bose, M. Bittar, J. Zacharias; Blackpool/UK

09:40 - 09:50

350 - Insights into flow hemodynamics in externally stented saphenous vein grafts and its relation to the development of intimal hyperplasia

T. Meirson¹, E. Orion¹, I. Avrahami², C. Di Mario³, C. Webb³, K. Channon⁴, N. Patel⁴, D. Taggart⁴: ¹Tel Aviv/IL, ²Ariel/IL, ³London/UK, ⁴Oxford/UK

09:50 - 10:00

351 - A randomized trial of external stenting for saphenous vein grafts in coronary artery vypass grafting: The Venous External Support Trial (VEST)

E. Orion¹, Y. Ben Gal¹, B. Lees², N. Patel³, C. Webb², S. Rehman³, A. Desouza², R. Yadav², F. De Robertis², M. Dalby², A. Banning³, K. Channon³, C. Di Mario², D. Taggart³: ¹Tel Aviv/IL, ²London/UK, ³Oxford/UK

10:00 - 10:10

352 - MicroRNAS as potentianl biomarkers of myocardial ischaemia in coronary surgery

H. Hosamuddin¹, A. Abas Laftha¹, F. Fiorentino¹, B. Reeves², N. Patel¹, A. Mumford², G. Angelini¹, C. Emanueli¹: ¹London/UK, ²Bristol/UK

Friday March 27 Adult Cardiac Surgery

10:10 - 10:20

353 - Complex coronary grafting - is off pump Cabg a viable option?

K. Sarkar, A. Datta, P. Narayan; Kolkata/IN

10:20 - 10:40

354 - Coronary Surgery - Insights J. Sabik, Cleveland/US

207

11:45 - 13:15

Aortic Root Surgery

Charter 2

Moderation: M. Petrou¹, J. Elefteriades²: ¹Oxford/UK, ²New Haven, CT/US

11:45 - 11:55

355 - Patients' values and patient reported outcomes (PROs) may differ from surgeons' assumptions: an example from aortic root surgery for congenitally determined aneurysms J. Fosbraey, T. Treasure, K. Tchanturia; London/UK

11:55 - 12:05

356 - Crossing the boundaries for aortic Valve Sparing Root Replacement

O. Nawaytou, I. Nenekidis, S. Das De, M. Iafrancesco, A. Ranasinghe, J. Mascaro; Birmingham/UK

12:05 - 12:15

357 - A systematic review of valve sparing aortic root replacement compared to composite root replacement M. Fok, M. Knipe, A. Abdelnour, M. Bashir; Liverpool/UK

12:15 - 12:30

358 - Why reimplantation is better than remodelling for valve-sparing root replacement C. Miller, Palo Alto/US

12:30 - 12:40

359 - Personalised external aortic root support (PEARS): 5-10 year completed follow-up in the first twenty patients J. Pepper¹, C. Izgi¹, M. Petrou², R. Mohiaddin¹, M. Rubens¹, T. Treasure¹: ¹London/UK. ²Oxford/UK

12:40 - 12:50

360 - A systematic review of outcomes of composite mechanical root replacement compared to composite biological root replacement

M. Fok, H. Mahmood, M. Bautista, S.S. Poon, M. Ahmed, M. Bashir; Liverpool/UK

12:50 - 13:05

361 - Bicuspid Aortopathy - when should we operate? J. Elefteriades, New Haven/US

Friday March 27 Adult Cardiac Surgery

13:05 - 13:15

362 - Root procedures after initial aortic root preservation in acute type A aortic dissection: early results form the multicenter REAAD database

A. Dell'Aquila¹, G. Santarpino², K. Fattouch³, G. Speziale⁴, G. Concistrè⁵, T. Fischlein², S. Martens¹, T. Regesta⁶, H. Deschka¹: ¹Münster/DE, ²Nurnberg/DE, ³Palermo/IT, ⁴Bari/IT, ⁵Massa/IT, ⁶Genova/ IT

214

14:15 - 16:15

Bob Bonser Symposium Aortic Surgery

Charter 2

Moderation: A. Bryan¹, C. Miller², J. Elefteriades³, J. Kendall⁴: ¹Bristol/UK, ²Palo Alto/US, ³New Haven, CT/US, ⁴Liverpool/UK

14:15 - 14:25

363 - Surgical repair of the descending and thoracoabdominal aorta in patients with connective tissue disorders

M. lafrancesco, A. Ranasinghe, I. McCafferty, P. Riley, M. Claridge, D. Adam, J. Mascaro; Birmingham/UK

14:25 - 14:35

364 - Sporadic Ascending Aortic Aneurysm: is it the diameter of Ascending Aorta a good criteria for surgical indication?

C. Pisano, C.R. Balistreri, C. Palmeri, V. Argano, G. Ruvolo; Palermo/IT

14:35 - 14:45

365 - Is the Penn classification a valid method to predict inhospital mortality and outcomes after surgery in acute type A aortic dissection patients?

C. Pisano, C.R. Balistreri, V. Argano, C. Palmeri, G. Ruvolo; Palermo/IT

14:45 - 14:55

366 - Management of intramural haematoma of the aorta: 8 years tertiary centre experience

J. Bilak, S. Asopa, E. Mohamed-Ahmed, M. Soni, J. Unsworth-White, J. Kuo; Plymouth/UK

14:55 - 15:05

367 - Axillary versus femoral arterial cannulation in type A acute aortic dissection. Evidence from a meta-analysis of comparative studies and adjusted risk estimates

U. Benedetto¹, H. Mohamed², M. Petrou²: ¹London/UK, ²Oxford/UK

15:05 - 15:15

368 - Frozen Elephant Trunk with ThoraflexTM hybrid prosthesis: early results of the prospective THORA-FET registry

L. Weltert¹, S. Nardella², A. Bellisario¹, C. Dominici², G. Santise², G. Mariscalco³, D. Maselli², R. De Paulis¹: ¹Rome/IT, ²Catanzaro/IT, ³Leicester/UK

Friday March 27 Adult Cardiac Surgery

15:15 - 15:25

369 - Reoperations in aortic aneurysm surgery - single centre experience with focus on outcomes and survival

M. Bashir¹, M. Shaw¹, H. Bilal², M. Fok¹, M. Kuduvalli¹, A. Oo¹: ¹Liverpool/UK, ²Manchester/UK

15:25 - 15:45

370 - Innovations in treatment of descending aortic pathology T. Yan, Liverpool/UK

15:45 - 15:55

371 - Blood product requirements during acute type A aortic dissection repairs

M. John, C. Verney, M. Puchakayala; London/UK

15:55 - 16:05

372 - Is there any benefit of neuromonitoring during descending and thoracoabdominal aortic aneurysm repair?

M. Fok, F. Jafarzadeh, E. Sancho, D. Abello, C. Howard, T. Kennedy, M. Shaw, M. Bashir; Liverpool/UK

16:05 - 16:15

373 - National outcomes of thoracic aortic aneurysm repair in Marfan syndrome patients

M. Bashir¹, H. Bilal², M. Shaw¹, G. Hickey², S. Grant², M. Fok¹, B. Bridgewater², A. Oo¹: ¹Liverpool/UK, ²Manchester/UK

Friday March 27 Adult Cardiac Surgery

Thoracic Surgery Friday March 27





Association of Cardiothoracic Anaesthetists

Friday March 27 Thoracic Surgery

205

09:00 - 11:00

General Thoracic Surgery

Charter 3

Moderation: M. Shackcloth¹, A. Kirk²: ¹Liverpool/UK, ²Glasgow/UK

09:00 - 09:10

433 - A 20 year review of Pectus Surgery at Birmingham Heartlands Hospital

T. Tikka, R. Steyn, P. Rajesh, M. Kalkat, E. Bishay, B. Naidu; Birmingham/UK

09:10 - 09:20

434 - Surgical correction of pectus carinatum reverses dynamic hyperinflation and improves exercise capacity?

G. Elshafie, P. Kumar, P. Rajesh, R. Steyn, E. Bishay, M. Kalkat, B. Naidu; Birmingham/UK

09:20 - 09:30

435 - Cardiopulmonary insufficiency in adolescent patients with Pectus Excavatum: more than a cosmetic condition K. Mazhar, T. Saunders, I. Cliff, C. Satur; Stoke On Trent/UK

09:30 - 09:40

436 - Brain metastases are uncommon in clinical Stage 1 NSCLC treated radically by VATS lobectomy, making routine brain imaging unnecessary

K. McManus, Belfast/UK

09:40 - 09:50

437 - An audit of brain imaging in staging of NSCLC patients with nodal disease who are eligible for radical treatment T. Combellack, P. Vaughan, H. Fallouh, M. Kornaszewska; Cardiff/UK

09:50 - 10:00

438 - Open Window Thoracostomy (OWT) in the management of chronic tuberculous empyema with bronchopleural fistula a retrospective study S. Sharma, Swansea/UK

10:00 - 10:10

439 - Surgical management of second primary lung carcinoma: The case for meticulous follow-up

R. Attia¹, R. Burcombe², S. Sharma³, B. Prathiba³, J. Pilling¹: ¹London/ UK, ²Maidstone/UK, ³Ashford/UK

10:10 - 10:20

440 - Oesophageal perforation in Europe – A multinational study using the Pittsburgh oesophageal perforation severity scoring system

M. Schweigert¹, H. Santos Sousa², N. Solymosi³, A. Yankulov⁴, M. Jiménez Fernández⁵, R. Beattie⁶, C. Rabl⁷, A. Dubecz⁸, D. Ofner⁷, J. McGuigan⁶, H. Stein⁸: ¹Dresden/DE, ²Porto/PT, ³Budapest/HU, ⁴Plovdiv/BG, ⁵Madrid/ES, ⁶Belfast/UK, ⁷Salzburg/AT, ⁸Nuremberg/DE

Friday March 27 Thoracic Surgery

10:20 - 10:30

441 - Investigation of the role of STAT3 signalling in obesityassociated adenocarcinoma of the oesophagus

K. O' Sullivan, M.C. Cathcart, N. Gilmartin, A. Cannon, G. Moore, J. Michaelson, E. O'Regan, J. Lysaght, J. O'Sullivan, J. Reynolds; Dublin/ IE

10:30 - 10:40

442 - Pro-collagen peptide III as a predictor of lung injury following lung resection

A. Arthur, P. McCall, A. Macfie, L. Jolly, J. Kinsella, A. Kirk, B. Shelley; Glasgow/UK

10:40 - 11:00

443 - Chest wall surgery - current state of art

P. Dartevelle, Paris/FR

212

11:45 - 13:15

Improving Outcomes in Thoracic Surgery

Charter 3

Moderation: K. Rammohan¹, J.E. King², M. Shackcloth³: ¹Cardiff/UK, ²London/UK, ³Liverpool/UK

11:45 - 11:55

444 - Lung cancer surgery outcomes in the West of Scotland

M. Asif, J. Butler, I. Colquhoun, M. Klimatsidas, A. Kirk; Glasgow/UK

11:55 - 12:05

445 - Cost comparison of lung volume reduction surgery and bronchoscopic lung volume reduction

S. Love, J. McShane, G. Raman, N. Mediratta, M. Poullis, J. Asante-Siaw, S. Woolley, R. Page, K. Mohan, M. Shackcloth; Liverpool/UK

12:05 - 12:15

446 - Outcome of surgery versus radiotherapy after induction treatment in patients with N2 disease: systematic review and meta-analysis of randomised trials

P. McElnay¹, A. Choong², E. Jordan³, F. Song⁴, E. Lim²: ¹Newcastle Upon Tyne/UK, ²London/UK, ³Bristol/UK, ⁴Norwich/UK

12:15 - 12:25

447 - The fate of patients turned down for lung cancer surgery in a high resection rate unit

T. Ni hlci¹, J. Mitchell², A. Moore², N. Rahman², E. Belcher²: ¹Cork/IE, ²Oxford/UK

12:25 - 12:35

448 - Are we over-extending in the surgical treatment of mesothelioma? – The tale of the unnecessary phrenectomy A. Sharkey¹, I. Chauhan², A. Paik², R. Vaja², A. Nakas², D. Waller²:

A. Sharkey¹, I. Chauhan², A. Paik², R. Vaja², A. Nakas², D. Walle ¹Sheffield/UK, ²Leicester/UK

Friday March 27 Thoracic Surgery

12:35 - 12:45

449 - Is there evidence of benefit from repeated pulmonary metastasectomy?

T. Treasure¹, T. Mineo², V. Ambrogi², F. Fiorentino¹: ¹London/UK, ²Rome/IT

12:45 - 12:55

450 - Does VATS lobectomy decrease postoperative pleural effusion: a case matched comparison with thoracotomy

R. Hristova, C. Pompili, K. Papagiannopoulos, R. Milton, N. Chaudhuri, E. Kefaloyannis, A. Brunelli; Leeds/UK

12:55 - 13:05

451 - Evolution of Robotic Surgery F. Melfi, Pisa/IT

CT Forum

Friday March 27



Cardiothoracic Surgery In Great Britain & Ireland



Association of Cardiothoracic Anaesthetists

202

09:00 - 11:00

CT Forum - Thoracic Surgery

Charter 4 - David Geldard Room

Moderation: D. Southey¹, S. Kendall², D. Lizotte³; ¹Wolverhampton/ UK, ²Middlesbrough/UK, ³Harrisonburg, VA/IS

09:00 - 09:15

524 - Thoracic unit ward round - a new structured approach L. Nesbitt, C. Blackwood; Glasgow/UK

09:15 - 09:30

525 - Negotiated work based learning (NWBL) to up-skill an advanced nurse practitioner (ANP) to interpret plain film chest radiographs

A. Walthew, J. Bridston-Walton, D. Homan, J. Asante-Siaw, S. Woolley, N. Mediratta, M. Shackcloth, M. Poullis, R. Page; Liverpool/ UK

09:30 - 09:45

526 - Day of surgery admission: An effective efficiency measure?

N. Dodman, K. Hewitt, K. Rammohan; Manchester/UK

09:45 - 10:00

527 - Postoperative pulmonary complication following major chest wall resection: the Birmingham Heartlands experience

H. Khalil, P. Agostini, K. Adams, P. Rajesh, R. Steyn, E. Bishay, B. Naidu, M. Kalkat; Birmingham/UK

10:00 - 10:15

528 - Is physiotherapy routinely required following videoassisted thoracoscopic surgery?

P. Agostini, K. Adams, M. Kalkat, P. Rajesh, R. Steyn, B. Naidu, E. Bishay; Birmingham/UK

10:15 - 10:30

529 - Improving the management of palliative patients with intra- pleural chest drains

D. Homan, J. Asante-Siaw, R. Page, S. Woolley, M. Shackcloth, M. Poullis, N. Mediratta, A. Walthew; Liverpool/UK

10:30 - 10:45

530 - Patient experience of an Advanced Nurse Practitioner led chest drain service

A. Walthew, M. Flynn, S. Woolley, M. Shackcloth, J. Asante-Siaw, R. Page, N. Mediratta, M. Poullis, D. Homan; Liverpool/UK

10:45 - 11:00

531 - Pectus information website has significantly improved access to care and patient satisfaction

T. Tikka, G. Daniel, P. Agostini, A. Kerr, G. Manion, R. Steyn, P. Rajesh, M. Kalkat, E. Bishay, B. Naidu; Birmingham/UK

208

11:45 - 13:15

CT Forum - Patient Experience

Charter 4 - David Geldard Room

Moderation: J. Ley¹, J. Dunning², J. Djordjevic³: ¹San Francisco/US, ²Middlesbrough/UK, ³Oxford/UK

11:45 - 13:15

532 - Patient Partnership in Decision Making' the Patient, the Surgeon, The Anaesthetist and the Nurse

The CT Forum organisers would like to thank all participants in this session for their valuable insight into the cardiothoracic experience.

215

14:15 - 16:30

CT Forum - Surgical Care Practitioners, Theatres & SSI's

Charter 4 - David Geldard Room Moderation: E. Hope¹, D. Quinn², C. Birkett²: ¹Southampton/UK, ²Birmingham/UK

14:15 - 14:30

533 - The benefits of hosting a regular national VATS training course for thoracic theatre nurses - a personal account A. Templin, Southampton/UK

14:30 - 14:45

534 - Surgical care practitioners experience of camera piloting for a VAT lobectomy

R. Thomson, M. Read, M. Loubani; Hull/UK

14:45 - 15:00

535 - Theatre traffic and patient safety J. Mead¹, G. Hardman², A. Walker³: ¹Lancaster/UK, ²Hull/UK, ³Blackpool/UK

15:00 - 15:15

536 - Work-related neck and back pain on surgical care practitioners in cardiothoracic surgery - a multicentre survey

B. Krishnamoorthy¹, N. Devan¹, A. Nasir², W. Critchley¹, T. Rankin³, J. Djordjevic⁴, P. Waterworth¹, A. Caress¹: ¹Manchester/UK, ²Blackpool/UK, ³Plymouth/UK, ⁴Basildon/UK

15:15 - 15:30

537 - Preliminary findings: targeting CABG patients at high risk of surgical site infection

M. Rochon, C. Morais, F. Mahiout, C. Papandreou, M. Cannoletta, J. Jarman, R. Yadav, A. Desouza; London/UK

Friday March 27 CT Forum

15:30 - 15:45

538 - A randomised trial comparing normal monofilament knotted sutures with bidirectional barbed knotless sutures for donor leg wound closure in coronary artery bypass surgery

B. Krishnamoorthy¹, J. Nair¹, N. Devan¹, W. Critchley¹, A. Nasir², J. Barnard¹, B. Isalska¹, R. Venkateswaran¹, J. Fildes¹, N. Yonan¹: ¹Manchester/UK, ²Blackpool/UK

15:45 - 16:00

539 - Sternal wound photo at discharge - improving information for the patient and community links

M. Rochon, A. Jakeman, I. Atti, B. Persaud-Rai, D. Williams, L. Gurusamy; London/UK

16:00 - 16:15

540 - Cardiac surgical wounds - Are we underestimating their impact on recovery?

N. Dodman, K. Hewitt, R. Venkateswaran; Manchester/UK

16:15 - 16:30

541 - Formalisation of the cardiothoracic surgical care practitioner role in the UK: one year follow up

J. Djordjevic¹, I. Konstantins², S. Ibrahim³, N. Sharma³, C. Birkett⁴, T. Rankin⁵, A. Marshall⁶, S. Bryant⁷, B. Krishnamoorthy⁸: ¹Basildon/ UK, ²Papworth/UK, ³London/UK, ⁴Birmingham/UK, ⁵Plymouth/UK, ⁶Liverpool/UK, ⁷Cambridge/UK, ⁸Manchester/UK

АСТА

Friday March 27



Cardiothoracic Surgery In Great Britain & Ireland



Association of Cardiothoracic Anaesthetists

210

09:00 - 10:45

Management of Right Ventricular Dysfunction

Exchange 11

Moderation: J. Bence¹, S.R. Bennett², P. Braidley³: ¹Leicester/UK, ²Jeddah/SA, ³Sheffield/UK

09:00 - 09:10

622 - Isolated Tricupsid Valve Surgery. Failure of its principle? Mid-term Outcome Analysis

G. Lucchese¹, I. Cummings¹, L. Oo¹, V. Avlonitis², C. Blauth¹: ¹London/ UK, ²Bristol/UK

09:10 - 09:20

623 - Long term outcome of isolated tricuspid valve replacement: Single centre experience S. Datta, A. AbouSteit, R. Hasan; Manchester/UK

09:20 - 09:40

624 - Physiology of the Right Heart A. Denault, Montreal/CA

09:40 - 10:00

625 - Alternative options for right heart dysfunction S. Thorne, Birmingham/UK

10:00 - 10:10

626 - Long-term prognosis of severe pre-operative pulmonary hypertension

P. Ariyaratnam¹, A. Morice², M. Loubani²: ¹Cottingham/UK, ²Hull/UK

10:10 - 10:30

627 - Perioperative management of pulmonary hypertension D. Greenhalgh, Manchester/UK

124

11:45 - 13:45

Organ Protection - Heart and Kidneys

Exchange 11 Moderation: A. Sheikh¹, M. Sander²: ¹London/UK, ²Berlin/DE

11:45 - 11:55

628 - Acute kidney injury after cardiac surgery and the utility of the urea creatinine ratio

J. Sidhu, Y. Iqbal, G. Babu, M. Curtis, R. Smith, V. Sivaraman; London/ UK

11:55 - 12:05

629 - Pulsatile cardiopulmonary bypass may reduce the need for haemofiltration in moderate to high risk patients undergoing cardiac surgery

S. Farid, H. Povey, S. Anderson, S. Nashef, Y. Abu-Omar; Papworth/ UK

12:05 - 12:25

630 - Kidney protection and anaemia S. Bennett, Jeddah/SA

12:25 - 12:35

631 - The role of key regulators of cardiac metabolism on low cardiac output episodes during cardiac surgery in left ventricular hypertrophy

E. Senanayake, N. Howell, D. Tennant, D. Pagano; Birmingham/UK

12:35 - 12:45

632 - The combination of antegrade and retrograde cardioplegia reduces peri-operative myocardial injury in patients undergoing elective aortic valve replacement

L. Candilio, S. Khan, A. Malik, M. Barnard, C. Di Salvo, D. Lawrence, M. Hayward, J. Yap, A. Sheikh, S. Kolvekar, D. Hausenloy, D. Yellon, N. Roberts; London/UK

12:45 - 13:05

633 - Guest Lecture - "Unbreak my Heart" - Myocardial Protection

D. Chambers, London/UK

13:05 - 13:25

634 - Splanchnic protection - strategies

V. Lomivorotov, Novosibirsk/RU

13:25 - 13:40

635 - Patient Partnership in Decision Making' the Patient, the Surgeon, The Anaesthetist and the Nurse

The CT Forum organisers would like to thank all participants in this session for their valuable insight into the cardiothoracic experience.



Friday March 27





Association of Cardiothoracic Anaesthetists

Friday March 27 Congenital

204

09:00 - 11:00

Left Ventricle Outflow: Too Big and Too Small

Exchange 6/7 Moderation: M. Stokes¹, K. Van Doorn²: ¹Birmingham/UK, ²Leeds/UK

09:00 - 09:30

751 - Bicuspid Aortic Valve and Aortopathy D. Milewicz. Houston/US

09:30 - 10:00

752 - Management of the dilated Aortic Root in children D. Cameron, Baltimore/US

10:00 - 10:30

753 - The Ross Operation: Is it standing the test of time? A. Hasan, Newcastle/UK

10:30 - 11:00

754 - Aortic Valve Disease in Children: Surgical Options J. Kupferschmid, San Antonio/US

211

11:45 - 13:15

Congenital Abstracts

Exchange 6/7

Moderation: T.J. Jones¹, A. Durward²: ¹Birmingham/UK, ²London/UK

11:45 - 11:55

755 - Surgical outcomes following repair of anomalous origin of the coronary artery from the pulmonary artery: results from a national audit

D. Fudulu¹, D. Dorobantu¹, M. Taghavi Azar Sharabiani², G. Angelini², M. Caputo¹, A. Parry¹, S. Stoica¹: ¹Bristol/UK, ²London/UK

11:55 - 12:05

756 - Early bidirectional Glenn can be performed safely and efficiently in young infants

Q. Chen, S. Stoica, M. Caputo, R. Martin, A. Parry; Bristol/UK

12:05 - 12:15

757 - The effects of physiologic parameters on pulmonary blood flow after the bidirectional superior cavopulmonary shunt

A. Parry, R. Martin, A. Wolf; Bristol/UK

12:15 - 12:25

758 - Early reoperations in a 5-year national cohort of congenital heart disease patients

F. Fiorentino¹, J. Stickley², R. Pandey³, G. Angelini¹, D. Barron², S. Stoica³: ¹London/UK, ²Birmingham/UK, ³Bristol/UK

Friday March 27 Congenital

12:25 - 12:35

759 - Repair of congenital cardiac defects using porcine extracellular matrix (CorMatrix™): single centre experience A. Boulemden¹, G. Pelella², S. Speggiorin¹, G. Peek¹, A. Lotto¹: ¹Leicester/UK, ²Qp/UK

12:35 - 12:45

760 - Focus on cellular and molecular mechanisms of both, protection and repair in BAV vs. TAV patients as novel tools for personalized treatments

C.R. Balistreri, C. Pisano, G. Ruvolo; Palermo/IT

12:45 - 12:55

761 - Predicted Mortality for Congenital Heart Surgery comparing PRAiS to RACHS-1 and the basic Aristotle score: where are the gaps?

C. Toolan, G. Pelella, R. Dhannapuneni, P. Venugopal, R. Guerrero; Liverpool/UK

12:55 - 13:05

762 - Adult congenital re-entry complications and mortality following repeat sternotomy

J. Whiteley¹, G. Beattie², G. Berg²: ¹Liverpool/UK, ²Glasgow/UK

13:05 - 13:15

763 - Analysis of ECMO outcomes following the introduction of a formal ECMO service delivery programme

C. Toolan, M. Bowes, C. Jones, M. Horan, R. Guerrero, P. Venugopal; Liverpool/UK

216

14:15 - 16:15

Congenital Tracheal Surgery

Exchange 6/7

Moderation: A. Lotto¹, S. Haynes²: ¹Leicester/UK, ²Newcastle/UK

14:15 - 15:15

764 - The National Tracheal Programme – experiences to date M. Elliot, R. Hewitt, A. Goldman; London/UK

15:15 - 15:45

765 - Tracheal services in UK D. Barron, Birmingham/UK

Satellite Sessions

Friday March 27



Society for Cardiothoracic Surgery In Great Britain & Ireland



Association of Cardiothoracic Anaesthetists

Friday March 27 Satellite Sessions

417	
08:00 - 09:00 SCTS Annual Business Meeting	Auditorium
350	
08:00 - 09:00 ACTA Annual Business Meeting	Exchange 11
361	
09:00 - 11:00 Education Sub-Committee Meeting	Exchange 9
377	
10:30 - 14:15 Database Managers Meeting	Exchange 10
414	
11:00 - 12:00 Ethicon/J&J Meeting	Exchange 4
400	
12:00 – 14:00 Ethicon Scholarships	Exchange 9
367	
13:15 - 14:15 Congenital Sub-Committee	Exchange 6/7
410	
13:15 - 14:15 AHP Scholarship Interviews	Exchange 4
376	
14:15 - 16:00 Database Managers Meeting	Exchange 10
364	
16:30 - 18:30 Board of Representatives	Auditorium

Friday March 27 NACSA Database Managers Meeting

Friday 27th March 10:30hrs to 14:15hrs

Agenda

Moderator - Philip Kimberley

10:30	Introduction - Ben Bridgewater
10:35	This Years' Events – David Jenkins
11:00	The Data Validation Process – from a DBM perspective
11:25	New Tools Demonstration – Ben Bridgewater/ Richard Berriman
11:40	Data Set Review – Ben Bridgewater
12:00	General Discussion
12:15	Database Managers Closed Session
14:00	Summing Up – Philip Kimberley
14:15	Meeting Close

Author Index

Δ		Anderson M.	253
		Anderson S.	629
Abah U.	417, 821,	Andrews B.	807
	895, 951	Ang K.	879
Abas Laftha A.	352	Angelini G.D.	
Abdelaziz M.	806	Angenni G.D.	65, 73, 317,
Abdelbar A.	801		352, 605,
Abdelnour A.	357		755, 758,
Abello D.	372	A · · · C	853, 856
Abousteit A.	623	Anim C.	510
Abu-Omar Y.	329, 629	Ansari B.M.	808
Abunasra H.	801	Anselmi A.	212, 719,
Acharya M.	330, 728		727, 862
Acker M.	55, 149	Antunes M.	49, 58
Adam D.J.	363, 841,	Argano V.	364, 365
	843, 845	Ariyaratnam P.	626, 711
Adams B.	423	Armugam N.P.	605
Adams K.	527, 528	Arnaoutakis G.	708
		Aronica V.	912
Addae-Boateng Afoke J.	955	Arthur A.	211, 442
		Asadi N.	421, 428
Agarwal S.	116, 143,	Asante-Siaw J.	445, 525,
	220, 223,		529, 530
	254, 906	Ashoub A.	816
Agostini P.	527, 528,	Ashraf S.	872
	531, 837	Ashrafian H.	339, 341
Ahmad I.	812	Ashworth Y.	887
Ahmed M.	360	Asif M.	444
Ahmed Y.	963	Asimakopoulos	
Ajzan A.	860	Aslam U.	304, 874, 963
Akhtar M.	238		
Akowuah E.	215, 333,	Asopa S.	228, 232,
	335, 338,		233, 366,
	501, 502,		404, 822,
	507, 810	A 17	827, 831, 871
Akter F.	901	Asrress K.	203
Al Sahaf M.	421	Athanasiou T.	255, 303,
Al Subaie N.	826		339, 341, 602
Al-Attar N.	813	Atkins E.	412
Al-Badawi T.	601	Atkinson D.	113
Al-Rawi O.	202, 332, 336	Atti I.	539
Al-Sahaf M.	213, 428	Attia R.	303, 439, 901
Albadawi H.	316	Avlonitis V.	622
Ali A.	329	Avrahami I.	350
Aliar A.	801	Awad W.	237, 238
Alibhai A.Y.	861	Awan Y.	404
Aliphai A.Y. Aliverti A.		Aymami M.	727
	850	Ázzam R.	801
Alzetani A.	870		
Ambrogi V.	449	B	
Amrani M.	347, 835	Babu G.G.	628
Anderson J.R.	602, 957	Babu 0.0.	020

Paddalay A	FOF	Pormon M	710
Baddeley A. Badiger S.	505 812	Berman M. Bernstein M.	718 424, 921
Baghai M.	818	Berrebi A.	43, 187
Bahrami T.	342, 347	Berry M.	907
Baig K.	250, 255, 321	Bewsher M.	197, 198
Baker A.	71	Bhabra M.	303
Balacumaraswa		Bhatt N.	852
Balani N.M.	227	Bhatti F.	503, 872
Balasubramania	an S.K. 897	Biancari F.	885
Balistreri C.R.	364, 365, 760	Bibiloni Lage I.	335
Balmforth D.C.	302, 346	Bilak J.	366, 827
Banescu S.	885	Bilal H.	208, 369,
Banning A.	351		373, 429
Bannister C.	509	Bilancia R.	419
Bapat V.	30, 203, 308,	Bille A.	837
	899	Birkett C.	209, 541
Barallobre-Barr	eiro J. 316	Bishay E.	433, 434,
Barker J.	150		527, 528,
Barlow C.	816, 859		531, 804,
Barnard J.B.	538, 902		828, 837,
Barnard M.	632		855, 858
Barnard S.	258, 956	Bittar M.N.	349, 867
Barr J.	818	Black E.	880, 903
Barron D.	758, 765	Blackwood C.	524
Bartley T.	209	Blauth C.	622
Bartosik W.	417, 821, 951 815	Bleetman D.	869, 913 907
Barua A. Bashir M.		Bocquillon L. Bodnarescu S.	907 904
Dastiit IVI.	130, 208, 357, 360,	Bogdan C.	414, 425,
	369, 372, 373	boguari c.	811, 898, 900
Baskaran D.	330	Boix-Garibo R.	308
Batchelor T.J.	409, 415,	Booth K.L.	401
	830, 953	Bose A.	241, 349, 514
Bautista M.	360	Boulemden A.	759
Bavaria J.E.	910	Bowes M.	763
Bazerbashi S.	823	Boyd Carson H.	879
Beattie G.	762, 905	Brahmabhatt P.	
Beattie R.	440	Braidley P.	328
Beghi C.	885	Brar M.	221, 229
Belcher E.	421, 447,	Brear G.	701
	880, 903	Brennan J.	123
Bellamy M.	858	Bridgeman A.	409, 966
Bellieni L.	916	Bridgewater B.	
Bellisario A.	368		303, 373, 975
Bello S.O.Z.	889	Bridston-Walton	
Ben Gal Y.	351	Briffa N.P.	209, 311,
Bence J.	50, 193, 834		324, 327, 328
Benedetto U.	323, 347,	Brithford K.	224
Dopport 14	367, 835	Britton N.	704
Bennett M.	189, 228, 232	Broughton J.D. Bruce C.M.	825
Bennett S.R.	630 762 005	DI UCE C.IVI.	020
Berg G.	762, 905		

	Author Index
Chaudhuri N.	403, 414,
	425, 450,
	811, 884,
	898, 900
Chauhan I.	419, 448
Chee Y.R.	210, 604
Chen Q.	756
Chetty G.	251
Choong A.	446
Choudhry Z.	835
Chowdhry F.	890
Chukwuemeka	Α.
	303, 602
Cibelli M.	109
Ciulli F.	869
Claridge M.W.	363, 841,
	843, 845
Clark S.	246, 424,
	705, 708, 921
Cliff I.	435
Codispoti M.	718
Collin S.	212
Collins N.	246
Colguhoun I.	444

Buch IVI.	28	Chaunan I.	419, 448
Buchanan C.	516	Chee Y.R.	210, 604
Buioni D.	916	Chen Q.	756
Burcombe R.	439	Chetty G.	251
Burdett C.	263, 333,	Choong A.	446
	335, 422	Choudhry Z.	835
Burke E.	712	Chowdhry F.	890
		•	
Burnside N.	894, 964, 965	Chukwuemeka	
Burnstein R.	412		303, 602
Burri N.	201	Cibelli M.	109
Burriesci G.	325	Ciulli F.	869
Butler C.	516	Claridge M.W.	363, 841,
Butler J.	444		843, 845
Butt T.	726	Clark S.	246, 424,
			705, 708, 921
C	•	Cliff I.	435
		Codispoti M.	718
Cale A.	222, 410,	Collin S.	212
	881, 897, 908	Collins N.	246
Calver A.	911		444
Cameron D.	124, 127,	Colquhoun I.	
	724, 752	Combellack T.L.	
Candilio L.	632		952, 963
Cannoletta M.	537	Conboy P.	891
Cannon A.	441	Concistrè G.	362
Cappabianca G.	885	Coonar A.	412, 877,
Caputo M.	755, 756		895, 962
Cardigan R.	224	Cooper G.	253
Caress A.	536	Corbineau H.	719
Cartwright N.	218, 253	Cornelius V.	227
Casal M.P.	313	Corredor C.	609
Casali G.	409, 415,	Cottini M.	885
Casali G.	830, 953	Covaia G.	885
Coculo D D		Cowen M.	410, 432,
Casula R.P.	303, 339,		881, 897, 908
	341, 602	Cox I.	233
Cathcart M.C.	441	Critchley W.	902
Celebi P.	237	-	
Chabanne C.	862	Critchley W.R.	209, 536, 538 514
Chacko J.A.	865, 866	Cross L.	
Chambers D.	85, 633	Cufari M.E.	213, 421,
Chan J.	48, 51		423, 428
Chan S.	246	Cummings I.	622
Chandramohan	S. 813	Curry P.	718
Channon K.M.	350, 351	Curtis M.	628
Chaubey S.	818, 847, 848	Curzen N.	60, 911
Chaudhry M.	222, 314,		
chaddiny wi	324, 410,		
	861, 881,		
	897, 908		
	097, 900		

Brunelli A.

Bryant S.

Buch M.

3, 403, 414, 425, 450, 811, 884

541

28

D)	Dott W.	224, 225
Dalby M.	351	Dronavalli V.	841, 843
Dalrymple-Hay		Dubecz A.	204, 440
, , , ,	232, 233, 822	Duerden R.	830
Daly A.	873	Duffy J.P.	879
Daly L.	706	Duncan A.J.	867
Dambrin C.	907	Dunning J.	263, 338,
Daniel G.	531		607, 718,
Darbar A.	201		849, 919,
Dark J.	710	Duran at M	920, 922
Dartevelle P.	6, 13, 176, 443	Dusmet M. Dyer C.	421, 423 314
Das De S.	356, 841,		
	842, 844	E	
Datta A.	353	Eaton D.	706, 707,
Datta S.	623, 801,		712, 873
	838, 839	Eddleston J.	260
David R.	341	Eden A.	505
De Kerchove L.	319, 320	Edsell M.	236, 243,
De Paulis R.	368		430, 609
De Rita F.	829	Edwards J.	408
De Robertis F.	347, 351	Egan J.	707, 712
De Silva R.	250	El Khoury G.	319, 320
Deglurkar I.	245, 876	El Saegh M.	333, 335,
Dell'Aquila A.N	1. 362		919, 920, 922
Delmas C.	907	Elbaroni W.	401
Denault A.	190, 192, 624	Elbur E.	413
Densem C.	234	Elefteriades J.	115, 126, 361
Desai J.	847	Elliot M.	764
Desai N.D.	910	Ellison G.M. Elshafie G.	313
Deschka H.	362	Elshiekh M.	434, 804, 850 418
Deshpande R.	19, 818	Emanueli C.	352
Desouza A.	351, 537	Ender J.	352 188, 196
Desriac V.	727, 862	Erasmus M.	714
Devan N.	536, 538	Evans C.	203, 899
Devenney K.	875 D 761	Exarchou K.	332, 336
Dhannapuneni Dhokia V.	834	Exarcitou it:	552, 550
Di Chiara F.	423	F	:
Di Mario C.	350, 351	Eaichnov S I	520
Di Salvo C.	632	Faichney S.J. Falcoz P.E.	11, 974
Diab M.S.	809	Fallouh H.	437
Dickinson T.	854	Falter F.	505
Dieye E.	907	Farha A.	225
Digiammarco G		Farid S.	329, 629
Djearaman M.	179	Farley K.	887
Djordjevic J.	209, 536, 541	Farrugia D.	15
Dodman N.	413, 526, 540	Fattouch K.	362
Dominici C.	368, 916	Faulkner G.	703
Donado A.	726	Fava M.	316, 340
Dorey N.	889	Ferguson J.	338, 502, 968
Dorobantu D.N	1. 755	Ferro D.	869

Fildes J.E.	538, 902	Govewalla P.	222, 881
Finney S.	91	Graham K.	512
Fiorentino F.	352, 422,	Graham T.	209, 846
	449, 605,	Granato F.	895
	758, 853, 856	Grant S.	208, 303, 373
Fischlein T.	307, 362	Greco R.	328
Fitzpatrick J.	886	Greenhalgh D.	627
Flapan A.	231	Greenman J.	314
Fletcher N.	609, 826	Gregory P.	243
Flynn M.	530, 893	Griffin S.	314
Flécher E.	212, 719,	Griffiths R.	205
	727, 862	Grocott H.	107, 191, 603
Fok M.	208, 357,	Groundwater E	
	360, 369,	Guarracino F.	195, 606
	372, 373	Guerrero R.	761, 763
Folukoya O.D.	253	Guihaire J.	719, 727
Fontaine E.	413	Gunning M.	814
Forlani S.	328	Gurusamy L.	539
Forty J.	424, 921	Gwozdziewicz I	M. 802
Fosbraey J.	355	Görlinger K.	156
Fowles J.A.	718		
Frontera A.	869	H	
Fudulu D.P.	755	Habib A.M.	861
Fyyaz S.A.	828, 858	Haigron P.	212
	•	Hailan A.	888
G			
		Hajek R.	802
Gaer J.	347	Hallward G.G.	227
Gaer J. Galinier M.	347 907	Hallward G.G. Hancock J.	227 203, 899
Gaer J. Galinier M. Gardner S.	347 907 261	Hallward G.G. Hancock J. Hannan M.M.	227 203, 899 712, 892
Gaer J. Galinier M. Gardner S. Gaynor S.	347 907 261 344	Hallward G.G. Hancock J. Hannan M.M. Haqzad Y.	227 203, 899 712, 892 222, 324
Gaer J. Galinier M. Gardner S. Gaynor S. Gee C.	347 907 261 344 902	Hallward G.G. Hancock J. Hannan M.M. Haqzad Y. Hardman G.	227 203, 899 712, 892 222, 324 241, 535
Gaer J. Galinier M. Gardner S. Gaynor S.	347 907 261 344 902 304, 863,	Hallward G.G. Hancock J. Hannan M.M. Haqzad Y. Hardman G. Harling L.	227 203, 899 712, 892 222, 324 241, 535 339, 341
Gaer J. Galinier M. Gardner S. Gaynor S. Gee C. George J.	347 907 261 344 902 304, 863, 874, 952, 963	Hallward G.G. Hancock J. Hannan M.M. Haqzad Y. Hardman G. Harling L. Harmouche M.	227 203, 899 712, 892 222, 324 241, 535 339, 341 719
Gaer J. Galinier M. Gardner S. Gaynor S. Gee C. George J. Giardano V.	347 907 261 344 902 304, 863, 874, 952, 963 231	Hallward G.G. Hancock J. Hannan M.M. Haqzad Y. Hardman G. Harling L. Harmouche M. Harrington D.	227 203, 899 712, 892 222, 324 241, 535 339, 341 719 883
Gaer J. Galinier M. Gardner S. Gaynor S. Gee C. George J. Giardano V. Gibbison B.	347 907 261 344 902 304, 863, 874, 952, 963 231 505	Hallward G.G. Hancock J. Hannan M.M. Haqzad Y. Hardman G. Harling L. Harmouche M. Harrington D. Hartley J.	227 203, 899 712, 892 222, 324 241, 535 339, 341 719 883 514
Gaer J. Galinier M. Gardner S. Gaynor S. Gee C. George J. Giardano V. Gibbison B. Gilhooly M.P.	347 907 261 344 902 304, 863, 874, 952, 963 231 505 505, 519, 521	Hallward G.G. Hancock J. Hannan M.M. Haqzad Y. Hardman G. Harling L. Harmouche M. Harrington D. Hartley J. Hartley M.	227 203, 899 712, 892 222, 324 241, 535 339, 341 719 883 514 601
Gaer J. Galinier M. Gardner S. Gaynor S. Gee C. George J. Giardano V. Gibbison B. Gilhooly M.P. Gill J.	347 907 261 344 902 304, 863, 874, 952, 963 231 505 505, 519, 521 412	Hallward G.G. Hancock J. Hannan M.M. Haqzad Y. Hardman G. Harling L. Harmouche M. Harrington D. Hartley J. Hartley M. Harvey C.	227 203, 899 712, 892 222, 324 241, 535 339, 341 719 883 514 601 703, 891
Gaer J. Galinier M. Gardner S. Gaynor S. Gee C. George J. Giardano V. Gibbison B. Gilhooly M.P. Gill J. Gill R.	347 907 261 344 902 304, 863, 874, 952, 963 231 505 505, 519, 521 412 141, 162	Hallward G.G. Hancock J. Hannan M.M. Haqzad Y. Hardman G. Harling L. Harmouche M. Harrington D. Hartley J. Hartley M. Harvey C. Hasan A.	227 203, 899 712, 892 222, 324 241, 535 339, 341 719 883 514 601 703, 891 753
Gaer J. Galinier M. Gardner S. Gaynor S. Gee C. George J. Giardano V. Gibbison B. Gilhooly M.P. Gill J. Gill R. Gilmartin N.	347 907 261 344 902 304, 863, 874, 952, 963 231 505 505, 519, 521 412 141, 162 441	Hallward G.G. Hancock J. Hannan M.M. Haqzad Y. Hardman G. Harling L. Harmouche M. Harrington D. Hartley J. Hartley M. Harvey C. Hasan A. Hasan J.	227 203, 899 712, 892 222, 324 241, 535 339, 341 719 883 514 601 703, 891 753 720, 721
Gaer J. Galinier M. Gardner S. Gaynor S. Gee C. George J. Giardano V. Gibbison B. Gilhooly M.P. Gill J. Gill R. Gilmartin N. Ginard B.N.	347 907 261 344 902 304, 863, 874, 952, 963 231 505 505, 519, 521 412 141, 162 441 313	Hallward G.G. Hancock J. Hannan M.M. Haqzad Y. Hardman G. Harling L. Harmouche M. Harrington D. Hartley J. Hartley M. Harvey C. Hasan A. Hasan J. Hasan M.	227 203, 899 712, 892 222, 324 241, 535 339, 341 719 883 514 601 703, 891 753 720, 721 252, 333
Gaer J. Galinier M. Gardner S. Gaynor S. Gee C. George J. Giardano V. Gibbison B. Gilhooly M.P. Gill J. Gill R. Gilmartin N.	347 907 261 344 902 304, 863, 874, 952, 963 231 505 505, 519, 521 412 141, 162 441 313 24, 36, 305,	Hallward G.G. Hancock J. Hannan M.M. Haqzad Y. Hardman G. Harling L. Harmouche M. Harrington D. Hartley J. Hartley M. Harvey C. Hasan A. Hasan J.	227 203, 899 712, 892 222, 324 241, 535 339, 341 719 883 514 601 703, 891 753 720, 721 252, 333 623, 801,
Gaer J. Galinier M. Gardner S. Gaynor S. Gee C. George J. Giardano V. Gibbison B. Gilhooly M.P. Gill J. Gill R. Gilmartin N. Ginard B.N. Glauber M.	347 907 261 344 902 304, 863, 874, 952, 963 231 505 505, 519, 521 412 141, 162 441 313 24, 36, 305, 331	Hallward G.G. Hancock J. Hannan M.M. Haqzad Y. Hardman G. Harling L. Harmouche M. Harrington D. Hartley J. Hartley M. Hartley M. Hasan A. Hasan A. Hasan M. Hasan R.	227 203, 899 712, 892 222, 324 241, 535 339, 341 719 883 514 601 703, 891 753 720, 721 252, 333 623, 801, 838, 839
Gaer J. Galinier M. Gardner S. Gaynor S. Gee C. George J. Giardano V. Gibbison B. Gilhooly M.P. Gill J. Gill R. Gilmartin N. Ginard B.N. Glauber M.	347 907 261 344 902 304, 863, 874, 952, 963 231 505 505, 519, 521 412 141, 162 441 313 24, 36, 305, 331 903	Hallward G.G. Hancock J. Hannan M.M. Haqzad Y. Hardman G. Harling L. Harmouche M. Harrington D. Hartley J. Hartley M. Harvey C. Hasan A. Hasan J. Hasan M. Hasan R. Hashmi S.F.	227 203, 899 712, 892 222, 324 241, 535 339, 341 719 883 514 601 703, 891 753 720, 721 252, 333 623, 801, 838, 839 720, 721
Gaer J. Galinier M. Gardner S. Gaynor S. Gee C. George J. Giardano V. Gibbison B. Gilhooly M.P. Gill J. Gill R. Gilmartin N. Ginard B.N. Glauber M. Gleeson F. Glock Y.	347 907 261 344 902 304, 863, 874, 952, 963 231 505 505, 519, 521 412 141, 162 441 313 24, 36, 305, 331 903 907	Hallward G.G. Hancock J. Hannan M.M. Haqzad Y. Hardman G. Harling L. Harmouche M. Harrington D. Hartley J. Hartley M. Harvey C. Hasan A. Hasan J. Hasan M. Hasan R. Hashmi S.F. Hausenloy D.	227 203, 899 712, 892 222, 324 241, 535 339, 341 719 883 514 601 703, 891 753 720, 721 252, 333 623, 801, 838, 839 720, 721 632
Gaer J. Galinier M. Gardner S. Gaynor S. Gee C. George J. Giardano V. Gibbison B. Gilhooly M.P. Gill J. Gill R. Gilmartin N. Ginard B.N. Glauber M.	347 907 261 344 902 304, 863, 874, 952, 963 231 505 505, 519, 521 412 141, 162 441 313 24, 36, 305, 331 903	Hallward G.G. Hancock J. Hannan M.M. Haqzad Y. Hardman G. Harling L. Harmouche M. Harrington D. Hartley J. Hartley M. Harvey C. Hasan A. Hasan J. Hasan M. Hasan R. Hashmi S.F. Hausenloy D. Hayward M.	227 203, 899 712, 892 222, 324 241, 535 339, 341 719 883 514 601 703, 891 753 720, 721 252, 333 623, 801, 838, 839 720, 721
Gaer J. Galinier M. Gardner S. Gaynor S. Gee C. George J. Giardano V. Gibbison B. Gilhooly M.P. Gill J. Gill R. Gilmartin N. Ginard B.N. Glauber M. Gleeson F. Glock Y. Gobolos L.	347 907 261 344 902 304, 863, 874, 952, 963 231 505 505, 519, 521 412 141, 162 441 313 24, 36, 305, 331 903 907 911	Hallward G.G. Hancock J. Hannan M.M. Haqzad Y. Hardman G. Harling L. Harmouche M. Harrington D. Hartley J. Hartley M. Harvey C. Hasan A. Hasan A. Hasan M. Hasan R. Hashmi S.F. Hausenloy D. Hayward M. Haywood G.	227 203, 899 712, 892 222, 324 241, 535 339, 341 719 883 514 601 703, 891 753 720, 721 252, 333 623, 801, 838, 839 720, 721 632 632 343
Gaer J. Galinier M. Gardner S. Gaynor S. Gee C. George J. Giardano V. Gibbison B. Gilhooly M.P. Gill J. Gill R. Gilmartin N. Ginard B.N. Glauber M. Gleeson F. Glock Y. Gobolos L. Goldman A.	347 907 261 344 902 304, 863, 874, 952, 963 231 505 505, 519, 521 412 141, 162 441 313 24, 36, 305, 331 903 907 911 764 341	Hallward G.G. Hancock J. Hannan M.M. Haqzad Y. Hardman G. Harling L. Harmouche M. Harrington D. Hartley J. Hartley M. Harvey C. Hasan A. Hasan J. Hasan M. Hasan R. Hashmi S.F. Hausenloy D. Hayward M.	227 203, 899 712, 892 222, 324 241, 535 339, 341 719 883 514 601 703, 891 753 720, 721 252, 333 623, 801, 838, 839 720, 721 632 632 632 343 210, 604,
Gaer J. Galinier M. Gardner S. Gaynor S. Gee C. George J. Giardano V. Gibbison B. Gilhooly M.P. Gill J. Gill R. Gilmartin N. Ginard B.N. Glauber M. Gleeson F. Glock Y. Gobolos L. Goldman A. Gooderham N.	347 907 261 344 902 304, 863, 874, 952, 963 231 505 505, 519, 521 412 141, 162 441 313 24, 36, 305, 331 903 907 911 764	Hallward G.G. Hancock J. Hannan M.M. Haqzad Y. Hardman G. Harling L. Harmouche M. Harrington D. Hartley J. Hartley M. Harvey C. Hasan A. Hasan A. Hasan M. Hasan R. Hashmi S.F. Hausenloy D. Hayward M. Haywood G.	227 203, 899 712, 892 222, 324 241, 535 339, 341 719 883 514 601 703, 891 753 720, 721 252, 333 623, 801, 838, 839 720, 721 632 632 343
Gaer J. Galinier M. Gardner S. Gaynor S. Gee C. George J. Giardano V. Gibbison B. Gilhooly M.P. Gill J. Gill R. Gilmartin N. Giard B.N. Glauber M. Gleeson F. Glock Y. Gobolos L. Goldman A. Gooderham N. Gooderham N.	347 907 261 344 902 304, 863, 874, 952, 963 231 505 505, 519, 521 412 141, 162 441 313 24, 36, 305, 331 903 907 911 764 341 333, 335, 338, 501, 507	Hallward G.G. Hancock J. Hannan M.M. Haqzad Y. Hardman G. Harling L. Harmouche M. Harrington D. Hartley J. Hartley M. Harvey C. Hasan A. Hasan A. Hasan M. Hasan R. Hashmi S.F. Hausenloy D. Hayward M. Haywood G. Healy D.G.	227 203, 899 712, 892 222, 324 241, 535 339, 341 719 883 514 601 703, 891 753 720, 721 252, 333 623, 801, 838, 839 720, 721 632 632 632 343 210, 604, 706, 707, 712
Gaer J. Galinier M. Gardner S. Gaynor S. Gee C. George J. Giardano V. Gibbison B. Gilhooly M.P. Gill J. Gill R. Gilmartin N. Giard B.N. Glauber M. Gleeson F. Glock Y. Gobolos L. Goldman A. Gooderham N. Goodwin A.	347 907 261 344 902 304, 863, 874, 952, 963 231 505 505, 519, 521 412 141, 162 441 313 24, 36, 305, 331 903 907 911 764 341 333, 335, 338, 501, 507	Hallward G.G. Hancock J. Hannan M.M. Haqzad Y. Hardman G. Harling L. Harmouche M. Harrington D. Hartley J. Hartley M. Harvey C. Hasan A. Hasan A. Hasan M. Hasan R. Hashmi S.F. Hausenloy D. Hayward M. Haywood G. Healy D.G. Heggie A.	227 203, 899 712, 892 222, 324 241, 535 339, 341 719 883 514 601 703, 891 753 720, 721 252, 333 623, 801, 838, 839 720, 721 632 632 632 343 210, 604, 706, 707, 712 610

313, 322, 883 Gough A.

Field M.

Hickey G. Higgins A.M. Hill E. Hirani S. Holmes E. Homan D.M. Hong V. Horan M. Hosamuddin H. Howard C. Howell L. Howell N. Howlett J. Hristova R. Huang J. Hubacek P. Hughes D. Hughes J. Humayun N. Hunt I. Hunter S. Hurley J.P. Hyde J.	208, 303, 373 892 321 809 339 525, 529, 530 815 763 352 372 309, 349, 601 631 817 450 339 802 887 830 330 430 333, 334, 335 235 235, 892 959	Javed F. Jayakumar S. Jeeji R. Jenkins D. Jenkins G. Jenkins M. Jiménez Fernán Jin X. John A. John M. Johnson I. Johnson I. Jolly L. Jones C. Jones M. Jones N. Jones S.G. Jordan E. Jordan S. Joshi N.A. Joshi V. Jothidasan A. Joyce R.	321 404, 889 371, 812
		K	
lafrancesco M. Ibrahim S. Ingels A. Ingham E. Iqbal Y.H. Irons J. Isalska B. Iyer S. Izgi C.	356, 363, 841, 842, 843, 844, 845, 846 541 862 326 628 234 538, 902 808 359	Kaarne M. Kadlec J. Kalamanathan Kalkat M. Kamalanathan Kar A.	171, 433, 434, 527, 528, 531, 804, 828, 837, 850, 855, 858 K. 409, 415, 832 231
J		Keenan D.J.	262, 839
Jadoon M.A. Jafarzadeh F. Jahangiri M. Jakeman A. Jakobsen CJ. Jarman J.W. Jarral O.A. Jarvis M.	890, 891 372 236, 243, 302, 312, 316, 340, 346, 609, 809 539 87 537 255, 602	Kefaloyannis E. Kelly T. Kendall J. Kennall S. Kennedy T. Kennon S. Kenny L.	403, 414, 425, 450, 811, 884 829 114, 896 99, 333, 338, 502, 507 372 237, 238 333

			Author Index
Khan A.	887	Laflamme M.	320
Khan H.	847, 848	Lall K.S.	865
Khan K.	26, 333, 335	Lam F.	814
Khan S.	632	Landoni G.	103
Khurana A.	233	Lang P.	422
Kiani S.	726	Lang S.	429
Kidher E.	602	Lang-Lazdunski	L. 901
Kilgarrif S.	873	Langanay T.	719
Kinsella J.	211, 442	Langley S.R.	316
Kirk A.	211, 442, 444	Lau G.	201
Kirk N.	253	Lawler L.P.	873
Kirmani B.H.	202, 223,	Lawrence D.	632
	254, 306	Le Tulzo Y.	719
Klein A.A.	135, 221,	Lee Jeong KJ.	821
	229, 234,	Lees B.	351
	244, 808	Leguerrier A.	719, 727, 862
Klepetko W.	12, 173	Lelong B.	862
Klimatsidas M.	444	Lemma M.	39, 76
Klvacek A.	802	Leslie R.A.	402, 415, 917
Knipe M.	357	Lewin M.	521
Knowles A.	309, 334, 610	Lewis C.	718
Kolh P.	62	Lewis M.	209, 214, 959
Kolvekar S.	632	Ley J.	515
Komlo C.M.	910	Lim D.	852
Konecny J.	802	Lim E.	5, 213, 421,
Konstantinou C	868		423, 428, 446
Konstantins I.	541	Lim S.	723
Korelidis G.	404	Lin H.	224
Kornaszewska l	И.	Livesey S.	816, 859
	418, 437, 952	Lizotte D.	508
Kotidis K.	815	Lloyd C.	228, 232,
Kourliouros A.	347, 818, 835		233, 822, 871
Krishnadas R.	409, 415, 830	Loganathan K.	805
Krishnamoorth	y B. 209, 536,	Lomivorotov V.	93, 345, 634
	538, 541, 902	Longe A.	824
Krysiak P.	413	Lonsky V.	802
Kuduvalli M.	313, 322,	Lopez-Marco A.	872, 876,
	369, 883, 896	-	888, 963
Kumar P.	303, 304,	Lotto A.	759
	434, 850,	Loubani M.	222, 314,
	860, 872,		324, 410,
	874, 963		534, 626,
Kunst G.	89		711, 815,
Kuo J.	366, 823, 827		861, 881,
Kupferschmid I	• •		007 000

1100 51	500, 025, 02,		001,001,
Kupferschmid J	. 754		897, 908
Kuppurao L.N.	836	Love S.M.	445
Kuravelli S.	246	Lu J.	912
Kyungjin L.J.	417	Lucchese G.	203, 622
		Luciano G.	213
L		Luckraz H.	506
Ladas G.	421	Lynch M.	892
Ladwiniec A.	329	Lyon K.	504
Eddwinice / l.	525	Lysaght J.	441
	SC	TS - ACTA Joint I	Meeting 2015 147

I ∧	1	Mcgrady J.	803
Macfie A.	211, 442	Mcguigan J.	440, 894,
Macgowan G.	726		964, 965
Macnab A.	184	Mcguinness J.	829, 886
Mahendran K.	824, 895	Mckenna M.	715
Mahiout F.	537	Mclean L. Mcleod T.	222 172
Mahmood H.	360	Mcmanus K.	401, 436, 864
Mahmood N.	827	Mcshane J.	401, 430, 804
Majewski A.	879	Mead J.	535
Makam H.	201	Mediratta N.	445, 525,
Malagon I.	413	inculated in	529, 530
Malik A.	632	Meessala D.K.	820
Malledant Y.	719	Mehta D.	876
Malvindi P.	239	Meirson T.	350
Manickavasaga		Melfi F.	7, 9, 451
Manion G.	531	Melhuish S.	871
Manoley I. Marchbank A.	801 831	Mercer S.	247
Marcheix B.	907	Merlo C.	708
Mariscalco G.	368, 885	Mesa-Guzman	
Marshall A.	541	Messenger D.E.	415
Martens S.	362	Mhandu P.	868
Martin D.	621	Michaelson J.	441
Martin R.	756, 757	Midwinter M.	846
Martinez G.	234	Milewicz D.	128, 751
Mascaro J.	118, 356,	Miller C.	42, 54, 117,
	363, 841,	Miller D.	358
	842, 843,	Millner R.	426 303
	844, 845	Mills J.	896
Maselli D.	368, 916	Milton R.	403, 414,
Maskell N.	431	WIIton N.	425, 450,
Massard G.	165, 175		811, 884
Massey J.N.R.	334, 867	Mineo T.	449
Mastrobuoni S.		Mishra P.	97
Mattison S.	836	Miskolczi S.	816, 859
Mayr M.	316, 340	Misra S.	316
Mazer D.	154, 160, 230	Mitchell J.	447, 511,
Mazhar K. Mcalea B.	435 242		836, 903
		Moat N.	30, 240
Mcanulty G. Mccafferty I.	430 363, 843	Moawad N.N.N	. 827, 831, 889
Mccall P.J.	211, 442, 520	Modi A.	859
Mccann G.	44	Modi P.	20, 332, 336
Mccarthy J.	210, 604,	Moffat D.R.	906
	706, 707,	Mohamed H.	321, 323, 367
	712, 892	Mohamed S.	882
Mccorkell S.	227	Mohamed-Ahm	
Mcelnay P.J.	402, 409,		366, 822,
2	446, 805, 852	Mahan K	823, 827, 889
Mcewan C.	518	Mohan K. Mohiaddin B	445
Mcgale N.	809	Mohiaddin R. Mohiyaddin S	359
Mcgovern I.	836	Mohiyaddin S.	728, 904

301 Ni Hici T. 447 Molyneaux M. 409, 415, Nielsen P. 224, 225 832, 917, 918 Nienaber C. 132 Monks J.D. 513, 893 Nikolaidis N. 913 Montarello N. 308 Noble K.A. 855 Moore A. 447, 903 Noirhomme P. 319, 320 Moorigani N. 329, 958 Nolan L. 503 Moris C. 537 Nolke L. 706, 707, Morice A. 626 712, 829, 886 Morson E. 512 Norrish A. 412 Motson R. 41 O Vurgike N. 413 Mowad N. 823 O' Sullivan K.E. 235, 441, 892 Muir A. 332 O'Driscoll C. 712 Muler D. 822 O'Regan E. 441 Murphy AM. 892 Oey I. 878 Murphy G. 158, 224, 225 Orker D. 204, 440 Murphy AM. 892 Oey I. 879 Murphy G. 158, 224, 225 Ohri S.K. 239, 816, Mydin M.I.	Mohr F.	16, 23, 35,	Nguyen A.	238
Monks J.D. 513, 893 Nikolaidis N. 913 Montarello N. 308 Noble K.A. 855 Moore A. 447, 903 Noirhomme P. 319, 320 Moore G. 441 Nolan F. 504, 803 Moorjani N. 329, 958 Nolan L. 503 Moris C. 537 Nolke L. 706, 707, Morice A. 626 712, 829, 886 Morson E. 512 Norrish A. 412 Motmedi S. 804 Nowagike N. 413 Mowad N. 823 O'Sullivan K.E. 235, 441, 892 Muir A. 332 O'Driscoll C. 712 Mugihid K. 321 O'Leary R. 412 Mumford A. 352 O'Regan D. 98 Murmford A. 352 O'Regan D. 98 Murphy AM. 892 Ogilvie E. 221, 229, 234 Murphy G. 158, 224, 225 Ofner D. 204, 440 Murphy G. 158, 224, 225 Ohri S.K. 239, 816, 859 Mydin M.I. 726 837 0gilvie E. 221, 22	Molyneaux M.	409, 415,	Nielsen P.	224, 225
Montarello N. 308 Noble K.A. 855 Moore A. 447, 903 Noirhomme P. 319, 320 Moore G. 441 Nolan F. 504, 803 Moorjani N. 329, 958 Nolan L. 503 Moris C. 537 Nolke L. 706, 707, Morice A. 626 712, 829, 886 Morson E. 512 Norrish A. 412 Motson R. 41 O' Sullivan K.E. 235, 441, 892 Muir A. 332 O'Leary R. 412 Muller D. 822 O'Regan D. 98 Murphy AM. 892 O'Regan D. 98 Murphy G. 158, 224, 225 O'Regan D. 98 Murphy G. 158, 224, 225 O'reigan D. 204, 440 Mury J.G. 873 Ogilvie E. 221, 229, 234 Mydin M.I. 726 Orekoro C. 328 Naidu B. 433, 434, 527, 528, 531, 804, 850, 855, 858, 882 S9, 911 Okiror L. 837 Oklu R. 313, 322, 858, 896 Nair J. 538 Oo A. 134, 208				
Moore A.447, 903Noirhomme P. $319, 320$ Moore G.441Nolan F. $504, 803$ Moorjani N. $329, 958$ Nolan L. 503 Morais C. 537 Nolke L. $706, 707,$ Morice A. 626 $712, 829, 886$ Morson E. 512 Norrish A. 412 Morton D.960Nwaejike N. 413 Motamedi S.804 $0'$ Sullivan K.E. $235, 441, 892$ Muir A. 332 O' Sullivan K.E. $235, 441, 892$ Muir A. 322 O'Regan D. 98 Mumford A. 352 O'Regan D. 98 Murnford A. 352 O'Regan E. 441 Muravar M.166O'Sullivan J.N. 441 Muravar M.186O'sullivan J.N. 441 Muravar M.186O'sullivan J.N. 441 Muray J.G. 873 Oigi Vie E. $221, 229, 234$ Mure H. 705 Okiror L. 837 Muse H. 705 Okiror L. 837 Naidu B. $531, 804,$ $0ig L.P.$ $246, 705$ $828, 837,$ $0o A.$ $134, 208,$ $850, 855,$ $813, 322,$ $369, 373,$ Naik S. 912 $838, 896$ Nair J. 538 $0rens J.$ 708 Narayan P. 353 $0rion E.$ $74, 350, 351$ Narkas A. $168, 416,$ $0rens J.$ 708 Narayan P. $353, 936, 538$ $0rens J.$ 708 Narayan P. $353, 0rion E.$				
Moore G. 441 Nolan F. 504, 803 Moorjani N. 329, 958 Nolan L. 503 Morais C. 537 Nolke L. 706, 707, Morice A. 626 712, 829, 886 Morson E. 512 Norrish A. 412 Motom D. 960 Nwaejike N. 413 Motson R. 41 O' 100 Mowad N. 823 O'Driscoll C. 712, 829, 846 Muir A. 332 O'Driscoll C. 712 Mujahid K. 321 O'Leary R. 412 Munford A. 352 O'Regan D. 98 Murphy G. 158, 224, 225 O'Regan E. 441 Murphy G. 158, 224, 225 Ohri S.K. 239, 816, Mydin M.I. 726 837 Ohri S.K. 239, 816, Mydin M.I. 726 837 Okiror L. 332, 322, Maidu B. 433, 434, Olevano C. 328 313, 322, Maki S. 912 S88, 837, Oo A. 134, 208, Naidu B. 912 S83, 89				
Moorjani N. 329, 958 Nolan L. 503 Morais C. 537 Nolke L. 706, 707, 712, 829, 886 Morson E. 512 Norrish A. 412 Morton D. 960 Nwaejike N. 413 Motamedi S. 804 Norrish A. 412 Motanedi S. 804 O' Sullivan K.E. 235, 441, 892 Muir A. 332 O'Leary R. 412 Muller D. 822 O'Regan D. 98 Mumford A. 352 O'Regan D. 98 Muray J.G. 873 O'gilvie E. 221, 229, 234 Muray J.G. 873 Ogilvie E. 221, 229, 234 Muray J.G. 726 878 Orhi S.K. 239, 816, 859, 911 Naidu B. 433, 434, 527, 528, 0liemy A. 837 Okkiror L. 837 Naidu B. 433, 434, 531, 804, 837, 0o A. 134, 208, 836, 016 333, 322, 858, 836, 016				
Morais C. 537 Noike L. 706, 707, Moris C. 537 Noike L. 712, 829, 886 Morson E. 512 Norrish A. 412 Mottor D. 960 Nwaejike N. 413 Motson R. 41 O 0 Mowad N. 823 O' Sullivan K.E. 235, 441, 892 Muir A. 332 O'Driscoll C. 712 Mujahid K. 321 O'Leary R. 412 Muler D. 822 O'Regan D. 98 Murnford A. 352 O'Regan E. 441 Muravar M. 166 O'Sullivan J.N. 441 Murava J.G. 873 Ofric D. 204, 440 Muray J.G. 873 Ofric D. 204, 440 Muray J.G. 873 Oleyal. 878 Muray J.G. 873 Oleyal. 873 Mydin M.I. 726 Ohri S.K. 239, 816, Mydin M.I. 726 S88, 82 369, 373, Naik S. 912 S88, 829, 911 Okiror L. 837 Naik S.				
Morice A. 626 712, 829, 886 Morson E. 512 Norrish A. 412 Morton D. 960 Nwaejike N. 413 Motamedi S. 804 0 0 Motson R. 41 0 0 Mowad N. 823 0' Sullivan K.E. 235, 441, 892 Muir A. 332 0'Leary R. 412 Muller D. 822 0'Regan D. 98 Murnford A. 352 0'Regan D. 98 Murphy G. 158, 224, 225 0'fner D. 204, 440 Murphy G. 158, 224, 225 0hri S.K. 239, 816, Mydin M.I. 726 859, 911 0kiror L. 857, 911 Naidu B. 433, 434, 0levano C. 328 Mis S. 912 883, 896 0o L. 622 Nakas A. 168, 416, 0ommen K. 720, 721 883, 896 Nait S. 912 883, 896 313, 322, 858, 882 369, 373, Naik S. 912 883, 896 320, 721 883, 896 Nair J.	•			
Morson E. 512 Norrish A. 412 Morton D. 960 Nwaejike N. 413 Motamedi S. 804 Varejike N. 413 Motson R. 41 O Statistical Statist			NOIKE L.	
Morton D. 960 Nwaejike N. 413 Motamedi S. 804 Motson R. 41 Mowad N. 823 O' Sullivan K.E. 235, 441, 892 Muir A. 332 O'Driscoll C. 712 Mujahid K. 321 O'Leary R. 412 Muller D. 822 O'Regan D. 98 Mumford A. 352 O'Regan E. 441 Munavvar M. 166 O'Sullivan J.N. 441 Murphy AM. 892 Oyl. 878 Murphy G. 158, 224, 225 Ohri S.K. 239, 816, Mydin M.I. 726 859, 911 Okiror L. 837 Muse H. 705 Ohri S.K. 239, 816, 859, 911 Naidu B. 433, 434, Olevano C. 328 37 Naidu B. 433, 434, Olevano C. 328 369, 373, Naik S. 912 838, 896 313, 322, Nair J. 538 Oo L. 622 Nakas A. 168, 916 Orems J. 708 Narayan P.			Norrish A	
Motamedi S.804Motson R.41Mowad N.823O' Sullivan K.E.235, 441, 892Muir A.332O' Sullivan K.E.235, 441, 892Muir A.332O' Chriscoll C.712Mujahid K.321O'Leary R.412Muller D.822O'Regan D.98Mumford A.352O'Regan E.441Munavvar M.166O'Sullivan J.N.441Murphy AM.892O'Regan E.204, 440Murphy G.158, 224, 225Ofner D.204, 440Muray J.G.873Ogilvie E.221, 229, 234Muse H.705Ohri S.K.239, 816,Mydin M.I.726859, 911Naidu B.433, 434, 527, 528, 850, 855, 850, 855, 858, 882Olevano C.Siti, 804, Song S5, 828, 837, Song S5, 858, 882369, 373,Naik S.912883, 896Nair J.538Oo L.Saka A.168, 416, 448, 890Oppel U.V.Nanjaiah P.304, 963Orens J.708Narayan P.353Orion E.74, 350, 351Nardella S.368, 916Ostermann M.105Nashef S.629Oswald N.806Nawytou O.217, 319, 320, 356, 841, 842, 844Pacini D.125Narkit J. F.534Pacini D.125Pagano D.631, 843Pacini D.125				
Motson R.41 \bigcirc Mowad N.823O' Sullivan K.E.235, 441, 892Muir A.332O'Driscoll C.712Mujahid K.321O'Leary R.412Muller D.822O'Regan D.98Mumford A.352O'Regan E.441Munavvar M.166O'Sullivan J.N.441Murphy G.158, 224, 225Ofner D.204, 440Murphy G.158, 224, 225Ofner D.204, 440Murphy G.705Ofner D.204, 440Muray J.G.873Ofser D.204, 440Muse H.705Ofkiror L.837Mydin M.I.726Okiror L.837Naidu B.433, 434,Olevano C.328531, 804,Ong L.P.246, 705828, 837,Oo A.134, 208,850, 855,313, 322,858, 882850, 855,313, 322,858, 882369, 373,Naik S.912883, 896Nair J.538Oo L.Akas A.168, 416,Oommen K.Avayan P.353Orion E.Narayan P.353Orion E.Narayan P.353Orion E.Narayan P.353Orion E.Nardella S.368, 916Nashef S.629Nawaytou O.217, 319,320, 356,341, 842, 844Nenekidis I.356, 841, 842, 844Nachit I. F.524			NWdejike N.	15
Mowad N.823O' Sullivan K.E.235, 441, 892Muir A.332O'Driscoll C.712Mujahid K.321O'Leary R.412Muller D.822O'Regan D.98Mumford A.352O'Regan E.441Munavvar M.166O'Sullivan J.N.441Murphy AM.892O'Regan E.441Murphy G.158, 224, 225Ofner D.204, 440Murghy J.G.873Ogilvie E.221, 229, 234Muse H.705Ofner D.204, 440Mydin M.I.726K.239, 816,Mydin M.I.726Kiror L.837Naidu B.433, 434,Olevano C.328527, 528,Oliemy A.813531, 804,Ong L.P.246, 705828, 837,Oo A.134, 208,850, 855,313, 322,858, 882Nair J.538Oo L.622Nakas A.168, 416,Oommen K.720, 721Narayan P.353Orion E.74, 350, 351Narayan P.353Orion E.74, 350, 351Narkel S.629Oswald N.806Nasir A.309, 536, 538Owens A.338, 501 <td></td> <td></td> <td>C</td> <td>)</td>			C)
Muir A. 332 O' D'uniscell C. 233, 441, 832 Mujahid K. 321 O'Driscoll C. 712 Muller D. 822 O'Regan D. 98 Mumford A. 352 O'Regan E. 441 Munavvar M. 166 O'Sullivan J.N. 441 Murphy AM. 892 O'Regan E. 441 Murphy G. 158, 224, 225 O'fner D. 204, 440 Muray J.G. 873 Ogilvie E. 221, 229, 234 Muse H. 705 Ohri S.K. 239, 816, Mydin M.I. 726 859, 911 Okiror L. 837 Naidu B. 433, 434, Olevano C. 328 S27, 528, Oliemy A. 813 531, 804, Ong L.P. 246, 705 828, 837, Oo A. 134, 208, 850, 855, 313, 322, 858, 882 860, 855, 313, 322, 858, 882 369, 373, Naik S. 912 883, 896 Nair J. 538 Oo L. 622 Nakas A. 168, 416, Oommen				
Mujahid K. 321 O'Leary R. 412 Muller D. 822 O'Regan D. 98 Mumford A. 352 O'Regan E. 441 Munavvar M. 166 O'Sullivan J.N. 441 Murphy AM. 892 O'Regan E. 441 Murphy G. 158, 224, 225 Ofner D. 204, 440 Muray J.G. 873 Ogilvie E. 221, 229, 234 Muse H. 705 Ohri S.K. 239, 816, Mydin M.I. 726 859, 911 Okiror L. 837 Naidu B. 433, 434, Olevano C. 328 531, 804, Ong L.P. 246, 705 828, 837, Oo A. 134, 208, 850, 855, 313, 322, 858, 882 369, 373, 883, 896 Naik S. 912 883, 896 833, 896 Nair J. 538 Oo L. 622 Nakas A. 168, 416, Oommen K. 720, 721 448, 890 Oppel U.V. 851 Narayan P. 353 Orion E. 74, 350, 351 Nardella S. 368,				
Muiler D. 822 O'Regan D. 98 Mumford A. 352 O'Regan E. 441 Munavvar M. 166 O'Sullivan J.N. 441 Murphy AM. 892 Oey I. 878 Murphy G. 158, 224, 225 Ofner D. 204, 440 Muray J.G. 873 Ogilvie E. 221, 229, 234 Muse H. 705 Ohri S.K. 239, 816, Mydin M.I. 726 Star Okiror L. 837 Naidu B. 433, 434, Olevano C. 328 527, 528, Oliemy A. 813 531, 804, Ong L.P. 246, 705 828, 837, Oo A. 134, 208, 850, 855, 313, 322, 858, 882 850, 855, 313, 322, 858, 882 369, 373, Naik S. 912 883, 896 Nair J. 538 Oo L. 622 Nakas A. 168, 416, Ommen K. 720, 721 Marayan P. 353 Orion E. 74, 350, 351 Narayan P. 353 Orion E. <t< td=""><td></td><td></td><td></td><td></td></t<>				
Mumford A. 352 O'Regan E. 441 Munavvar M. 166 O'Sullivan J.N. 441 Murphy AM. 892 O'Regan E. 441 Murphy G. 158, 224, 225 Ofner D. 204, 440 Muray J.G. 873 Ofner D. 204, 440 Muse H. 705 Ofner D. 204, 440 Mydin M.I. 726 Ofner D. 204, 440 Naidu B. 433, 434, Olevano C. 328 S27, 528, Oliemy A. 813 531, 804, Ong L.P. 246, 705 828, 837, Oo A. 134, 208, 850, 855, 313, 322, 883, 896 Naik S. 912 883, 896 Nair J. 538 Oo L. 622 Nakas A. 168, 416, Oppel U.V. 851 Narayan P. 353 Orion E. 74, 350, 351 Narayan P. 353 Orion E. 74, 350, 351 Narayan P. 353 Orion E. 74, 350, 351 Narayan P. 320, 356, Owens A. 338, 501	•			
Munavvar M. 166 O'Sullivan J.N. 441 Murphy AM. 892 Orgen J.N. 873 Murphy G. 158, 224, 225 Ofner D. 204, 440 Muray J.G. 873 Ofner D. 204, 440 Muse H. 705 Ofner D. 204, 440 Muse H. 705 Ohri S.K. 239, 816, Mydin M.I. 726 859, 911 Okiror L. 837 Naidu B. 433, 434, Olevano C. 328 527, 528, Oliemy A. 813 531, 804, Ong L.P. 246, 705 0o A. 134, 208, 850, 855, 313, 322, 858, 882 369, 373, Naik S. 912 883, 896 Nair J. 538 Oo L. 622 Nakas A. 168, 416, Oormen K. 720, 721 Narayan P. 353 Orion E. 74, 350, 351 Narayan P. 353 Ostermann M. 105 Nasir A. 309, 536, 538 Owens A. 338, 501 Nawaytou O. 217, 319, Owston	Mumford A.	352	•	
Murphy AM. 892 Oey I. 878 Murphy G. 158, 224, 225 Ofner D. 204, 440 Murray J.G. 873 Ogilvie E. 221, 229, 234 Muse H. 705 Ohri S.K. 239, 816, Mydin M.I. 726 String and the string and	Munavvar M.	166	-	
Murphy G. 158, 224, 225 Ofner D. 204, 440 Murray J.G. 873 Ogilvie E. 221, 229, 234 Muse H. 705 Ohri S.K. 239, 816, 859, 911 Mydin M.I. 726 Okiror L. 857, 911 Naidu B. 433, 434, 527, 528, 527, 528, 528, 850, 855, 858, 882 Olevano C. 328 Naidu B. 433, 434, 601 Olevano C. 328 Sata, 837, 0o A. 134, 208, 850, 855, 858, 882 369, 373, 883, 896 Naik S. 912 883, 896 Nair J. 538 Oo L. 622 Nakas A. 168, 416, 00ppel U.V. 851 Nanjaiah P. 304, 963 Orens J. 708 Narayan P. 353 Orion E. 74, 350, 351 Nardella S. 368, 916 Ostermann M. 105 Nashef S. 629 Oswald N. 806 Nawaytou O. 217, 319, 320, 356, 841, 842, 844 P P Nenekidis I. 356, 841, 842, 844 Pagano D. 631, 843	Murphy AM.	892		
Murray J.G. 873 Ogilvie E. 221, 229, 234 Muse H. 705 Ohri S.K. 239, 816, 859, 911 Mydin M.I. 726 Okiror L. 837 Naidu B. 433, 434, 527, 528, 527, 528, 531, 804, 850, 855, 828, 837, 858, 882 Olevano C. 328 Naik S. 912 Oo A. 134, 208, 313, 322, 858, 882 369, 373, 838, 896 Nair J. 538 Oo L. 622 833, 896 Nair J. 538 Oo L. 622 Nakas A. 168, 416, 448, 890 Oppel U.V. 851 Narayan P. 353 Orion E. 74, 350, 351 Narayan P. 353 Orion E. 74, 350, 351 Nashef S. 629 Oswald N. 806 Nasir A. 309, 536, 538 Owens A. 338, 501 Nawaytou O. 217, 319, 320, 356, 841, 842, 844 Pacini D. 125 Nanekidis I. 356, 841, 842, 844 Pacini D. 125 Pagano D. 631, 843 93 93 93	Murphy G.	158, 224, 225		
Muse H. 705 Ohri S.K. 239, 816, Mydin M.I. 726 Okiror L. 859, 911 N Okiror L. 837 Naidu B. 433, 434, Olevano C. 328 527, 528, Oliemy A. 813 531, 804, Ong L.P. 246, 705 828, 837, Oo A. 134, 208, 850, 855, 313, 322, 858, 882 369, 373, Naik S. 912 883, 896 Nair J. 538 Oo L. 622 Nakas A. 168, 416, Oppel U.V. 851 Nanjaiah P. 304, 963 Orrens J. 708 Narayan P. 353 Orion E. 74, 350, 351 Nardella S. 368, 916 Ostermann M. 105 Nashef S. 629 Owston M.S. 507 Nawaytou O. 217, 319, 320, 356, 841, 842, 844 Nenekidis I. 356, 841, Pacini D. 125 Pagano D. 631, 843	Murray J.G.	873		
Mydin M.I. 726 859, 911 Naidu B. 433, 434, Okiror L. 837 Naidu B. 433, 434, Olevano C. 328 527, 528, Oliemy A. 813 531, 804, Ong L.P. 246, 705 828, 837, Oo A. 134, 208, 850, 855, 313, 322, 858, 882 369, 373, Naik S. 912 883, 896 Nair J. 538 Oo L. 622 Nakas A. 168, 416, Oommen K. 720, 721 Marayan P. 353 Orion E. 74, 350, 351 Narayan P. 353 Orion E. 74, 350, 351 Nashef S. 629 Oswald N. 806 Nasir A. 309, 536, 538 Owens A. 338, 501 Nawaytou O. 217, 319, Owston M.S. 507 320, 356, 841, 842, 844 Pacini D. 125 Pagano D. 631, 843	Muse H.	705	5	
N Oklu R. 316 Naidu B. 433, 434, 527, 528, 527, 528, 531, 804, 853, 804, 850, 855, 828, 837, 0o A. Olevano C. 328 Naidu B. 527, 528, 531, 804, 850, 855, 828, 837, 0o A. Ong L.P. 246, 705 Naik S. 912 313, 322, 858, 882 369, 373, 369, 373, 883, 896 Naik S. 912 883, 896 Nair J. 538 Oo L. 622 Nakas A. 168, 416, 448, 890 Oppel U.V. 851 Nanjaiah P. 304, 963 Orens J. 708 Narayan P. 353 Orion E. 74, 350, 351 Nashef S. 629 Oswald N. 806 Nasir A. 309, 536, 538 Owens A. 338, 501 Nawaytou O. 217, 319, 320, 356, 841, 842, 844 Pacini D. 125 Nanekidis I. 356, 841, 842, 844 Pacini D. 125 Pagano D. 631, 843 531, 843	Mydin M.I.	726		
Naidu B. 433, 434, Olevano C. 328 527, 528, Oliemy A. 813 531, 804, Ong L.P. 246, 705 828, 837, Oo A. 134, 208, 850, 855, 313, 322, 858, 882 369, 373, Naik S. 912 883, 896 Nair J. 538 Oo L. 622 Nakas A. 168, 416, Oommen K. 720, 721 Marayan P. 353 Orion E. 74, 350, 351 Narayan P. 356, 916 Ostermann M. 105 Nashef S. 629 Oswald N. 806 Nasir A. 309, 536, 538 Owens A. 338, 501 Nawaytou O. 217, 319, Owston M.S. 507 320, 356, 841, 842, 844 Pacini D. 125 Nenekidis I. 356, 841, Pacini D. 125 Pagano D. 631, 843			Okiror L.	837
527, 528, Oliemy A. 813 531, 804, Ong L.P. 246, 705 828, 837, Oo A. 134, 208, 850, 855, 313, 322, 858, 882 369, 373, Naik S. 912 883, 896 Nair J. 538 Oo L. 622 Nakas A. 168, 416, Oommen K. 720, 721 448, 890 Oppel U.V. 851 Nanjaiah P. 304, 963 Orens J. 708 Narayan P. 353 Orion E. 74, 350, 351 Nashef S. 629 Oswald N. 806 Nasir A. 309, 536, 538 Owens A. 338, 501 Nawaytou O. 217, 319, Owston M.S. 507 320, 356, 841, 842, 844 Pacini D. 125 Nenekidis I. 356, 841, Pacini D. 125 Nachitt I. F 524 Pacini D. 631, 843		4	Oklu R.	316
531, 804, Ong L.P. 246, 705 828, 837, Oo A. 134, 208, 850, 855, 313, 322, 858, 882 369, 373, Naik S. 912 883, 896 Nair J. 538 Oo L. 622 Nakas A. 168, 416, Oormen K. 720, 721 448, 890 Oppel U.V. 851 Nanjaiah P. 304, 963 Orens J. 708 Narayan P. 353 Orion E. 74, 350, 351 Nashef S. 629 Oswald N. 806 Nasir A. 309, 536, 538 Owens A. 338, 501 Nawaytou O. 217, 319, Owston M.S. 507 320, 356, 841, 842, 844 Pacini D. 125 Nenekidis I. 356, 841, Pacini D. 125 Nashit J. F 524 Pacini D. 631, 843	Naidu B.			
828, 837, 850, 855, 858, 882 Oo A. 134, 208, 313, 322, 369, 373, Naik S. 912 883, 896 Nair J. 538 Oo L. 622 Nakas A. 168, 416, 448, 890 Oppel U.V. 851 Nanjaiah P. 304, 963 Orens J. 708 Narayan P. 353 Orion E. 74, 350, 351 Nashef S. 629 Oswald N. 806 Nasir A. 309, 536, 538 Owens A. 338, 501 Nawaytou O. 217, 319, 320, 356, 841, 842, 844 Pacini D. 125 Pagano D. Nenekidis I. 356, 841, 842, 844 Pacini D. 125 Pagano D. 631, 843			•	
850, 855, 313, 322, 858, 882 369, 373, Naik S. 912 883, 896 Nair J. 538 Oo L. 622 Nakas A. 168, 416, Oommen K. 720, 721 448, 890 Oppel U.V. 851 Nanjaiah P. 304, 963 Orens J. 708 Narayan P. 353 Orion E. 74, 350, 351 Nashef S. 629 Oswald N. 806 Nasir A. 309, 536, 538 Owens A. 338, 501 Nawaytou O. 217, 319, Owston M.S. 507 320, 356, 841, 842, 844 Pacini D. 125 Nenekidis I. 356, 841, Pacini D. 125 Pagano D. 631, 843 Pacini D. 125			•	
858, 882 369, 373, Naik S. 912 883, 896 Nair J. 538 Oo L. 622 Nakas A. 168, 416, Oommen K. 720, 721 448, 890 Oppel U.V. 851 Nanjaiah P. 304, 963 Orens J. 708 Narayan P. 353 Orion E. 74, 350, 351 Nardella S. 368, 916 Ostermann M. 105 Nashef S. 629 Oswald N. 806 Nasir A. 309, 536, 538 Owens A. 338, 501 Nawaytou O. 217, 319, Owston M.S. 507 320, 356, 841, 842, 844 Pacini D. 125 Nenekidis I. 356, 841, Pagano D. 631, 843			Oo A.	
Naik S. 912 883, 896 Nair J. 538 Oo L. 622 Nakas A. 168, 416, Oommen K. 720, 721 448, 890 Oppel U.V. 851 Nanjaiah P. 304, 963 Orens J. 708 Narayan P. 353 Orion E. 74, 350, 351 Nardella S. 368, 916 Ostermann M. 105 Nashef S. 629 Oswald N. 806 Nasir A. 309, 536, 538 Owens A. 338, 501 Nawaytou O. 217, 319, Owston M.S. 507 320, 356, 841, 842, 844 Pacini D. 125 Nenekidis I. 356, 841, Pacini D. 125 Pagano D. 631, 843 Pagano D. 631, 843				
Nair J. 538 Oo L. 622 Nakas A. 168, 416, Oommen K. 720, 721 448, 890 Oppel U.V. 851 Nanjaiah P. 304, 963 Orens J. 708 Narayan P. 353 Orion E. 74, 350, 351 Nardella S. 368, 916 Ostermann M. 105 Nashef S. 629 Oswald N. 806 Nasir A. 309, 536, 538 Owens A. 338, 501 Nawaytou O. 217, 319, Owston M.S. 507 320, 356, 841, 842, 844 Pacini D. 125 Nenekidis I. 356, 841, Pacini D. 125 Pagano D. 631, 843 Pacini D. 125		-		
Nakas A. 168, 416, 448, 890 Oommen K. 720, 721 Nanjaiah P. 304, 963 Orens J. 708 Narayan P. 353 Orion E. 74, 350, 351 Nardella S. 368, 916 Ostermann M. 105 Nashef S. 629 Oswald N. 806 Nasir A. 309, 536, 538 Owens A. 338, 501 Nawaytou O. 217, 319, 320, 356, 841, 842, 844 Owston M.S. 507 Nenekidis I. 356, 841, 842, 844 Pacini D. 125 Nashith J. F. 524 Pagano D. 631, 843				
448, 890 Oppel U.V. 851 Nanjaiah P. 304, 963 Orens J. 708 Narayan P. 353 Orion E. 74, 350, 351 Nardella S. 368, 916 Ostermann M. 105 Nashef S. 629 Oswald N. 806 Nasir A. 309, 536, 538 Owens A. 338, 501 Nawaytou O. 217, 319, Owston M.S. 507 320, 356, 841, 842, 844 P 125 Nenekidis I. 356, 841, Pagano D. 631, 843				
Nanjaiah P. 304, 963 Orens J. 708 Narayan P. 353 Orion E. 74, 350, 351 Nardella S. 368, 916 Ostermann M. 105 Nashef S. 629 Oswald N. 806 Nasir A. 309, 536, 538 Owens A. 338, 501 Nawaytou O. 217, 319, Owston M.S. 507 S20, 356, 841, 842, 844 P Nenekidis I. 356, 841, Pacini D. 125 Nashit J. F. 524 631, 843	Nakas A.			
Narayan P. 353 Orion E. 74, 350, 351 Nardella S. 368, 916 Ostermann M. 105 Nashef S. 629 Oswald N. 806 Nasir A. 309, 536, 538 Owens A. 338, 501 Nawaytou O. 217, 319, Owston M.S. 507 Nenekidis I. 356, 841, Pacini D. 125 Nashit J. F. 524 Pagano D. 631, 843	Nanjajah P	-	• •	
Nardella S. 368, 916 Ostermann M. 105 Nashef S. 629 Oswald N. 806 Nasir A. 309, 536, 538 Owens A. 338, 501 Nawaytou O. 217, 319, Owston M.S. 507 320, 356, 841, 842, 844 P Nenekidis I. 356, 841, Pacini D. 125 Nashit J. F. 524 Pagano D. 631, 843	•	-		
Nashef S. 629 Oswald N. 806 Nasir A. 309, 536, 538 Owens A. 338, 501 Nawaytou O. 217, 319, Owston M.S. 507 320, 356, 841, 842, 844 P Nenekidis I. 356, 841, Pacini D. 125 842, 844 Pagano D. 631, 843	•			
Nasir A. 309, 536, 538 Owens A. 338, 501 Nawaytou O. 217, 319, Owston M.S. 507 320, 356, 841, 842, 844 P Nenekidis I. 356, 841, Pacini D. 125 842, 844 Pagano D. 631, 843				
Nawaytou O. 217, 319, 320, 356, 841, 842, 844 Owston M.S. 507 Nenekidis I. 356, 841, 842, 844 P Nachitt I. 56, 841, 842, 844 Pacini D. 125 Pagano D. 631, 843				
320, 356, 841, 842, 844 P Nenekidis I. 356, 841, Pacini D. 125 842, 844 Pagano D. 631, 843	Nawaytou O.		Owston M.S.	
Nenekidis I. 356, 841, Pacini D. 125 842, 844 Pagano D. 631, 843	-			
842, 844 Pagano D. 631, 843		841, 842, 844	P	
842, 844 Pagano D. 631, 843	Nenekidis I.		Pacini D.	125
		842, 844		
rage N.D. 445, 525,	Nesbitt L.F.	524	Page R.D.	445, 525,
Netuka I. 730 529, 530, 972		730	-	
Newby A. 70 Paik A. 419, 448, 878	Newby A.			
Newman S. 809 Palmer K. 27, 332, 336	•	70		

Palmeri C. Pandey R. Pandrangi R. Pannu A.Y. Papachristofi C Papagiannopol	ulos K. 1, 403, 414, 425,	Poon S.S. Popat S. Porter R. Potier D. Poullis M. Pousios D.	360, 883 169 703 316 445, 525, 529, 530 239	
Papandreou C. Papesso F. Para M. Paramasivan C. Parameshwar J Parry A. Parry G. Patel A.	885 907 505 . 718 755, 756, 757 705 828	Povey H. Power S. Prabhu M. Prasad S. Prathiba B. Proli C. Puchakayala M Punjabi P. Purohit M.	329, 629 349 705 231, 817 439 213, 421, 423, 428 371 53, 866 349, 867	
Patel H. Patel N.	408 224, 350,	C)	
Fater N.	224, 350, 351, 352, 605, 853, 856	Qadri S.S.A.	410, 815, 897, 908	1
Patel R. Patni R. Patrick D. Patvardhan C. Peek G. Pelella G. Pepper J.	56 232, 728, 904 816 704 759 759, 761 33, 80, 120, 249, 250, 359	Quarterman C. Quasim I. Quax P. Quigley J. Quinn D. Qureshi R. Qureshi S.H.	•	54
Perier P.	22, 337	R		
Perikleous P. Perrino A. Persaud-Rai B. Pessotto R. Petersen R. Petrella F. Petrou M.	423, 428 611, 618 539 231 2, 177, 411 407 321, 323, 359, 367	Rabl C. Rahamim J. Rahman I. Rahman I.A. Rahman N. Raja S.G. Rajakaruna C.	440 889 805 840 447, 880, 9 347, 835 961	03
Petsa A. Pettengell C. Pettit S. Pfeiffer S. Pherwani A. Pillay T. Pilling J.	919 255 718 37, 307, 310 814 303 439	Rajesh P. Rajnish R.K.	433, 434, 527, 528, 531, 804, 806, 828, 837, 855, 858, 882 867	
Pinho-Gomes A		Raman G.	445	
Pippa L. Pirone F. Pisano C. Podila S.R.	x-C. 880 850 203, 308, 899 364, 365, 760 851	Rammohan K. Rammohanc K. Ranasinghe A.	356, 363, 841, 842,	15
Pirone F. Pisano C.	850 203, 308, 899 364, 365, 760	Rammohanc K.	429 356, 363,	45

536, 541 Ranucci M. 145, 206 Ruel M. 38, 68 Rao J. 408 Ruggieri V.G. 719 Rasburn N. Ruvolo G. 405, 409, 364, 365, 760 415, 832 Ryan E. 892 Rashwan O. 245 S RassI D. 877 Rathinam S. 890, 891, 958 Sabik J. 63, 66, 75, Ratnasingham J. 111 315, 354 Raubenheimer H. 213, Sadeque S.A.A. 859 421, 423, 428 Salaunkey K. 718 224 Ray P. Saleem M. 912 Ray S. 186 Salhiyyah K. 816 Raza A. 870 Salimin L. 822 Read M.J. 534 Salmasi M.Y. 330 Redmond J.M. 829, 886 Sancho E. 372 Redmond K. 706, 707, Sander M. 101, 620 712, 873 Sandhu G. 170 Redwood S. 203, 899 Sandri A. 403, 884 Reeves B.C. 352 Santarpino G. 307, 362 Reeves S. 183, 615 802 Santavy P. Regesta T. 362 Santise G. 368, 916 Rehman S.M. 351, 911 Santos Sousa H. 440 Reshat S. 237 Saravanan P. 242, 309, Revest M. 727 334, 610 Reynolds J.V. 441 Sarkar K. 353 Riaz I. 314 Sastry P. 519 Richards R. 887 Satur C. 435 Richards T. 139, 221, 229 Saunders H. 241, 514 Richeldi L. 870 Saunders T. 435 Riches T. 871 Scarci M. 808, 824 896 Ridgway T. Scawn N. 95 Ridley P. 303 Schmidt M. 702 Riley P. 363, 843 Schueler S. 726 Rizvi S.I.A. 869 Schweigert M. 204, 440 910 Robb D. Segurado R. 235 Roberts N. 632 Senanayake E. 631, 846 Robinson H. 501 Sepehripour A.H. Robinson N. 726 865, 866, 955 Robinson P. 426 Shackcloth M. 445, 525, Rocco G. 4, 178 529, 530 Rochon M. 537, 539 Shah A. 706, 708 Rodden D. 854 Shah P. 181 Roncalli J. 907 Shah R. 209, 413 Rooney S. 846 Sharabiani M. 605, 856 Rose D. 914, 915 Sharkey A.J. 416, 419, Rouault P. 727, 862 448, 878 227, 303 Roxburgh J. Sharma N. 541 Roysam C. 716 Sharma S. 439 Royse C. 79, 185, 617 Sharma S.S. 438 Rozario C. 601 Sharma V. 609 Rubay J. 319, 320 Shaw M. 208, 254,

Rubens M.

Rankin T.

359

Shaw S. Shedden L. Sheikh A. Sheill G.F. Shelley B. Sherif M. Sidhu J.	322, 336, 369, 372, 373, 857, 906 720, 721 213 632 875 211, 442 251, 851 628	Stoughton J. Strange J. Sudarshan C.D. Sudarshan G.T. Sudlow A. Sullo N. Suresh V. Szentgyorgi L. Szeto W.Y.	
Simek M.	802	Т	•
Simon A.R.	708, 729	Taddeo C.	322
Simpson W.	241, 610	Taggart D.P.	522 59, 67, 83,
Sirch J.	307	laggart D.I.	350, 351, 960
Sivaraman V.	628	Taghavi Azar Sh	
Skroblin P.	316		755, 853
Slight R.	424, 921	Tahir Z.	728, 840, 904
Smelt J.	609	Takkenberg J.	46
Smith R.A.	628	Taleb K.	430
Snee M.	180	Tan C.	430
Socci L.	408	Tang A.	601
Solari S.	320	Tchanturia K.	355
Solymosi N.	204, 440	Tcherveniakov I	
Song F.	446		811, 898, 900
Soni M.	233, 366,	Teh E.	830
Sonna G	728, 827, 904	Templin A.	533
Soppa G. Sorenson D.	302, 809 817	Tenconi S.	416
Southey D.	506	Tennant D.	631
Souza D.	81	Tentzeris V.	414, 811,
Spaggiari L.	407	Towary	884, 900 801
Spain M.	875	Tewary A. Thachil J.	891 152
Speggiorin S.	759	Theologou T.	313, 322,
Speziale G.	362	meologou I.	332, 883
Srinivasan L.	820	Thomas D.	708
Sritharen Y.	829	Thomas H.	708
Srivastava V.	309, 338, 349	Thomas R.	708
Stables R.	896	Thompson E.	705
Stamenkovic S.	424, 819, 921	Thomson R.E.	826
Stavroulias D.	880, 903	Thomson R.J.	534
Steeds R.	614	Thorne S.	625
Steen S.	722	Thorpe J.A.	879
Stein H.J.	204, 440	Tikka T.	433, 531
Steriovsky A.	802	Timbrell D.	243
Steyn R.	433, 434,	Tiyenga T.	849
	527, 528,	Toker A.	8, 10, 164
	531, 804, 806, 828,	Toolan C.	220, 761, 763
	837, 855, 858	Torella D.	313
Stickley J.	758	Treasure T.	355, 359,
Stoica S.C.	755, 756, 758	Treharne G.D.	422, 427, 449
Stott M.C.	311	rienarne G.D.	813
-			

Tsang G. 239, 816, W 859, 911 718 Wagner F. 100 876 Tymko R. Walker A. 241, 514, 535, 887 U Walker C. 836 Uddin J. 891 Walker D. 857 Umakumar K. 306 Walker N. 813 Unsworth-White J. 250, 366, Walker W. 426 823, 827, Wallace K. 705 840, 967 Waller D. 182, 416, Uppal R. 346, 865 419, 448, Uren N. 231 709, 878, 890 Uzzaman M. 308 Walthew A. 525, 529, 530 Waring C. 313 V Waterworth P.D. 536, 902 Watkins C. 506 Vaga R. 890 Watkins M.T. 316 Vahanian A. 29, 47 Watson W.R.G. 210, 604 419, 448, 703 Webb C. 350, 351 Valchanov K. 718 Webb G. 228 Valencia O. 236, 243 Wells F. 17, 52, 57, Vallabhajosyula P. 910 895 Van Besouw J.-P. 259 Weltert L. 368 Van Leuven M. 417, 951 Wendler O. 133, 818, Van Schil P. 14, 167 847, 848 Van Tornout F. 417, 951 West D. 402, 409, Van-Loo M.A. 348, 502 415, 805, Vanoverschelde J.L. 31, 830, 852, 45 953, 954, 971 Varela G. 174, 420 148, 250, Westaby S. Vaughan P. 219, 418, 255, 717 437, 952, 953 Weston C. 860 Velissaris T. 239, 816 Whatley L. 516 Venkateswaran R. 147, 538, Whitaker D. 248 540, 720, White R.W. 252, 338, 721, 902 348, 502 Venugopal P. 761, 763 Whiteley J. 336, 762, 905 Verhoye J.-P. 212, 719, 862 Whitlock P.R. 881, 897 Verney C. 371 Wilby A. 887 Vezzosi M. 845 Will M. 426 Vincent J.-L. 619 Williams A. 855 340 Viviano A. Williams B. 242 Vlachou C. 243 Williams D. 539 307 Williams R.J. 254, 306, 857 330 Vohra H. Williams S.G. 720, 721 Von Heymann C. 137, 226 Williamson T.A. 517 Von Oppell C. 245 Wilson K. 203, 899 Von Oppell U. 876

Vorkas P.A.

Vozza A.P.

Vuylsteke A.

Trimarchi S.

Tristan Z.

Troubil M.

Tsui S.

Vaja R.

Vogt F.

121, 129

705

802

339

819

612, 718

Wilson R.	804
Wiltshire M.	224
Winslow L.	194
Witts S.	601
Wolf A.	757
Wong K.	865
Wood A.	707
Woods A.	726
Woolhouse I.	973
Woolley S.	445, 525,
	529, 530
Wozniak M.	224, 225
Wrightson N.	726
Wu D.	817
Wu Q.	341

Υ Yadav R. 351, 537 Yan T. 119, 131, 370 Yankulov A. 440 Yap J. 122, 632 Yasin M. 237 Yates M.T. 346 Yellon D. 632 Yin X. 316, 340 538, 708, Yonan N. 720, 721, 902 Youhana A. 872, 888, 963 Younes R.N. 427 Young C. 32, 203, 257, 303, 308, 899 Young R.L. 402 Youssefi P. 243 7

-	
Za T.	404, 904
Zacharias J.	25, 82, 242,
	309, 334,
	349, 610,
	914, 915
Zaidi A.	872
Zakeri R.	408
Zakkar M.	318
Zampetaki A.	340
Zeinah H.	887
Zuckermann A.	725

Exhibition List and Plan

List of Exhibitors - Alphabetical	156
List of Exhibitors - Stand Number order	158
Exhibition Plan	160

List of Exhibitors - Alphabetical

Stand Number

Company

ACSA	Exchange Foyer
Advancis Surgical	39
Aquilant Endoscopy	2
AV Abbott	1
B.Braun	42, 43
Baxter	26
Calmedical Ltd	8b
Cardiac Advanced Life Support	28
Cardiac Services Ltd	52
CardioSolutions	13,14,15,16,17,18
Care Fusion	7a, 46
CLS Surgical Ltd + FEHLING Instruments	41
Covidien	33
CryoLife	34
Deltex Medical	55
Dendrite	12
Dot Medical Ltd	42a
Edwards	54
Emmat Medical Ltd	10
ESTS	Exchange Foyer
ETTAA (effective treatments for	
thoracic aortic aneurysm)	Exchange Foyer
Eusa Pharma	29
Fisher & Paykel Healthcare	9
Fukuda Denshi UK	9a
G&N	38
GBUK Healthcare	23
Haemonetics Ltd	31a
Healthcare 21	56
Heart Valve Voice	Exchange Foyer
HeartWare	37

Stand Number

Company

ICNARC	Exchange Foyer
Johnson & Johnson	44, 45, 48, 49 & 50
Karl Storz Endoscopy (UK) Ltd	3
Lynton Lasers/KLS Martin	30 & 31
Lemon Chase	8a
LiDCO Ltd	38a
Maquet	52a & 53
Medela	36
Medistim	51
Medtronic	6
Medxpert	55A
Mitsubishi Pharma Tanabe Europe	8aa
P3 Medical Ltd	40
Philips	27
Piersons Surgical	Exchange Foyer
Pneumrx	5
POSTHORAX	39a
Pulmonx	47
Qualitech Healthcare	22a
R & D Surgical	35
Roche Diagnostics UK	4
SIEMENS	24 & 25
Smith & Nephew	7b
Sorin	22
St Jude	19
Terumo-Europe	11
Vascutek	32
Vygon (UK) Ltd	21
Wisepress	Exchange Foyer
Wisepress York Medical Technologies Ltd.	Exchange Foyer 20

21 22a

22

23

26

27 28

29

31a

32

33

30 & 31

24 & 25

List of Exhibitors - Stand Nos

Company
AV Abbott
Aquilant Endoscopy
Karl Storz Endoscopy (UK) Ltd.
Roche Diagnostics UK
Pneumrx
Medtronic
Care Fusion
Smith & Nephew
Lemon Chase
Mitsubishi Pharma Tanabe Europe
Calmedical Ltd
Fukuda Denshi UK
Fisher & Paykel Healthcare
Emmat Medical Ltd
Terumo-Europe
Dendrite
CardioSolutions
St Jude
York Medical Technologies Ltd.

Vygon (UK) Ltd

GBUK Healthcare

Sorin

SIEMENS

Eusa Pharma

Vascutek

Covidien

Haemonetics Ltd

Baxter Philips

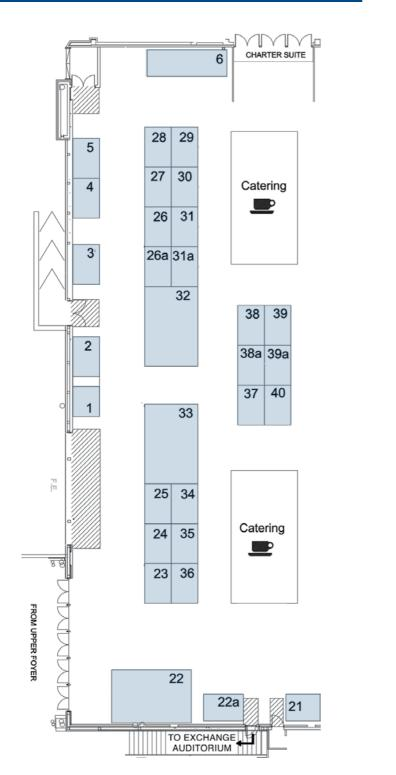
Qualitech Healthcare

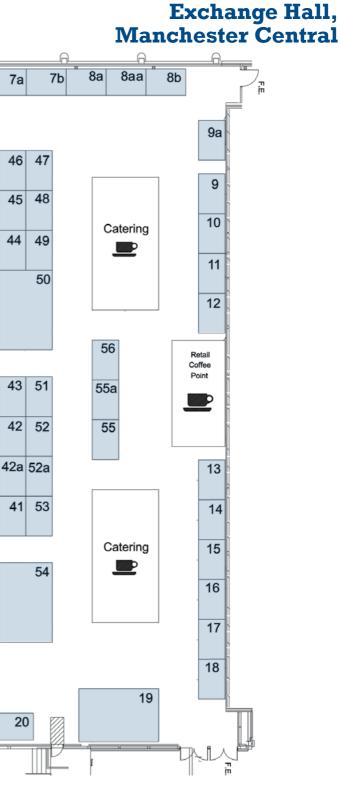
Cardiac Advanced Life Support

Lynton Lasers/KLS Martin

Stand Number	Company
34	CryoLife
35	R & D Surgical
36	Medela
37	HeartWare
38a	LiDCO Ltd
38	G&N
39	Advancis Surgical
39a	POSTHORAX
40	P3 Medical Ltd
41	CLS Surgical Ltd + FEHLING Instruments
42a	Dot Medical Ltd
42:43	B.Braun
44, 45, 48, 49 & 50	Johnson & Johnson
46	Care Fusion
47	Pulmonx
51	Medistim
52	Cardiac Services Ltd
52a & 53	Maquet
54	Edwards
55	Deltex Medical
55A	Medxpert
56	Healthcare 21
Upper Exchange Foyer	ACSA
Upper Exchange Foyer	ESTS
Upper Exchange Foyer	ETTAA (effective treatments for thoracic aortic aneurysm)
Upper Exchange Foyer	Heart Valve Voice
Upper Exchange Foyer	ICNARC
Upper Exchange Foyer	Piersons Surgical
Upper Exchange Foyer	Wisepress

Exhibition Plan





Exhibition Catalogue

ACSA

The Association of Cardiothoracic Surgical Assistants (ACSA) is a professional body formed



Exchange Foyer

in 1997 in the United Kingdom. ACSA represents a body of non-medical practitioners: Surgical Care Practitioner, working in cardiothoracic surgery, performing a range of skilled interventions. ACSA supports its members by providing educational meetings, discussion forums, and professional advice, have access to a members' forum, archived educational material and members also have access to a dedicated website and generated newsletters. ACSA is affiliated within the Society of Cardiothoracic Surgery, representing members' views and interests within the Society. In conjunction with the Royal College of Surgeons of Edinburgh and the Society of Cardiothoracic Surgery ACSA support in the undertaking of the joint examination for trainee Cardiothoracic Surgical Care Practitioner at the end of 2 year training programme.

Chrissie Birkett - ACSA Secretary/Membership Chair Contact: Secretary@acsa-web.co.uk Website: www.acsa-web.co.uk

Advancis Surgical

Stand 39

Hemosep is designed to recover blood spilled during open-heart surgery and concentrate the blood cells for transfusion back to the patient. The process reduces the volume of donor blood required and the problems associated with transfusion reaction.



The device consists of a blood bag, which employs a chemical sponge technology and a mechanical agitator to concentrate blood sucked from the surgical site or drained from the hearr-lung machine. The separated cells are then returned to the patient by intravenous transfusion.

Clinical trials carried out in the University of Kirikkale and the University Hospital in Ankara, Turkey, used Hemosep in over 100 open-heart surgery operations, the device significantly reduced the need for blood transfusions together with preservation of normal clotting mechanisms and a reduction in the inflammatory reaction often encountered after such surgical procedures. Hemosep provides concentrate of all cell species, including the preservation of platelets, WBC, RBC & clotting residuals. It offers a rapid controllable concentration.

Cell populations	Pre Surgery	Post HemoSep	%Change
White Cell Count	6.71 +/- 0.63	13.8 +/- 1.9	105.6
Platelet Count	198636 +/- 31101	192650 +/- 34906	-3.4
Hematocrit	43.5 +/- 1.9	39.45 +/- 2.1	-9.3
Hemoglobin	12.14 +/-1.51	12.83 +/- 0.85	5.6

Aquilant Endoscopy

Stand 2

Aquilant Endoscopy (formerly known as Imotech Medical) has been providing first class



endoscopy equipment and services to the NHS since 1997.

Aguilant fuses friendly, efficient and flexible customer support with the technical excellence of the high definition Fujifilm product to deliver an unrivalled service in the field of endoscopy. Testimony to our quality and success are longstanding relationships with over 130 major UK hospitals.

Aquilant is proud to be the UK's sole distributor of Fujifilm products. Enormous investment by Fujifilm Japan since the 1990s has seen Fujifilm products remain consistently at the cutting edge of endoscope technology. The introduction of the world's first honeycomb Super CCD instruments in 2004 has been followed up with continual improvements, the latest range of endoscopes offer unparalled true high definition image quality.

The recent addition of the LungPoint[®] virtual bronchoscopy navigation system is an exciting development. The LungPoint[®] system provides real-time guidance with Virtual Bronchoscopic Navigation simultaneously showing the live and virtual views and the path to follow, with navigation accuracy of 3mm.

The business has very solid foundations and superb backing from its membership of UDG Healthcare plc, a €2.2 billion company. UDG Healthcare plc employs over 8,000 people in the UK, Ireland, Western Europe and North America. Please come and visit us at the Aquilant Stand for a live demonstration.

Abbott Vascular

Abbott Vascular, a division of Abbott, is a global leader in cardiac and vascular care with marketleading products and an industryleading pipeline. Headquartered in



Stand 1

Northern California, we are committed to advancing patient care by transforming the treatment of vascular disease through medical device innovations, investments in research and development, and physician training and education.

We offer cutting-edge devices for coronary artery disease, peripheral vascular disease, carotid artery disease and structural heart disease.

UK and Nordics Abbott Laboratories Ltd Abbott House Vanwall Business Park Vanwall Road MAIDENHEAD SL6 4XE www.abbottvascular.com

Baxter

healthcare company that is



known for applying innovative science and technology to develop speciality therapeutics, medical products and services that save and sustain patients' lives.

B Braun

Stand 42, 43

Stand 26

For over 140 years Aesculap, part of B. Braun Medical Ltd, has been at the cutting edge of



surgical instrument design and manufacture. The Aesculap brand is synonymous with producing high guality, precision instruments, used across all specialities within the operating theatre.

The B. Braun ethos of 'Sharing Expertise' extends to surgical instruments, many of which have been designed in conjunction with leading surgeons across the world. Aesculap offer an extensive cardiovascular instrument portfolio including a wide range of high quality precision micro instruments. Available in both traditional stainless steel or lighter titanium, these are designed to provide the cardiac surgeon with delicate yet durable tools that modern surgical techniques demand.

As new surgical procedures evolve, Aesculap is at the forefront of developing innovative instrument solutions to meet these new demands. Our range of Minimum Invasive Valve Surgery Instrumentation and the new EinsteinVision 3D HD camera system are the results of such innovation.

To discuss all of your instrumentation requirements, view and handle our extensive range of micro instruments or

try your skills on our MIVS trainer complete with **our new EinsteinVision 3D HD Camera syste**m, visit the B. Braun Stand at this year's SCTS.

www.bbraun.com www.surgical-instruments.info

CalMedical

Stand 8B

CalMedical Scotland Ltd is a distribution company offering new technologies to



Cardiothoracic Surgeons in the UK. To introduce these techniques and products we are very focused on training and support as well as offering the highest possible quality and flexibility to service evolving surgical practice.

We are based in Duns in Scotland and are the UK distributors for Biomet Inc (Sternal Fixation, Pectus Repair, Chest Wall Reconstruction), nContact Inc (Hybrid AF ablation), Cardiamed Ltd (Mechanical Valves), Gunze Ltd (Reinforcement for Lung Surgery), AutoTissue GmbH (Tissue Patches and Valves) and Starch Medical (Seal Foam Haemostat)

Cardiothoracic Advanced Life Support

Stand 28

STOP PRESS: We are in the process of setting up an e-learning module which will streamline entry into the course and allow for easy recertification.



This highly innovative 2-day course teaches all aspects of the treatment of critically-ill patients post-cardiothoracic surgery. The course features lectures and a manual but the emphasis is on practical training. A mock-up ICU with manikins and theatre equipment is used for cardiac-arrest training, and for the critically-ill surgical patient, manikins with laptop-simulated monitors and one-to-one training is used. We also feature hands-on IABP training, tracheostomy, airway and pacing emergencies, CXR, ECG and blood gas interpretation.

This course is intended for both doctors and nursing staff interested or likely to be involved in the care of the critically ill patient after cardiac surgery. CICU and ward nurses, surgical assistants, nurse practitioners, SHOs and junior registrars have all benefited from attendance on our previous courses. The certificate achieved at the end of the course is recognised by the EACTS, RCS and ERC (European Resuscitation Council). The resuscitation protocols associated with it will soon be ratified by the STS.

Dates for 2015:

Wythenshawe sim centre
Hamburg (with the RCS)April 23rd and 24thHamburg (with the RCS)
Georges Sim centreMay 21st -23rdGeorges Sim centreJune 2015Wythenshawe sim centreNovember 26th and 27thIf you need a full information pack about running a CALScourse at your institution please contactMrs. J. Nelson - Levine
Tel:Tel:07739135076

Email: juliebaldwinsgate@googlemail.com

For further information please contact Joel Dunning: www.joeldunning.co.uk or www.csu-als.com The Old Rectory Crosby Garrett KIRKBY STEPHEN CA17 4PW Tel: +447801548122 You can download the Full EACTS European Guideline for resuscitation here: http://dx.doi.org/10.1016/j. ejcts.2009.01.033 You can download the csu-als handbook at www.lulu.com/ spotlight/cardiacsurgeryadvancedlifesupportcourse

You can also see us on youtube. Click on www.youtube.com/ watch?v=PHgYZDgQJgc

And we have a discussion site on facebook here: http://www. facebook.com/group.php?gid=115765272129&ref=mf

Cardiac Services Ltd

Stand 52

Cardiac Services are the exclusive distributor of Scanlan Instruments in the UK. Since 1921 Scanlan have been committed to the design and manufacture of the highest quality surgical instrumentation. Over 3000 titanium and stainless steel precision instruments including:



- Full line of VATS / MICS thoracoscopic instruments.
- SCANLAN[®] Caliper and MEMORY instruments.
- SCANLAN[®] LEGACY titanium needle holders and forceps.
- Premier[™] Spring Style Micro Scissors.
- Super Cut/Ultra Sharp[®] scissors.
- VASCU-STATT[®] bulldog clamps.
- SuperCut[™] Microsurgical knives.

Cardio Solutions

Cardio Solutions is a British company dedicated to the supply and sales management of Cardiothoracic devices and equipment to the UK health market. Established in 2005, Cardio Solutions has continued to build on relationships within the medical industry to ensure a high quality professional service in the



Stand 13-18

delivery of Cardiothoracic devices, equipment, education and support to NHS staff, Trusts and hospitals.

Our product portfolio encompasses some of the finest innovations in medical technology including St Jude Medical Heart Valves, Conduits and Mitral Repair Rings; AtriCure surgical ablation devices for both concomitant and Stand alone AF procedures; CorMatrix ECM Technology to repair and remodel damaged cardiovascular tissue; Terumo Inc Beating Heart and Endo CABG Surgery; Thoratec Corporation Heartmate II Left Ventricular Assist System; LSI Solutions CorKnot suture tying device for reduced bypass time; Medical Concepts Europe Temporary Pacing Wires and Disposable Patient Cables: A&E Medical Aortic Punches, Sternal Wires including the Double Wire and Temporary Pacing Wires; Praesidia S.r.I FLEXIGRIP Nitinol Sternal Closure Clips; Kimberly ClarkInteguseal Microbial Sealant to reduce surgical site infection in all surgical disciplines; TeDan Surgical Innovations Minimally Invasive Retractor; Wexler Surgical Adult and Paediatric Cardiac Surgery, Thoracic and VATS instruments

For further information please talk to your local representative or contact Cardio Solutions head office on:

Tel:	+44 (0)800 612 80 20
Fax:	+44 (0)800 612 80 30
Email:	customer.services@cardiosolutions.co.uk
Web:	www.cardiosolutions.co.uk

Carefusion

Stand 46

At CareFusion, we are united in our vision to improve the safety and lower the cost of healthcare for generations to



come. Our 16,650 worldwide employees are passionate about healthcare and helping those that deliver it - from the hospital pharmacy to the hospital ward, the operating theatre to the patient bedside.

Our clinically proven product families include Alaris[®] IV pumps, Pyxis[®] automated dispensing and patient identification systems, Rowa[®] automation solutions, AirLife[®], AVEA[®] and LTV series of ventilators and respiratory products, ChloraPrep[®]* skin preparation products, V. Mueller[®] and Snowden-Pencer[™] surgical instruments, Achieve[®], Temno[®] and Jamshidi[®], and the PleurX[™] drainage system.

To make global healthcare better, we partner with our customers to help them improve medication management, lower costs in procedural areas, reduce risk of infection, advance the care of ventilated patients and turn the endless amount of data generated in healthcare into actionable information.

Carefusion IS

Stand 7A

Interventional Specialties

At CareFusion, we are united in our vision to improve the safety and lower the cost of



healthcare for generations to come. Our Interventional Specialties portfolio offers innovative solutions for acute and chronic drainage including the PleurX[®] catheter system for compassionate home-management of recurrent pleural effusion and the Safe-T-Centesis[®] drainage system for thoracentesis.

www.carefusion.co.uk/pleurx

Tel: 0114 268 8880 Fax: 0114 268 8881 CareFusion Interventional Specialties Albreda House Lydgate Lane SHEFFIELD S10 5FH

CLS Surgical & FEHLING Instruments Stand 41

CLS Surgical and FEHLING Instruments will be presenting a wide range of state-of-the-art, German-made instruments for open and minimally invasive cardiac and thoracic surgery. The **"MITHOS"** (Minimally Invasive THOracic System) has been recently



enlarged with even more options for advanced surgical techniques.

We will also be showing for the first time the **TwinStream p-BLV (Pulsatile Bi-Level Ventilation) Ventilator** for treatment of the most difficult to ventilate patients. Please speak to us and arrange a demonstration or trial at your ICU. See also the new perfusion cannula for Antegrade Cerebral Perfusion designed by Prof. Robert di Bartolomeo. Now you don't need to (mis-)use a cardioplegia cannula for this purpose!

Covidien

Stand 33

Covidien recognises the challenges faced in modern day surgery and we continue to develop



positive results for life

innovative products and solutions in response to feedback from our consumers. We strive to improve our portfolio to enable consistent patient outcomes of surgery in Cardiac and Thoracic procedures

Covidien are honoured to partner with the Cardiothoracic surgical community in the development and promotion of best practices, and are proud to develop resources and education programmes.

Please visit Covidien and be introduced to our new extended surgical solutions of Tri-Staple[™] Technology, V-Loc[™] Wound Closure Device, LigaSure[™] Vessel Sealing devices and Sonicion[™] Energy platform.

COVIDIEN, COVIDIEN with logo, Covidien logo and positive results for life are U.S. and/or internationally registered trademarks of Covidien AG. Other brands are trademarks of a Covidien company. 2010. Covidien

Covidien (UK) Commercial Ltd 4500 Parkway WHITELEY Hampshire PO15 7NY Tel: +44 (0)1329 224 000 Fax: +44 (0)1329 224 400

Cryolife

Stand 34

CryoLife Europa Ltd. is a wholly owned subsidiary of CryoLife, Inc., the leader in the processing and distribution of implantable living human tissues for use in cardiovascular, and vascular surgeries. CryoLife deliver a full range of glues, sealants and haemostats, with advanced technologies for all bleeding applications.

BioGlue[®] Surgical Adhesive is used as sealant, adhesive and for tissue reinforcement is clinically proven in over 900,000 procedures and 500 studies. BioGlue is available in 2ml, 5ml and 10ml sizes and a variety of tips so it can be applied in thin films and laparoscopically. PerClot[®], the next generation haemostat, is an adjunctive haemostat for the control of surgical bleeding. PerClot is a natural plant based haemostat that is simple to use and effective. PerClot is available in 1g, 3g, and 5g sizes and with tip lengths for open, laparoscopic or robotic procedures.

BioFoam[®] is a unique sealant haemostat, delivered as a liquid it rapidly expands to form a haemostatic foam that seals tissue and promotes cellular aggregation, for use on Cardiovascular and abdominal parenchymal tissue. BioFoam is available in 2ml and 5ml sizes.

Deltex

Deltex Medical are proud to present its new product range, incorporating:

Deltex

Stand 55

- CASMED® FORE-SIGHT ELITETM

Absolute Tissue Oximeter, providing reliable readings you can trust. The most technically advanced NIRS monitor, providing market leading performance. Monitor cerebral and somatic tissue oxygenation. Use in adult and paediatric patient groups. The evidence base for cerebral oximetry supports its' use in the following applications:-

- CABG and MVR procedures
- Off pump cardiac surgery
- Carotid endartorectomy,
- Aortic arch procedures
- Single lung ventilation thoracic surgery

- CardioQ-ODM+ Oesophageal Doppler Monitoring System Doppler Calibrated Pulse Pressure Waveform Analysis for continuous cardiac output and fluid management guidance for the peri-operative period

- Unlimited calibrations at a fixed cost.
- Beat to beat real-time monitoring for 'off-pump' surgery
- Suitable for intubated and extubated patients
- Additional distributed anaesthetic products

Customer Services: 01243 774837 www.deltexmedical.com

We look forward to seeing you at stand 55 Exchange Hall and demonstrating how we can assist you in the anaesthetic management of your complex patients.

Dendrite

Dendrite is a specialist supplier of clinical databases with >250 hospital installations and >140 national & international databases across 47 countries including the Euromacs LVAD Registry.



Stand 12

In conjunction with the SCTS, Dendrite has developed the UK & Ireland National

Thoracic Surgery Registry, the first national registry funded by the General Medical Council.

The company's sophisticated clinical outcomes database management system creates an environment in which the analysis and reporting of data becomes easy and clinically meaningful. The software allows clinical users with the ability to track time related clinical data for analysis of any medical or surgical procedure, all within a single software environment.

Please visit our Stand for a software demonstration. **Dendrite Clinical Systems Ltd** The Hub, Station Road **HENLEY-ON-THAMES** Oxfordshire RG9 1AY Tel: 01491 411 288 Fax: 01491 411 377 Email: info@e-dendrite.com Website: www.e-dendrite.com Head Office: Dr Peter K H Walton, Managing Director

Depuy Synthes

Stand 44, 45, 48, 49, 50

DePuy Synthes Companies of Johnson & Johnson is the largest, most



innovative and comprehensive orthopaedic and neurological business in the world, built upon the strong legacies of two great companies. We are a total solutions company. DePuy Synthes Companies offer an unparalleled breadth and depth of technology, devices, services and programs in the areas of joint reconstruction, trauma, spine, sports medicine, neurological, cranio-maxillofacial, power tools and biomaterials. Our broad array of inspired, innovative and high guality offerings help advance the health and wellbeing of people around the world.

Craniomaxillofacial (CMF) offers a complete array of neuro, craniomaxillofacial, thoracic and soft tissue implants for skeletal and soft tissue repair and reconstruction.

Dot Medical

Dot Medical is the provider of the new Neochord Mitral Valve repair solution in the United Kingdom. Using Standard Gortex chords, the Neochord solution allows for a minimally invasive



Stand 42A

approach to repair Mitral Valves. In addition to Neochord, Dot Medical has a range of external pacers; single, dual and triple chamber devices with a huge range of temporary pacing wires.

Dot Medical has been supplying NHS hospitals in the UK for 17 years, predominantly in the electrophysiology and cardiac arena. For a demonstration of our products visit us on Stand 42a.

Edwards Lifesciences UK & Ireland Stand 54

Since the first successful heart valve replacement with the Starr-Edwards™ Silastic Ball Valve more than 50 years ago, Edwards Lifesciences has been dedicated to providing innovative solutions for people fighting advanced cardiovascular disease, the world's leading cause of death and disability.



Edwards Lifesciences is the global leader in the science of heart valves and hemodynamic monitoring. Driven by a passion to help patients, the company partners with clinicians to develop innovative technologies in the areas of structural heart disease and critical care monitoring that enable them to save and enhance lives

Edwards, Edwards Lifesciences, the stylized E logo and Starr-Edwards are trademarks of Edwards Lifesciences Corporation.

© 2015 Edwards Lifesciences Corporation. All rights reserved.

Please visit our website at www.edwards.com

Emmat Medical Limited

Stand 10

Emmat Medical is a leading supplier of

EMMAT MEDICAL LTD

premium quality, German

manufactured surgical and endoscopy instruments. With over 16 years' experience we are proud to be the exclusive UK distributors for our manufacturing partners, Tekno and Geister.

Geister is a leading German manufacturer of cardiac, thoracic and vascular instruments. Working closely with opinion leaders in Minimally Invasive Surgery, Geister has developed its latest and most advanced generation of ValveGate[™] PRO MICS instruments. These ultra-lightweight and perfectly balanced long shafted instruments, made completely from surgical stainless steel and with the very latest full injection, straight-flush cleaning concept, offer efficient surgery with optimum results for the most common valve surgeries as well as more challenging coronary artery by-pass procedures.

The Fairgrip[™] Ultra microsurgical instrument range from Geister offers maximum strength and durability, precise control, sensitive tactile feel, and superior balance to deliver precise, sharp and smooth cuts even on the smallest vascular and tissue structures.

Our ThoraGate[™] endoscopy instruments, in combination with ValveGate[™] provide an excellent solution for thorascopic VATS procedures.

We look forward to welcoming you onto our stand at SCTS in Manchester and to providing you with an opportunity to handle and evaluate our instruments for yourself.

European Society of Thoracic Surgeons ESTS Exchange Foyer

1400 members from all Continents. Our mission is to improve quality in all aspects of our specialty: from clinical and surgical management of patients to education, training and credentialing of thoracic surgeons worldwide.



per capita income of the country in which surgeons practice.

The 23rd European Conference on General Thoracic Surgery will be held in Lisbon, Portugal, 31 May – 3 June 2015. The outstanding program includes lectures by international speakers, joint sessions with international scientific societies, breakfast sessions and hosts the 7th Collaborative Postgraduate Symposium with teams from the Americas, Asia and Europe competing for the Masters Cup. A Symposium for Nurses provides a full day of specialised and research based nursing in an international perspective.

The ESTS School of Thoracic Surgery was established in 2007 with the aim of providing educational platforms for thoracic surgeons worldwide. Courses include hands-on, theoretical, medical writing and a methodology course.

The 24th European Conference on General Thoracic Surgery will be held in Istanbul, Turkey, from the 27 May-1 June 2016.

For further information please visit www.ests.org

Ethicon

Stand 44, 45, 48, 49 & 50

Ethicon offers a leading range of innovative products, PART OF THE Johnson-Johnson FAMILY OF COMPANIES platforms and technologies

ETHICON

that are used in a wide variety of minimally invasive and open surgical procedures. Specialties include support for treatment of colorectal and thoracic conditions, women's health conditions, hernias, cancer and obesity. As a pioneer in surgical education, Ethicon is helping bring procedureenabling capabilities to markets and providing the expertise and training surgical clinicians need. More information can be found at www.ethicon.com.

About our Surgical Care business

Our Surgical Care business stands for "Better Surgery for a Better World" and is deeply rooted in innovation with a singular focus- delivering the right solution for the right need. We offer a broad range of sutures, surgical staplers, clip appliers, trocars, synthetic mesh devices and systemwide solutions that advance surgical care worldwide.

ETTAA Exchange Foyer

Effective Treatments for Thoracic Aortic Aneurysms (ETTAA Study) is an observational clinical trial set up to try to find the most effective treatment for a potentially fatal chronic chest condition.

The five-year study, funded by the Health Technology Assessment (HTA) Programme, has been designed to collect information on patients who have been diagnosed with a chronic thoracic aortic aneurysm (CTAA) to determine the best management strategy, timing and cost effectiveness of different interventions for the treatment of CTAA.

The study will follow patients from a number of centres across the UK over a period of time to see how well they do. The type of treatment patients receive will not be altered by taking part in this study.

We aim to analyse all the information collected in order to:

- Understand the growth rate of Chronic Thoracic Aortic Aneurysms and identify which factors influence the growth rate.
- Understand how quality of life changes following surgical procedures.

- Estimate the cost-effectiveness of the different treatment options by measuring changes in survival and quality of life of patients compared to the cost of treatment and post-operative patient care.
- Create a risk score that will help specialists determine which intervention (stent grafting or surgery) is best suited to a given patient and when this treatment should be offered.
- A number of sites across the UK are already recruiting patients, but we are keen to hear from you if your centre is involved with CTAA patients at any stage of their diagnosis or management.

Email: ettaastudy@papworth.nhs.uk Tel: 01480 364980

Eusa Pharma

Stand 29

EUSA Pharma focuses on in-licensing, developing and

EUSAPharma An International Division of Jazz Pharmaceuticals

marketing late-stage oncology, oncology supportive care and critical care products.

EUSA Pharma currently has seven products on the International market: Erwinase® and Kidrolase® for treatment of acute lymphoblastic leukaemia; Caphosol® for the treatment of oral mucositis, a common and debilitating side-effect of radiation therapy and high-dose chemotherapy; Xenazine®, for treatment for movement disorders; Collatamp®, an antibiotic surgical implant; Custodiol®, a tissue preservative solution used in organ transplantation; and Fomepizole®, an antidote for ethylene glycol poisoning.

Fisher and Paykel Healthcare

Stand 9

Fisher and Paykel Healthcare is a leading designer and manufacturer of innovative



healthcare devices which incorporate unique features to improve patient care.

We have 40 years experience in the respiratory care market and now offer a broad range of products for use in respiratory and acute care.

Our latest contribution to real innovation is the introduction of Optiflow[™] Nasal High Flow[™], the most significant advance in respiratory medicine in recent years. The F&P Optiflow system is unmatched in terms of humidity performance and patient tolerance to oxygen therapy. World-leading respiratory technology ensures up to 100% oxygen is delivered at a consistent temperature and humidity level, making it the ideal solution for hypoxemic patients in mild to moderate respiratory distress

Our headquarters and research facilities are based in New Zealand, with manufacturing facilities located there and in Mexico, and sales and marketing operations in 30 countries. In total, our products are sold in more than 120 countries either directly or through distributors or OEMs.

We believe that product development and clinical research are critical to success. A significant proportion of our workforce is engaged in clinical research and product development.

Fisher & Paykel Healthcare Ltd 16 Cordwallis Park Clivemont Road MAIDENHEAD Berkshire SL6 7BU Tel: +44 (0)1628 828136 Fax: +44 (0)1628 626146 Email: customerservice@fphcare.co.uk www.fphcare.co.uk

Fukuda Denshi UK

Stand 9A

Fukuda Denshi UK are proud to provide the latest technology in



patient monitoring, renowned customer service and market leading Metavision Clinical Information Systems. Our innovative Dynascope range of patient monitors offers our most intelligent configurable user interface and powerful features, along with the reassurance of accuracy and reliability along with first class support that is the envy of our industry.

The fully customisable cutting edge Metavision Clinical Information Systems for critical care and anaesthesia provides comprehensive and complete automated and accurate charting and tracking of events, medicines and procedures. Clinical audit and research is enhanced including ICNARC/CCMDS data collection and export.

For further information or a demonstration please contact Fukuda Denshi 01483 728065 or email sales@fukuda.co.uk or visit us on the stand.

Stand 31A

G&N Medical

Stand 38

G+N Medical is a UK based developer and distributor of medical G + N MEDICAL

devices, with a focus on DVT prevention and cardiothoracic products.

We will be exhibiting our ThorAcc[®], a simple non-invasive device to facilitate uniform alignment of the divided sternum in Cardiac Surgery.

G+N Medical Mavdwell Ave **Off Stane Street** Slinfold, HORSHAM West Sussex RH13 0GN +44 (0) 845 263 8908 Tel: +44 (0) 845 263 8907 Fax: Email: medsales@gandn.com Website: www.gandn.com

GB Healthcare

Stand 23

GBUK Healthcare will be presenting the Redax "PALM EVO" Digital Chest Drain.



Redax "PALM EVO" is the very latest digital chest drain system that allows continuous monitoring of patient air leak and intrapleural pressures.

The unit consists of a digital control unit and suction pump placed on top of a disposable collection chamber. The suction pump can be deactivated to convert the system to Standard water seal drainage.

Collected data is displayed on 2 screens: an LCD screen for setting suction level, and a full-colour touch screen showing instantaneous and cumulative (99hours) pressures/flows both with absolute values and graphics.

Data download can be performed whilst the system is working, without removing the control unit, by simple usb data stick insertion.

Redax "PALM EVO" provides objective data of pressure and flow trends, enabling a true understanding of how the lungpleural cavity system is working.

Distinguishing between active air leak and pleural space effect aids the correct choice of suction level - and allows safe and timely chest tube removal.

GBUK Healthcare

Tel:	+44(0) 1757 288587
Email:	info@gbukhealthcare.com
Web:	gbukhealthcare.com

Haemonetics

Haemonetics (NYSE: HAE) is a global healthcare company dedicated to providing innovative blood management THE Blood Management Company solutions for our customers.



Together, our devices and consumables, IT products, and consulting services deliver a suite of business solutions to help our customers improve clinical outcomes and reduce the cost of healthcare for blood collectors, hospitals, and patients around the world. Our technologies address important medical markets: blood and plasma component collection, the surgical suite, and hospital transfusion services. To learn more about Haemonetics visit our web site at www.haemonetics.com

Healthcare 21 Group

Stand 56

Established in 2003, Healthcare 21 Group is one of the largest privately owned healthcare companies and is a leading provider to all healthcare institutions throughout the UK and



Ireland with an expert team and an in-depth knowledge of the healthcare market. Promoting Globally renown brands on behalf of Covidien, KCI, Bard and Aerocrine, Healthcare 21 are able to provide a range of solutions tailored to your clinical focus.

Come to our stand to see the latest technology behind Video laryngoscopy, the latest design to allow improved visual view, minimal learning curve (ideal for emergency situations) and on-screen teaching aid. Combined with a Mallinckrodt subglottic drainage endotracheal tube which has been proven to reduce the incidence of VAP in your Intensive Care Department.

We are also excited to be launching Progel at this meeting, a new product from Bard. This is a pleural air leak sealant which comes in an easy application kit and is clinically proven to reduce post-operative air leaks and minimise postoperative complications and morbidities.

Heart Valve Voice

Heart Valve Voice is a charity run by experts in the heart valve disease field including cardiac surgeons, cardiologists, GPs and patient representatives. Formed in 2013, the charity aims to address the under-diagnosis and under-treatment of people with heart valve disease in the UK by raising awareness and



Exchange Fover

understanding of the disease and delivering up to date evidence-based treatment guidance to ensure patients receive the right treatment at the right time.

Heart valve disease is an age-related illness and represents a significant challenge in the UK. Approximately 1 million elderly are thought to be affected by heart valve disease and over half of patients with untreated symptomatic severe heart valve disease die within two years. With many heart valve disease symptoms being wrongly attributed to natural ageing (tiredness, breathlessness and difficulty exercising), many patients with heart valve disease are left undiagnosed and untreated – with an ageing population, this should be of increasing concern to the UK.

More information on Heart Valve Voice and heart valve disease can be found on our website, heartvalvevoice.co.uk, where you can also sign up to join those pledging their support to fight heart valve disease. For regular updates follow us on Twitter at: @HeartValveVoice.

For further information, please contact the Heart Valve Voice Secretariat:

Tonic Life Communications Tel: +44 (0) 20 7798 9900 Email: HeartValveVoice@toniclc.com @HeartValveVoice

HeartWare

Stand 37

HeartWare[®]

HeartWare is a global medical device company dedicated to delivering

safe, high-performing and transformative therapies that enable patients with heart failure to get back to life. The company's innovative technologies are creating advances in the miniaturization of Ventricular Assist Devices (VADs) leading to less invasive surgical procedures and increasing the patient population who may be suitable for VAD therapy. HeartWare's breakthrough innovations begin with the HVAD[®] Pump, designed to be implanted next to the heart in the pericardial space avoiding the more invasive surgical procedures required with older LVAD technologies. The HVAD Pump is commercially available around the world.

ICNARC National Cardiac Arrest Audit (NCAA) Stand 38A

NCAA is the only national clinical audit of in-hospital cardiac arrests in the UK and Ireland and is a joint initiative between the Resuscitation Council (UK) and the Intensive Care National Audit & Research Centre (ICNARC). Acute hospitals in England, Wales, Northern Ireland, Scotland and Ireland are welcome to join.

Aims

The aims of the audit are to:

- improve patient outcomes;
- decrease incidence of avoidable cardiac arrests;
- decrease incidence of inappropriate resuscitation; and
- promote adoption and compliance with evidence-based practice.

Participation

Currently, a total of 181 hospitals participate across the UK. Coverage of adult acute hospitals in England is currently 80% which continues to increase!

NCAA's importance is highlighted by its inclusion as a national clinical audit in the Department of Health's Quality Accounts 2015/16.

Reporting

The development of NCAA risk models in 2013, means that quarterly NCAA Reports include risk-adjusted comparisons on the following outcomes:

- return of spontaneous circulation (ROSC) greater than 20 minutes; and
- survival to hospital discharge.

These analyses provide fair comparisons against other participating hospitals and help inform local performance management and quality improvement.

To find out more about NCAA or to join, visit www.icnarc. org or contact NCAA (020 7269 9288 / ncaa@icnarc.org).

Karl Storz Endoscopy (UK) Ltd.

Stand 3

KARL STORZ Endoscopy is the world's premier surgical endoscopy company with an established and acknowledged reputation for producing the finest quality surgical endoscopes and accessories.

We shall be displaying a wide range of cardio-thoracic instruments for endoscopic procedures.

- Multifunctional retractor for Thoracic & Heart Surgery
- Endoscopic Saphenous Vein Harvesting system
- Vidoe-Mediastinoscope

Our comprehensive portfolio includes the new CMOS Intubation and Bronchoscopes scopes compatible with our C-MAC Videolaryngoscope system.

- C-MAC Portable Video Laryngoscope
- C-MAC single use blades
- Complete Airway Management System CAMS

KARL STORZ's long tradition of product innovation and development continues, with our focus this year on the next milestone in the advancement of endoscopic surgery: IMAGE 1 SPIES™ 3D a truly High Definition 3D experience. SPIES™ (Storz Professional Image Enhancement System), through CLARA, CHROMA, and SPECTRA, enhances the view of anatomical structures, to improve the definition of tissue planes using innovative imaging technology to enhance the patient and surgical experience.

So please visit the KARL STORZ stand, No.3, the only company that can provide complete airway management system and state-of-the-art endoscopic equipment for thoracic surgery.

Karl Storz Endoscopy (UK) Ltd 415 Perth Avenue SLOUGH Berkshire SL1 4TQ Tel: 01753-503500 Fax: 01753-578124 E-mail: customerservice@karlstorz-uk.com Web: www.karlstorz.com

Lynton Lasers/KLS Martin

Stand 30 & 31

KLS Martin is a recognised partner in the field of laser surgery, with KLS Martin



lasers representing an indispensable part of any advanced operating environment. Our product range comprises powerful diode-pumped Nd:YAG lasers, CO₂ lasers and diode lasers. Extensive experience, dedication and a distinctly inventive mind-set are the drivers behind the innovative KLS Martin systems for laser surgery. "Making operable what was previously inoperable" – this is the motto that guides our development efforts, day after day.

For KLS Martin, this motto is more than a claim – it is a commitment based on our continuous effort to research, develop, manufacture and market innovative solutions. The commitment shows in the result: all parties involved – from sales partners to users to patients – can be sure to get a solution of impeccable quality that satisfies the highest demands.

In the UK, KLS Martin lasers are distributed exclusively by Lynton Lasers Ltd., who are the UK's leading manufacturer and provider of laser solutions and associated equipment to the medical, cosmetic and beauty industries."

Lemonchase

Stand 8A

Lemonchase are the exclusive UK distributors of Designs for Vision loupes.

Designs for Vision are the number one


lemon<mark>chase</mark>

choice for surgeons worldwide (indeed, they are the choice of over 95% or surgeons in the US and UK). Whether you are contemplating your first pair or would like advice on any changes to your current pair, Mark Chase would be delighted to see you at their stand, where they are also demonstrating Designs for Vision's outstandingly bright range of Lithium Ion Battery powered LED lights, with up to 12 hours of continual use – and which allow you to move freely around the operating theatre. Come and see what you're missing!

Lemonchase The Brewery BELLS YEW GREEN Kent TN3 9BD U.K. Tel: 01892 752 305 Fax: 01892 752 192 Email: info@lemonchase.com Website: www.lemonchase.com

LiDCO Limited

LiDCO Limited supplies minimallyinvasive and non-invasive hemodynamic equipment to hospitals worldwide, to monitor



Stand 38A

cardiac output (and related parameters) and ensure that vital organs are adequately oxygenated. LiDCO's products enable the measurement, analysis, audit, training and sharing of real-time and historic hemodynamic data, in both operating theatres and critical care units. Scientific evidence is increasingly linking the optimisation of surgical and ICU patients' hemodynamic status with better outcomes and reduced hospital stays and LiDCO's computer-based technology, developed at St Thomas' Hospital in London, has been shown to significantly reduce morbidity and complications, length of stay and overall costs associated with major surgery.

Our newest product - LiDCOrapidv2 with Unity Software – is a multi parameter hemodynamic monitoring solution for simultaneous fluid and consciousness management of high risk surgery patients throughout the entire surgical pathway. Now for the first time - from before the start of surgery, all the way through to recovery - a patient's hemodynamic status can be optimized, using either a non-invasive finger cuff or an arterial pressure transducer, and taking the preinduction blood pressure and cardiac output as the target for restoration.

Contact: Paul Jackson UK Sales Manager info@lidco.com email:

Maguet

Stand 52A & 53

This year Maguet will present three state of the art technologies at the 2015 SCTS Congress.

MAQUET GETINGE GROUP

Firstly, we will be demonstrating the market leading Endoscopic Vein Harvesting system, HemoPro 2, which is the only system that allows saphenous and radial arterv harvesting. Our preparatory cut and seal technology removes the need of diathermy and puts an end to the resulting thermal damage it causes.

Secondly, we will display the latest technology in IABP's with the CardioSave Hybrid balloon pump, widely recognised by Clinicians as the gold standard in counter-pulsation technology. Additionally, the Maguet range of Intraaortic Balloons will be available to view starting with the large volume Mega balloon, the Sensation and Sensation Plus fibre-optic balloons and last but not least the Linear balloon.

The final piece of technology we will have available will be the **CardioHelp**, the world's smallest portable Heart-Lung support system, designed to treat and to transport Patients needing extended respiratory and/ or circulatory support. The system is idea for use in ICU, Cardiac Cath Labs, Theatres and Emergency rooms.

We have something for all SCTS delegates within the Exhibitors area and we at Maguet look forward to welcoming you all to our Stand.

Medela

Over the past 50 years, Medela has developed from a **medela** small family owned company



Stand 36

Stand 51

in Switzerland to a global producer of innovative Medical Vacuum Technology. Throughout our company history we have questioned conventional solutions in order to manufacture Swiss quality products that are based on sound and thorough research.

In close collaboration with medical experts, Medela continues to set Standards in digital chest drainage therapy. With Thopaz and now Thopaz+, we offer the most complete digital display of key therapeutic indicators (air, fluid and pressure). This is combined with proven advantageous features such as unrestricted mobility, objective and precise data as well as high staff and patient convenience.

Medela Healthcare offers a range of uniquely designed medical vacuum pumps and consumables for various application areas.

www.medela.co.uk

Customer Service Team Tel No. 0161 776 0400

Medistim

intra-operative transit



time flow measurement (TTFM) and ultrasound imaging. We develop, manufacture and bring to market quality assessment systems for cardiac, vascular and transplant surgery. Our newest product, MiraQ[™] Cardiac, is tailored specifically for heart surgery. Our TTFM technology became part of the ESC/EACTS guidelines on myocardial revascularization in 2010 and reissued in 2014. In 2011, our VeriQ[™] TTFM system was recommended by the National Institute for Health and Clinical Excellence (NICE) for routine use within the UK national health system (NHS)".

Stand 55A

Medtronic

Stand 6

Find Opportunity in Change and consider Medtronic's intuitive solutions in Structural



Heart and Aortic Diseases including: tissue, mechanical and transcatheter valves; irrigated RF and cryo surgical ablation devices; aortic stent graft systems and OPCAB, MICS CABG, cannulae and perfusion products.

Please visit us on Stand 6 where the team will be happy to discuss our comprehensive range of products, including our innovative 3f Enable[®] Sutureless Prosthetic Tissue Heart Valve; designed for the less invasive and minimally invasive procedures to take advantage of procedural innovations, and with proven hemodynamics and durability based on the same tubular leaflet structure of the 3f[®] Aortic Bioprosthesis.

We will also be pleased to talk about our new CoreValve transcatheter aortic valve; the Evolut R and our Engager transapical TAVI valve. Finally, why not come and view our new Bio-Medicus next gen adult and paediatric.cannulae.

Medtronic are pleased to provide a free patient-education app for cardiac surgeons and cardiologists, available from iTunes[®]! An intuitive, interactive app; designed to simplify and support the complex judgement calls physicians make every day. The app provides heart valve resources to simplify:

- Patient education
- Treatment consideration
- Collaboration with peers

Why not take a look and download using the following link: www.seizesimplicity.com/

Medtronic Limited Cardiac Surgery Division Building 9 Croxley Green Business Park Hatters Lane WATFORD WD18 8WW Tel +44 (0) 1923 212213 Fax +44 (0) 1923 241004 www.medtronic.co.uk www.innovatingforshd.com

MedXpert –

MedXpert



MedXpert – "the chest wall company"

We are a German manufacturer - family owned and team guided - of innovative medical devices for chest wall indications.

With our StraTos[™] System we offer a solution for the correction of deformities of the chest wall, such as Pectus Excavatum, Pectus Carinatum and Pectus Arcuatum.

Further main indications for the system are costal and sternal fractures, reconstruction of defects following resections of the chest wall, as well as primary and secondary sternal closure.

With our StraTos[™] System we developed worldwide a new way for the stabilisation of the chest wall after traumas. The 3D-Clips allows a stable and flexible fixation of the fractured ribs with an excellent support for immediate patient recovering.

The P.E S Pectus Excavatum System is the newly updated and well known system and technique according the NUSS procedure. The Bar-Lock-System, exclusively by MedXpert, allows a secure but flexible application of the bars.

All MedXpert products are developed as well as produced only in Germany in our own production facilities and distributed worldwide with our reliable partners.

You are welcome to see further detailed information regarding our systems StraTos[™], StraCos[™] and P.E.S on our website www.medxpert.de.

Mitsubishi Pharma Tanabe Europe Stand 8AA

Mitsubishi Tanabe Pharma Europe acts as the European Headquarters of one of Japan's leading pharmaceutical



companies, Mitsubishi Tanabe Pharma Corporation. Based in London, we are dedicated to the clinical development of new medicines for the European markets. Mitsubishi Tanabe Pharma Europe is the marketing authorisation holder for Exembol®(argatroban) and supports commercial operations for other in-house products. For more information go to:

www.mt-pharma-eu.com

P³ MEDICAL LTD

Stand 40

P³ Medical is proud to be supporting ACTA. We are presenting to you our ETView range which is a major advance



in double lumen tube placement. The VivaSight-DL and VivaSight-SL have tiny built-in video technology that enables placement and continuous visualisation of the tube position. We also continue to manufacturer the Robertshaw tube.

P³ Medical continues to distribute the Siemens Acuson Freestyle, the world's first wireless, cable free ultrasound transducers.

Other products included in our endobronchial blocker, Ventrain, range are single- use bougies, temperature monitoring probes, the Clinitrend temeperature trend indicator, the Aepex depth in anaesthesia monitor, soda lime and laryngeal masks.

Please visit our stand to see our innovative range of anaesthetic products!

Further information at www.p3-medical.com

Tel: +44 117 972 8888 Email: sales@p3-medical.com P3 Medical Ltd. 1 Newbridge Close BRISTOL BS4 4AX

Philips Healthcare

Stand 27

Philips Centre Guildford Business Park GUILDFORD Surrey, GU2 8XH Web: www.philips.co.uk/healthcare

Email: Jennifer.Giddins@philips.com Tel: 01483 864715

We are dedicated to creating the future of healthcare and saving lives. The vision of our global organisation is to introduce meaningful innovations that improve the lives of 3 billion people a year by 2025.

We look to the experiences of patients, providers and caregivers across the health continuum. By understanding their needs we unlock insights to create innovative solutions for the most meaningful moments of care, whether in the hospital or the home.

Our Cardiology Ultrasound systems are intelligently designed to offer high performance and simplified

workflow. Feel confident in your clinical decisions with powerful, innovative technologies and premium levels of image quality. Logical and intuitive designs provide bestin-class ergonomics for easy operation and portability. With Philips Cardiology Ultrasound Systems you can expect efficient workflow with simple, easy to use systems, and increased clinical certainty with superior imaging quality and advanced functions.

See what you've never seen before with Live 3D Transesophageal Echo (TEE). You'll gain more information with views of cardiac structure and function as well as realtime displays of the beating heart. Our fully functional TEE probe offers exceptional 2D and Live 3D Echo performance, so you can make more informed decisions.

Come and visit us on stand 27 to find how your organisation can benefit from Philips Ultrasound Solutions for Cardiology.

Pierson Surgical Ltd

Exchange Foyer

Pierson Surgical Ltd specialises in products for Cardiac Surgery including the BioIntegral Surgical range of No-React[®] tissue devices



BioIntegral Surgical No-

React[®] Valves and Patches. No-React[®] is a proprietary detoxification of glutaraldehyde-treated tissue which ensures excellent device longevity through: enhanced biocompatibility, lower rates of infection, no calcification and the promotion of endothelial lining. The No-React[®] Aortic Valved BioConduit is the world's only all-biological valved conduit, comprising a porcine valve and bovine conduit. No-React[®] Porcine Pericardial Patches are available in a wide range of sizes. All BioIntegral Surgical products are available on the NHS Supply Chain Catalogue.

- Delacroix-Chevalier Surgical Instruments made in France to the highest standards of design and craftsmanship. Precision Micro instruments, Minimally Invasive instruments for Cardiac Valve Surgery and Video Assisted and Thoracoscopic Surgery.
- Péters Surgical Sutures a specialist range for Cardiac surgery, including Cardionyl [®] for Mitral Valve Repair and Corolene [®] which has very low memory, ideal for Coronary grafts.
- HaemoCer[™] Plus Powder Haemostat a highly effective, safe, advanced polysaccharide powder that rapidly accelerates natural clotting and forms a thick gel matrix over the site of the bleeding. 100% plant based, it is completely reabsorbed by the body within 48 hours.

Stand 47

Ideal for all Cardiothoracic surgery including sternal haemostasis.

 Kerecis Omega3 Wound – an innovative and very effective dermal matrix for chronic wound healing made from decellularised fish skin

Tel01225 766632Emailsales@piersonsurgical.comWebsitewww.piersonsurgical.comFax07092 315510

PneumRx, Inc

Stand 5

PneumRx, Inc. is a California based medical device start-up focused on developing minimally-invasive solutions for unmet medical needs

PneumRx

in pulmonary medicine. Our flagship product, the RePneu® Endobronchial Coil, addresses the key challenges in emphysema management. The Coil is designed to reduce lung volume and restore elastic recoil to improve lung function, exercise capacity, and quality of life for patients with emphysema. Made from shape-memory Nitinol, the RePneu Coil compresses hyperinflated tissue and tethers small airways to prevent airway collapse without blocking lung tissue or provoking fibrosis.

Most endoscopic treatment methods focus only on reducing lung volume by blocking or destroying parts of the emphysematous lung. PneumRx's approach has been to develop a technique to help restore elastic recoil in healthier regions, while simultaneously achieving lung volume reduction of highly diseased areas of the lung.

POSTHORAX

Stand 39A

Posthorax is the provider of the only evidence based stenum support



product with 9 clinical trials in 6 countries, with over 8000 patients. The results of these trials show that our simple to use and highly effective Posthorax sternum support vest improves general outcome, quality of care, pain relief and patient satisfaction. While conversely significantly reducing the occurrence of re-admission, hospital expense, infection rates, length of stay, morbidity and mortality rates.

It would be our pleasure to demonstrate the Posthorax sternum support vest at our booth. (39a)

Please visit our presentation "Median Sternotomy: Management Of High Risk Patients " where a summary of our clinical trials will be presented 12:15 pm 25/03/2015 in Exchange 10

Pulmonx

Pulmonx, based in Neuchâtel, Switzerland and Redwood City, California, is focused on developing and marketing minimally-invasive medical devices and technologies for



the diagnosis and treatment of pulmonary disorders.

Pulmonx takes a unique approach to treating emphysema by providing an assessment tool to plan and optimize EBV treatment. The Chartis Pulmonary Assessment System is composed of a balloon catheter and a simple, easy-to-use console which characterises airflow within lung regions. The goal is to understand the patient's specific lung anatomy in order to plan for optimal treatment.

The company has CE mark for the Zephyr EBV and the Chartis System, and Pulmonx products are sold in Europe, Asia, and in other countries worldwide. The company does not yet market or sell its products in the United States.

Pulmonx International Sàrl Rue de la Treille 4 2000 NEUCHÂTEL Switzerland Tel: +41 32 475 2070 Fax: +41 32 475 2071 E-mail: info@pulmonx.com Web: www.pulmonx.com

Qualitech Healthcare Ltd

Stand 22A

Qualitech Healthcare is a technology-driven company presenting The PneuX™ System - a major development in the prevention of Ventilator-Associated Pneumonia (VAP).



Designed to prevent pulmonary aspiration, the leading cause of VAP, whilst minimising damage to the airway. The system facilitates sub-glottic irrigation and drainage, and works in conjunction with the PneuX[™] Tracheal Seal Monitor (TSM) which maintains a constant cuff pressure preventing aspiration. The TSM is designed exclusively for use with the PneuX[™] ETT and the PneuX[™] TT. With proven clinical benefits in elective cardiac patients, The PneuX[™] System offers improved patient outcomes together with cost effectiveness.

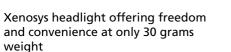
For further information or to arrange a presentation, please contact n.dill@qualitechhealthcare.co.uk or info@qualitechhealthcare.co.uk

R&D Surgical

Stand 35

IRGICAL

R&D Surgical serve the cardiothoracic community with innovative products which include



- A full range of Xenosys custom surgical loupes.
- Xenosys wireless portable HD camera system
- Flowmeter for the intraoperative measurement of coronary flow
- Technologically advanced Mitral ring that is adjustable non-invasively after implantation
- Cosgrove retractor. The original made in USA not a cheap copy
- Svensson suture organiser
- Vectec thoracic trocar designed for safety

In addition to a range of consumables that provide cost savings without compromise on quality.

Email: sales@randdsurgical.com Tel: +44 (0)7975 696541 Web: www.randdsurgical.com

Roche Diagnostics UK

Stand 4

Headquartered in Basel, Switzerland, Roche is a leader in researchfocused healthcare with combined strengths in pharmaceuticals and diagnostics. Roche is the world's largest biotech company, with



truly differentiated medicines in oncology, immunology, infectious diseases, ophthalmology and neuroscience. Roche is also the world leader in in vitro diagnostics and tissuebased cancer diagnostics, and a frontrunner in diabetes management. Roche's personalised healthcare strategy aims at providing medicines and diagnostics that enable tangible improvements in the health, guality of life and

survival of patients. Founded in 1896, Roche has been making important contributions to global health for more than a century. Twenty-four medicines developed by Roche are included in the World Health Organization Model Lists of Essential Medicines, among them life-saving antibiotics, antimalarials and chemotherapy.

In 2013 the Roche Group employed over 85,000 people worldwide, invested 8.7 billion Swiss francs in R&D and posted sales of 46.8 billion Swiss francs. Genentech, in the United States, is a wholly owned member of the Roche Group. Roche is the majority shareholder in Chugai Pharmaceutical, Japan, For more information, please visit www.roche.com

Siemens Healthcare

Stand 24 & 25

Siemens Healthcare is one of the world's largest suppliers to the



healthcare industry and a trendsetter in medical imaging, laboratory diagnostics, medical information technology and hearing aids. Siemens offers its customers products and solutions for the entire range of patient care from a single source – from prevention and early detection to diagnosis, and on to treatment and aftercare. By optimising clinical workflows for the most common diseases, Siemens also makes healthcare faster, better and more cost-effective. For further information please visit: www.siemens.co.uk/healthcare.

Smith & Nephew

Stand 7B

Although infrequent, sternal wound complications

smith&nephew

following median sternotomy remain a challenge with life threatening consequences for the patient and high costs for the health care providers.

Superficial wound infections range from 3.4 to 5.6%. Deep sternal wound infection range from 1 to 5 %. Morbidity and mortality associated with sternal wound complications range from 10% to 40%.

Jenks et al (2014) concluded that the median cost of a Surgical Site Infection following Cardiac surgery is over £22,000.

The period of post-operative treatment before surgical wounds are completely closed remains a key window during which to apply new technologies which can minimise complications or reduce expensive short-term readmissions. One such technology is the use of Negative Pressure Wound

Therapy (NPWT) to manage and accelerate the closed incision.

PICO[™] is a revolutionary single use, canister-free Negative Pressure Wound Therapy System.

On a closed incision, the PICO system can help to hold the edges of the incision together, and may help to reduce the risk of infection and other complications, including seroma formations.

We look forward to seeing you. ™ Trademark of Smith & Nephew © Smith & Nephew December 2014

Sorin

Stand 22

Sorin Group (www.sorin. com) is a global, medical device company and a leader in the treatment



of cardiovascular diseases. The Company develops, manufactures, and markets medical technologies for cardiac surgery and for the treatment of cardiac rhythm disorders. With 3, 500 employees worldwide, Sorin Group focuses on two major therapeutic areas: Cardiac Surgery (cardiopulmonary products for open heart surgery, heart valve replacement prostheses and repair devices) and Cardiac Rhythm Management (pacemakers, defibrillators and non invasive monitoring to diagnose arrhythmias and deliver anti-arrhythmia therapies as well as cardiac resynchronization devices for heart failure treatment) Every year, over one million patients are treated with Sorin Group devices in more than 100 countries.

Sorin Group UK Ltd 1370 Montpellier Court, Gloucester Business Park, GLOUCESTER GL3 4AH Tel: 01452 638500 Fax: 01452 638530 WWW.Sorin.com

St Jude Medical



St Jude Medical is a global medical technology leader focused on six key treatment areas including heart failure,



arrhythmias, vascular disease, structural heart, chronic pain and neurological diseases. Within vascular disease, our breakthrough solutions guide healthcare providers in their treatment decisions helping improve patient outcomes and providing cost saving opportunities. We are uniquely positioned to achieve our goals by providing innovative solutions that reduce the economic burden of costly diseases on the health care system.

At St. Jude Medical our line of Cardiac Surgery products brings together over 30 years of innovation and experience to offer cardiac surgeons more choice through a comprehensive line of innovative solutions. This product line includes mechanical heart valves, tissue heart valves and valve repair rings that continues to demonstrate St. Jude Medical's commitment to cardiac surgery. With continued innovation in valve development with our Regent[™] and Epic[™] families of mechanical and porcine valves as well as Trifecta[™], the next-generation in pericardial tissue heart valves.

Terumo

Terumo Corporation is among global leaders in the medical device industry and is dedicated to developing



Stand 11

innovative technologies for the treatment of cardiovascular disease. Annually, the company invests significant resources in the research and development of new products. As a result, Terumo's range of products for cardiac surgery is one of the most comprehensive in the industry. Customers all over the world testify to the excellent quality and reliability of well-known Terumo brands. Included in the product portfolio is the VirtuoSaph Plus ™ Endoscopic Vessel Harvesting (EVH) System, which provides an endoscopic approach to saphenous vein harvesting. The VirtuoSaph Plus™ system is designed for patient safety and superior vessel quality. One small leg incision minimises scarring, morbidity and infection associated with traditional longitudinal incisions.

Terumo is proud to sponsor the Society of Cardiothoracic Surgery of Great Britain and Ireland meeting 2014. Please visit the Terumo Stand, where the VirtuoSaph Plus™ system will be available for demonstration and for more information. We look forward to meeting you.

TERUMO UK LTD Otium House Freemantle Road BAGSHOT Surrey GU19 5LL Tel: +44 1276 480440 Web: www.terumo-europe.com/cardiovascular

Vascutek

Stand 32

Thoraflex[™] Hybrid - the World's First "Frozen Elephant Trunk" device with Aortic Arch Plexus.



Thoraflex[™] Hybrid combines the benefits of the "Frozen

Elephant" procedure with the Gelweave™ Siena Plexus graft to substantially increase solutions available in the treatment of complex diverse aortic arch disease.

Thoraflex[™] Hybrid is indicated for repair of aneurysm and/ or dissection in the ascending thoracic aorta, aortic arch and descending thoracic aorta. It consists of a proximal gelatin sealed woven polyester multi-branch aortic arch Gelweave[™] Siena Plexus graft pre-sewn to a distal stent graft.

The latter, of a multiple independent ring stent design, allows excellent anatomical conformability. The device is provided compacted within a short and malleable delivery system designed to enable fast and accurate deployment.

The multi-branch aortic arch Gelweave™ Plexus Siena graft, designed for fast arch vessel reconstruction and arterial cannulation, has been demonstrated to reduce ischaemia times, time to re-warming and overall operating times.

The "Siena™" collar simplifies the distal aorta aortic anastomosis. Additional radiopaque markers aid in vivo visualisation.

Differential graft to stent diameters cater for variable proximal and distal aortic anatomies; an important consideration for such procedures.

Please visit Vascutek at Stand 32, where BioValsalva[™], aspire[™], elan[™], OnX and RVOT valve/conduits as well as our full range of Gelweave[™] cardiothoracic grafts will be on display.

Vygon (UK) Ltd

Stand 21

We are a leading supplier of medical and surgical devices with a reputation for delivering high quality products and excellence in customer service, helping



healthcare professionals offer best practice solutions to their patients.

Our Products

Our product ranges extend across many therapeutic specialties, including vascular access, regional anaesthesia, IV management, neonatology and enteral feeding.

Our Services

In addition to a wide product offering, we are also fully committed to education and training, providing complementary training and technical support to customers to promote best practice in-line with current clinical guidelines.

Our Customers

We supply our products and services to healthcare professionals in the NHS and private sector throughout the UK - from PCTs and NHS Trusts to District and Community Hospitals, as well as GP Practices and Walk-In Centres.

Vygon (UK) Ltd The Pierre Simonet Building V Park, Gateway North, Latham Road Swindon SN25 4DL Tel: 01793 748800 Email: vygon@vygon.co.uk Web: www.vygon.co.uk

York Medical Technologies Ltd

Stand 20

"Established in 2004, York Medical Technologies (YMT) has become a leading independent supplier in healthcare products and has consistently delivered the highest quality, service and value to its customers, mainly that of NHS and Private Hospitals. Focusing on all things surgical and



covering a wide range of specialities YMT are the exclusive suppliers of a range of products and solutions. YMT are exclusive distributor of Stille Surgical Instruments, Medicon Surgical Products, Thompson Table Mounted Retractors, Omniguide CO2 Laser, Qualiteam Post Operative Support, Dogsan Sutures and many more. All our products carry a warranty against defective materials and workmanship ranging from one to 30 years. We are responsive to your needs and use our experience to enable better health care. Our aim is total satisfaction, achieved through listening to your needs and continually improving our products & services."

York Medical Technologies Ltd. Unit 12, Brookfiled Business Park Clay Lane, York Road SHIPTONTHORPE York, YO43 3PU Tel: 01430 803113 Fax: 01430 803234 W: www.ymt.co.uk E: sales@ymt.co.uk

Wisepress Medical Bookshop

Upper Exchange Foyer

Wisepress are Europe's principal conference bookseller. We exhibit the leading books,



sample journals and digital content relevant to this meeting. Books may be purchased at the booth, and we offer a postal service. Visit our online bookshop for special offers and follow us on Twitter for the latest news @WisepressBooks.

Wisepress Medical Bookshop 25 High Path MERTON ABBEY London SW19 2JL UK Phone: +44 20 8715 1812 Fax: +44 20 8715 1722 bookshop@wisepress.com www.wisepress.com

General Information

The 2015 SCTS/ACTA Annual Meeting & Cardiothoracic Forum is at Manchester Central from Wednesday 25th March to Friday 27th March 2015.

CONTINUING PROFESSIONAL DEVELOPMENT

SCTS delegates will be awarded **12 credits** of CPD for attendance at the whole meeting and **6 credits** of CPD for attendance of the SCTS University. ACTA delegates will be awarded **5 CPD credits per day** for attendance at the ACTA Academy and the whole meeting. Please note that certificates of attendance will be available online after the conference following completion of an electronic feedback form.

ANNUAL DINNER

The SCTS/ACTA Annual Dinner, sponsored by Ethicon, will take place on Thursday



26th March 2015 at The Monastery commencing 19:30hrs. The dinner includes drinks on arrival and a three-course meal including wine and entertainment. Dress code will be lounge suits and party dresses. Coaches will be leaving at 19:00 from outside the Manchester Central Venue. Tickets are £60 a head and, if available, can be purchased from the registration desk. All tickets must be collected at the annual dinner desk in the Upper Exchange Foyer.

BUSINESS MEETINGS

The ACTA & SCTS Annual Business Meetings will be held separately on Friday 27th March 2015 between 08:00hrs and 09:00hrs.

Please note that the Business Meetings are open to Society members only.

SCTS BOARD OF REPRESENTATIVES

The SCTS Board of Representatives meeting will be held on Friday 27th March 2015 between 16:30hrs and 18:30hrs. This meeting will take place in Charter 2.

HEART RESEARCH UK LECTURE

Frederick Mohr will deliver his lecture on Thursday 26th March 2015 at 08:30hrs.

TUDOR EDWARDS LECTURE

John Pepper will deliver his lecture on Friday 27th March 2015 at 11:45hrs.



REFRESHMENTS AND LUNCH

Complementary tea and coffee will be provided during the official breaks. A sandwich & soup or packed lunch is included in the registration fee, and will also be served in the exhibition hall on Thursday and Friday of the conference.

REGISTRATION

Tuesday 24th March Wednesday 25th March Thursday 26th March Friday 27th March 17:00 – 18:00hrs 08:00 – 18:00hrs 08:00 – 18:00hrs 09:00 – 14:00hrs

POSTERS

All posters should be mounted in their indicated space before 08:30hrs on Thursday 26th March and should be removed between 12:00hrs and 14:00hrs on Friday 27th March. Any posters not collected by 14:00hrs will be removed and disposed of by the organisers.

SPEAKERS ROOM

All presenters are requested to review their audio-visual material in the Speakers room at the following times:

Morning presentations: by 15:00hrs on the day before presentation

Afternoon presentations:

by 09:30hrs on the day of presentation

TRADE EXHIBITION

The Annual Trade Exhibition will be held in conjunction with the Meeting and will be open from 17:00hrs on Wednesday 25th March and from 09:00hrs, on Thursday 26th March and 09:00hrs on Friday 27th March 2015. The Exhibition Hall will close at 14:30hrs on Friday 27th March 2015.

WELCOME RECEPTION

There will be a Welcome Reception in the Trade Exhibition, Exchange Hall, Manchester Central on the evening of Wednesday 25th March 2015 from 17:00hrs. The Welcome Reception is included in the registration fee.

Committee Meetings

Abstract Reviewers 2015 Meeting

Adult Cardiac Clin	wers 2015 Meeting
	Mr Peter Braidley (lead) / Mr Clinton Lloyd (lead) Vassilios Avlonitis Mr Neil Cartwright Mr Mark Field Mr Andrew Goodwin Mr Ian Mitchell Joseph Zacharias
Congenital	Mr Tim Jones (lead) Mr Olivier Ghez Mr Asif Hasan
ΑСΤΑ	Donna Greenhalgh/Niall O'Keeffe (lead) Dr Peter Alson Dr Andrew Klein Dr David Smith Dr Ravi Gill
Adult Cardiac Scie	entific Dr David Chambers (lead) Mr John Dark Mr Neil Howell Mr David Jenkins Mr Gavin Murphy Mr Alex Shipolini
Thoracic	Mr Sion Barnard/Mr Rajesh Shah (lead) Mr Tim Batchelor Mr Richard Milton Miss Carol Tan
Advanced Heart 8 (and Miscellaneou	& Lung Failure Surgery us)
	Mr Steve Clark (lead) Mr Jorge Mascaro Mr Aaron Ranasinghe Ms Catherine Sudarshan Mr Nizar Yonan
Forum	Mrs Christina Bannister (lead) Ms Tara Bartley Mr Calum Buchanan Ms Helen Munday

Committee Meetings

Social Media

Programme Committee 2015 Meeting

Lead Reviewers Mrs Christina Bannister	CT Forum
Mr Peter Braidley	Adult Cardiac Clinical
Dr David Chambers	Adult Cardiac Scientific
Mr Steve Clark	Advanced Heart & Lung Failure Surgery (and Miscellaneous)
Mr Clinton Lloyd	Adult Cardiac Clinical
Mr Sion Barnard/Mr Rajesh Shah	Thoracic
Mr Tim Jones	Congenital

Social Media account details to be included in printed programme and apps

@SCTSUK @SCTS_CTFORUM www.facebook.com/SCTSGBI www.facebook.com/SCTSforum



Prizes and Scholarships

SCTS 2014 Prize Winners

Ronald Edwards Medal A Alassar S Oureshi John Parker Medal Society Thoracic Medal M Will Best CT Forum Presentation K Morley Patrick Magee Medal O Brown **Bob Bonser Prize** M Bashir **BASO** Prize M Will Swann-Morton Prize D Burns Best CT Forum Poster S Sherwood **Best Cardiac Poster** M Bashir **Best Thoracic Poster** L Okiror Best Cardiac Surgical Movie M Acharya Best Thoracic Surgical Movie M Will

The winners will be presented with their medals at the annual dinner

ACTA 2015 Awards

Best scientific oral presentation Best clinical presentation/poster

SCTS 2015 Awards

Ronald Edwards Medalbest scientific oral presentationJohn Parker Medalbest clinical presentationSociety Thoracic Medalbest thoracic presentationSociety CT Forum Medalbest CT Forum presentationPatrick Magee Medalbest student poster presentationBob Bonser Prizebest presentation on aortic surgeryBASO Prizebest presentation involving CancerBest CT Forum Poster PrizeBest Cardiac and Thoracic Poster Prizes

Best Cardiac and Thoracic Surgical Movie Prizes

The winners will be announced by email after the annual meeting.

SCTS 2015 Scholarships

The Marian & Christina Ionescu Travelling Scholarship



'CORE VALUES'

Professional, collaborative and passionate

With Customers, with Supplier Partners and with each other

Partnering for Innovation

With Customers, with Supplier Partners and with each other

Relationships built on Integrity and Dignity

With Customers, with Supplier Partners and with each other

Striving for Better Patient Outcomes through Quality Product and Service Excellence

CARDIO SOLUTIONS

Celebrating 10 years in the UK Cardiovascular Market

SCTS and Ethicon Educational Partnership 2015 Calendar

Date	Title	Target Audience
21 st - 22 nd Jan	Intermediate Viva Course	ST5 with a National Training Number
9 th - 12 th Feb	ST6A+B - Cardiothoracic Subspecialty Course	ST6 with a National Training Number
2 nd - 5 th March	Revision/Viva Course for FRCS (C-Th)	ST7 with a National Training Number
26 th March	SCTS Fellowships x2	See advert for criteria
7 th April	Surgical Care Practitioner Master Class on Thoracic Surgery	Surgical Care Practitioners, CT1 and CT2
12 th May	VATS Theatre Personnal Course	Theatre Personnel in units practicing VATS Surgery
22 nd May	VATS Theatre Personnel Course	Theatre Personnel in units practicing VATS Surgery
20 - 22 nd May	Cardiothoracic Intensive Therapy & Surgical Access	ST3 with a National Training Number
18 th June	Ethicon and SCTS National Thoracic Symposium	Consultant Surgeons
19 th June	Ethicon and SCTS National Cardiac Symposium	Consultant Surgeons
20 - 22 nd June	Core Thoracic Surgery Course	ST4 with a National Training Number
30 th June	Surgical Care Practitioner Master Class on Cardiothoracic Surgery	Surgical Care Practitioners, CT1 and CT2
July (Dates TBC)	Non-Technical Skills for Surgeons (NOTSS) Course	ST5 with a National Training Number
8 th September	Surgical Care Practitioner Master Class on Cardiac Surgery	Surgical Care Practitioners, CT1 and CT2
4 - 6 th November	Professional Development Course	ST8 with a National Training Number
November (Dates TBC)	Introduction to Speciality Training in CTS	ST3 with a National Training Number
December (Dates TBC)	Core Cardiac Surgery Course	ST4 with a National Training Number
December (Dates TBC)	Essential Skills in Cardiothoracic Surgery	ST2 with a National Training Number

For more information please visit the Ethicon educational stand at location 44-45





